


Tools and Resources to Assist English Language Learners



ENGLISH LEARNER TOOL KIT INTRODUCTION

The U.S. Departments of Education (ED) and Justice (DOJ) released joint guidance on January 7, 2015, reminding states, school districts and schools of their obligations under federal law to ensure that English Learners have equal access to a high-quality education and the opportunity to achieve their full academic potential. In this context, the Office of English Language Acquisition (OELA) at the U.S. Department of Education is pleased to provide the *English Learner (EL) Tool Kit, a companion to the Office for Civil Rights* and Department of Justice "Dear Colleague Letter" (DCL). The tool kit is designed to help state and local education agencies (SEAs and LEAs) in meeting their legal obligations to ELs and in providing all ELs with the support needed to attain English language proficiency while meeting college- and career-readiness standards. The *EL Tool Kit* is intended primarily for state, district, school administrators, and teachers, but may also inform other stakeholders concerned with the education of ELs.

The 10 chapters of the *EL Tool Kit*, published in serial form over the last number of months, correspond to the 10 sections of the January 2015 DCL. Each chapter provides (1) explanations of the civil rights and other legal obligations to ELs; (2) checklists SEAs, LEAs, and schools can use as self-monitoring tools; (3) sample tools that may be used or adapted for use in SEAs, LEAs, and schools to aid with compliance; and (4) additional resources that may provide further relevant information and assistance. The tool kit does not encompass all resources about EL services, only a sample. For the reader's convenience, the tools and resources are free and accessible via the Internet.

The chapters of the tool kit are:

- Chapter 1: Tools and Resources for Identifying All English Learner Students
- Chapter 2: Tools and Resources for Providing English Learners with a Language Assistance Program
- Chapter 3: Tools and Resources for Staffing and Supporting an English Learner Program
- Chapter 4: Tools and Resources for Providing English Learners Meaningful Access to Core Curricular and Extracurricular Programs
- Chapter 5: Tools and Resources for Creating an Inclusive Environment for and Avoiding the Unnecessary Segregation of English Learners
- Chapter 6: Tools and Resources for Addressing English Learners with Disabilities
- Chapter 7: Tools and Resources for Serving English Learners Who Opt Out of EL Programs
- Chapter 8: Tools and Resources for Monitoring and Exiting English Learners from EL Programs and Services
- Chapter 9: Tools and Resources for Evaluating the Effectiveness of a District's EL Program
- Chapter 10: Tools and Resources for Ensuring Meaningful Communication with Limited English Proficient Parents

As part of the Department's mission, OELA provides national leadership to help ensure that ELs and immigrant students attain English language proficiency and achieve rigorous academic standards, identify major issues affecting the education of ELs, and support state and local systemic reform efforts to improve EL achievement. This tool kit, used in conjunction with the January 2015 DCL, serves an important role in accomplishing these goals by helping SEAs and LEAs to better understand and meet their obligations to ELs.

OELA led the development of the tool kit, with assistance from the U.S. Department of Education's Office of Elementary and Secondary Education (OESE), the Office for Civil Rights (OCR), the Institute for Education Sciences (IES), the Office of the General Counsel (OGC), and the Office of Special Education and Rehabilitative Services (OSERS), as well as staff from the U.S. Department of Justice (DOJ). The National Clearinghouse for English Language Acquisition (NCELA) also was integral to developing the tool kit.

CHAPTER 1

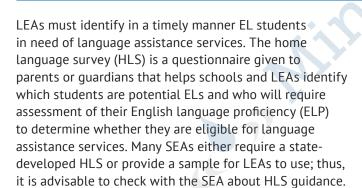
TOOLS AND RESOURCES FOR IDENTIFYING ALL ENGLISH LEARNERS

This is the first chapter of the English Learner Tool Kit, which is intended to help state and local education agencies (SEAs and LEAs) in meeting their obligations to English Learners (ELs). This tool kit should be read in conjunction with the U.S. Department of Education Office for Civil Rights and the U.S. Department of Justice's joint guidance, "English Learner Students and Limited English Proficient Parents," which outlines SEAs' and LEAs' legal obligations to EL students under civil rights laws and other federal requirements.

IDENTIFYING POTENTIAL ENGLISH LEARNERS

KEY POINTS

- LEAs must identify in a timely manner EL students in need of language assistance services.
- The home language survey (HLS) is the most common tool used to identify potential ELs.
- An HLS must be administered effectively to ensure accurate results.



Research has shown that there is a great deal of variation in HLS instruments across the United States (Bailey & Kelly, 2010). However, an HLS typically includes questions about what language(s) the student first learned, understands, uses, and hears, and in what contexts. Additional questions about a student's language exposure and background (e.g., languages used in the home) help ensure that ELs are not missed, and guard against inaccurate reporting of the student's English abilities. Information from the HLS informs placement into a language assistance program (e.g., a bilingual and/or English as a Second Language [ESL] program).



To obtain accurate information, schools should reassure parents that the HLS is used solely to offer appropriate educational services, not for determining legal status or for immigration purposes. Parents and guardians should also be informed that, even if their child is identified as an EL, they may decline the EL program or particular EL services in the program.

The following checklist is intended to assist with developing HLS instruments and procedures. The checklist provides suggestions only, and schools and LEAs should check their SEA's policies to ensure compliance with state requirements.

Content of the Home Language Survey

- Is the purpose and use of the HLS clearly communicated to both families and those who administer the survey?
- ★ Does the HLS elicit information about the student's current English abilities?
- Are the questions clear and understandable to those who administer the HLS?

Translation of the Home Language Survey

- Is the HLS translated into the home languages of students, and parents and guardians, in the school and LEA?
- ★ Are qualified oral interpreters available when needed to help families complete the HLS?

Procedures for Administering, Interpreting, and Managing Results of the Home Language Survey

- Has a welcoming environment been established where the HLS is disseminated, made available, or administered?
- Are there standard and uniform procedures for administering and interpreting the HLS results?
- ★ Do the procedures describe whose responsibility it is to administer the HLS, how it is to be done, and in what forms it should be administered (i.e., orally, written, in English, or in a home language translation)?
- ★ Are there procedures to document and describe how to train the staff who will administer the HLS and how often refresher training will occur?

- ★ Do procedures provide specific guidelines for interpreting HLS responses that include but are not limited to the following considerations: (a) Which responses indicate that a student will take an ELP placement test?; (b) How should responses be interpreted as a whole?; and (c) What are the next steps if responses are unclear or contradictory?
- ★ Do procedures include methods to record HLS results in the student's permanent records and to record the translation and interpretation needs of the EL's parents in the student information system?
- ★ What is the continuous review process? Is there a process to gather feedback from parents and school personnel? Is there a process to revise the HLS, including piloting a new version as appropriate?

DETERMINING WHICH STUDENTS ARE ENGLISH LEARNERS

KEY POINTS

- All potential ELs must be assessed with a valid and reliable assessment to determine if they are in fact ELs.
- Parents and guardians must be informed in a timely manner of their child's ELP level and EL program options.
- LEAs are required to communicate information regarding a child's ELP level and EL program options in a language the parent understands.



Once students are identified as potential ELs, they must be assessed with a valid and reliable assessment to determine if they are indeed ELs. LEAs and SEAs commonly refer to these assessments as "placement/ screener tests." Placement/screener tests are typically selected at the SEA level. Such ELP tests must assess the proficiency of students in all four language domains (i.e., speaking, listening, reading, and writing). Some SEAs and LEAs also use ELP assessments that evaluate speaking, listening, pre-reading, and pre-writing for entering kindergarten students with a primary or home language other than English.

Placement tests require that those administering and scoring them receive some level of training. LEA guidelines should describe who will administer and score assessments, and what training is required to ensure valid and reliable results. After the student completes the assessment, parents or guardians must receive in a timely manner information about the student's ELP level and program options, and an opportunity to opt out of the EL program or particular EL services in the program. Translating this information into the family's home language is critical, and if a written translation is not provided, an oral interpretation should be made available whenever needed.

IDENTIFYING ALL ENGLISH LEARNERS

TOOLS

The U.S. Department of Education does not mandate or prescribe particular curricula, lesson plans, assessments, or other instruments in this tool kit. Rather, this tool kit contains examples, adaptations of, and links to resources created and maintained by other public and private organizations. This information is provided for the reader's convenience and is included here as an example of the many resources that educators, parents, advocates, administrators, and other concerned parties may find helpful and use at their discretion. The U.S. Department of Education does not control or guarantee the accuracy, relevance, timeliness, or completeness of this outside information. Further, the inclusion of links to resources does not reflect their importance, nor is such inclusion intended to endorse any views expressed or materials provided.

HOME LANGUAGE SURVEYS

The following information about home language surveys is provided for the reader's convenience and is included here to offer examples. LEAs are reminded to check with their SEAs to see if a particular HLS is prescribed, and, if so, what the current version is.

The following three HLS questions have been approved by the U.S. Department of Education Office for Civil Rights (OCR) and the U.S. Department of Justice (DOJ) in their compliance work under *Title VI* of the *1964 Civil Rights Act* and the *Equal Educational Opportunities Act of 1974*. Asking these three questions, and then testing a student whose parent or guardian responded to one or more of these three questions with a language other than English, is considered minimally compliant under the law.

OCR- and DOJ-approved home language survey questions:

- 1) What is the primary language used in the home, regardless of the language spoken by the student?
- 2) What is the language most often spoken by the student?
- 3) What is the language that the student first acquired?



SAMPLE #1

Home Language Survey

To make sure that all students receive the education services they need, the law requires us to ask questions about students' language backgrounds. The answers to Section A below will tell us if a student's proficiency in English should be evaluated and help us to ensure that important opportunities to receive programs and services are offered to students who need them. The answers to Section B below will help us communicate with you regarding the student and all school matters in the language you prefer.

Student's Name:				Date of Birth:					
SE	ECTION A: Please	ans	swer the questions b	elov	V.				
1.	What are the primary	lang	uages used in the hom	e re	gardless of the languag	je sp	oken by the student?	(Sele	ct up to three.)
	English Arabic Burmese Cambodian Cantonese		Cape Verdean Creole French Greek Hmong		Haitian-Creole Italian Korean Mandarin Portuguese		Russian Somali Spanish Toishanese Vietnamese		Other (Please specify)
2.	What is the language	mos	t often spoken by the s	tude	ent? (Select only one.)				
	English Arabic Burmese Cambodian Cantonese		Cape Verdean Creole French Greek Hmong		Haitian-Creole Italian Korean Mandarin Portuguese		Russian Somali Spanish Toishanese Vietnamese		Other (Please specify)
3.	What is the language	that	the student first acqui	red?	(Select only one.)				
	English Arabic Burmese Cambodian Cantonese		Cape Verdean Creole French Greek Hmong		Haitian-Creole Italian Korean Mandarin Portuguese		Russian Somali Spanish Toishanese Vietnamese		Other (Please specify)
Par	ent/Guardian Signati	ure:	16				Date:		
SE	CTION B: Please a	nsw	er the questions belo	ow.					
1.	In which language do y	ou pr	refer to receive written s	choc	ol communications? (Sele	ct or	nly one.)		
	English Arabic Burmese Cambodian Cantonese		Cape Verdean Creole French Greek Hmong		Haitian-Creole Italian Korean Mandarin Portuguese		Russian Somali Spanish Toishanese Vietnamese		Other (Please specify)
2.	In which language do you prefer to receive oral school communications? (Select only one.)								
	English Arabic Burmese Cambodian Cantonese		Cape Verdean Creole French Greek Hmong		Haitian-Creole Italian Korean Mandarin Portuguese		Russian Somali Spanish Toishanese Vietnamese		Other (Please specify)

SAMPLE#2

Primary/Home Language Survey for All New Kindergarten and Incoming Students

Instructions for schools in completing the survey:

- 1. Interview the parents or guardians of ALL new kindergarten and incoming students in grades k–12 and record all information requested.
- 2. Provide interpretation services whenever necessary.
- 3. Check to see that all questions on the form are answered.

Student Information (The parents or guardians sho	ould complete this section.)	
First Name:	977	Date of Birth: (Month/Day/Year)
Questions for Parents or Guardians	F	desponse
What language(s) is (are) spoken in your home?		
Which language did your child learn first?		
Which language does your child use most frequently at home?		
Which language do you most frequently speak to your child?		
In what language would you prefer to get information from the school?		
rent or Guardian's Signature:		Date:

SAMPLE#3

Complete this home language survey at the student's initial enrollment in school. This form must be signed and dated by the parent or guardian. It must be kept in the student's file. This form will be used only for determining whether the student needs English Learner services and will not be used for immigration matters or reported to immigration authorities.

School:	Student ID #:
Student's Last Name:	
Student's First Name:	
ENGLISH	
1. Is a language other than English spoken in your home? ☐ No ☐ Yes	(specify language)
2. Does your child communicate in a language other than English? ☐ No ☐ Yes	(specify language)
3. Which language did your child learn first?(specify language	nguage)
4. In which language do you prefer to receive information from the school?	(specify language)
5. What is your relationship to the child? ☐ Father ☐ Mother ☐ Guardian ☐ Other (speci	fy)
ESPAÑOL (SPANISH)	
1. ¿Se habla otro idioma que no sea el inglés en su casa? ☐ No ☐ Sí	(especifique idioma)
2. ¿Habla el estudiante un idioma que no sea el inglés? ☐ No ☐ Sí	(especifique idioma)
3. ¿Cuál fué el primer idioma que aprendió su hijo/a?(e	especifique idioma)
4. ¿En que idioma prefiere recibir comunicaciones de la escuela?	(especifique idioma)
5. ¿Cuál es su relación con el estudiante? ☐ Padre ☐ Madre ☐ Guardián ☐ Otro (espe	ecifique)
FRANÇAIS (FRENCH)	
1. Parle-t-on une autre langue que l'anglais chez vous ? ☐ Non ☐ Oui	(veuillez préciser la langue)
2. Votre enfant parle-t-il une autre langue que l'anglais ? ☐ Non ☐ Oui	(veuillez préciser la langue)
3. Quelle langue votre enfant a-t-il apprise en premier ? (veu	uillez préciser la langue)
4. Dans quelle langue préférez-vous recevoir les communications de l'école ?	(veuillez préciser la langue)
5. Quelle est votre lien de parenté avec l'enfant ? ☐ Père ☐ Mère ☐ Tuteur ☐ Autre (veuil	llez préciser\

Tiếng Việt (VIETNAMESE)	
 Có nói tiếng nào khác tiếng Anh không được nói ở nhà quý vị không? ☐ Không ☐ Có (hãy cho biết tiếng nào) 	
2. Con quý vị có nói tiếng nào khác tiếng Anh không? ☐ Không ☐ Có(hãy cho biết tiếng nào)	
3. Con quý vị đã học tiếng nào đầu tiên? (hãy cho biết tiếng	g nào)
4. Quý vị muốn nhận được thông tin từ trường học bằng tiếng nào?(hãy cho biết tiếng nào)	
5. Quý vị có quan hệ như thế nào đối với con? □ Cha □ Mẹ □ Người giám hộ □ Quan hệ khác (hãy cho biết)	
co ^{tt}	
CHINESE	
1.除了英语之外,您家是否还说其他语言? o 否 o 是(请说明是哪种语言)	
2.除了英语之外,您的孩子是否还说其他语言? o 否 o 是(请说明是哪种语言)	
3. 您的孩子最先学习的是哪种语言?(请说明是哪种语	言)
4. 您希望学校用哪种语言授课?(请说明是哪种语言)	
5. 您与孩子的关系? o 父亲 o 母亲 o 绚 o 其他(请说明)	
AMHARIC	
i. ከእንግሊዝኛ ውጪ የሆነ ቋንቋ በቤትዎ ውስጥ ይነገራል? 🗆 አይ 🗀 አዎ (ቋንቋዕ	ውን ይጥቀሱ)
2. ከእንባሊዝኛ ውጪ በሆነ ቋንቋ ልጅዎ ይናገራል/ትናገራለች? 🗆 አይ 🗆 አዎ (ቋ'	ን ቋውን ይጥቀሱ)
3. ልጅዎ መጀመሪያ የተጣረው ቋንቋ ምንድነው? (ቋንቋውን ይጥቀሱ)	
4. ከትምህርት ቤቱ መረጃን በምን ቋንቋ ማግኘት ይፈልጋሉ? (ቋንቋውን ይጥቀሱ)	
5. ከልጅዎ <i>ጋ</i> ር ያለዎት ዝምድና ምንድነው? 🗆 አባት 🗆 እናት 🗅 ሞባዚት/አሳዳጊ 🗆 ሌላ (ይጥቀሱ)	

ARABIC			
			 ١. هل توجد لغة أخرى منطوقة في منزلك بخلاف اللغة الإنجليزية؟ ٥ لا ٥ نعم (حدد اللغة)
			 ٢. هل يتواصل طفلك مع غيره بلغة أخرى بخلاف اللغة الإنجليزية؟ ٥ لا ٥ نعم (حدد اللغة)
		_ (حدد اللغة)	٣. ما أول لغة تعلمها طفاك؟
	حدد		 ٤. بأي لغة تفضل أن تستقبل المعلومات من المدرسة؟ اللغة)
			 ه. ما العلاقة التي تربطك بالطفل؟ ه والده ٥ والدته ٥ الوصي عليه ٥ صلة أخرى (الرجاء التحديد)
			Cy

Date:

Signature of Parent/Guardian:

PLACEMENT TEST CHECKLISTS

The following checklists provide suggestions and some requirements (as indicated) for assisting with reviewing placement/screener tests used to determine a student's EL status.

State Education Agency Checklist

- ★ Has the SEA clearly communicated to LEAs which placement test is recommended or required?
- ★ Is SEA guidance about EL placement testing readily available to LEAs?

If a placement test (i.e., assessment) is required or recommended by the SEA:

- ★ In what year was the assessment developed? Have items been refreshed since its initial development? What is the refreshment cycle?
- Does the assessment developer follow best practices in placement test development, such as pilot testing, field testing, and ensuring consistency with state ELP standards?
- * Has the assessment developer provided information about the reliability and validity of the assessment?
- Does the assessment developer provide a test administration manual and test administration training for those administering the assessment and scoring results?
- Have templates been developed in languages representative of the EL community for LEAs to use in communicating placement information to EL families?

Local Education Agency Checklist

Have LEA or school staff checked with the SEA to determine whether to adopt a required or recommended placement test?

If a required test is not provided and the LEA selects a placement test:

Does the placement test assess English language proficiency appropriately, including the required testing in all four domains (speaking, listening, reading, and writing)?

- ★ In what year was the assessment developed? Have items been refreshed since its initial development? What is the refreshment cycle?
- ★ Does the assessment developer follow best practices in placement test development, such as pilot testing, field testing, and ensuring consistency with SEA ELP standards?
- ★ Has the assessment developer provided information about the reliability and validity of the assessment?
- Does the assessment developer provide a test administration manual and test administration training for those administering the assessment and interpreting the results?

Administration Procedures

- * Have LEA or school staff created detailed administration procedures to describe (1) whose responsibility it is to administer the assessment, (2) what the training requirements are (based on the test developer's recommendations), and (3) whether refresher training is suggested?
- Have procedures for record keeping been developed, including, for example, how assessment results will be stored and linked to the student's permanent records, and shared with appropriate instructional staff?
- * Are the purpose and use of the placement test clearly communicated to stakeholders?
- Have procedures and translated forms been developed for communicating placement information to EL families?
- Has the LEA established a process by which teachers may recommend a student for further ELP testing if, for example, the student's language needs as observed in class indicate that the student is EL despite the placement tests results to the contrary?

CHAPTER 2


TOOLS AND RESOURCES FOR PROVIDING ENGLISH LEARNERS WITH A LANGUAGE ASSISTANCE PROGRAM

This is the second chapter of the English Learner Tool Kit, which is intended to help state and local education agencies (SEAs and LEAs) meet their obligations to English Learners (ELs). This tool kit should be read in conjunction with the U.S. Department of Education Office for Civil Rights' (OCR) and the U.S. Department of Justice's (DOJ) Dear Colleague Letter on "English Learner Students and Limited English Proficient Parents," published in January 2015, which outlines SEAs' and LEAs' legal obligations to ELs under civil rights laws and other federal requirements.

PROVIDING ENGLISH LEARNERS WITH A LANGUAGE ASSISTANCE PROGRAM

KEY POINTS

- EL services and programs must be educationally sound in theory and effective in practice.
- EL programs must be designed to enable ELs to attain both English proficiency and parity of participation in the standard instructional program within a reasonable length of time.
- LEAs must offer EL services and programs, until ELs are proficient in English and can participate meaningfully in educational programs without EL support.
- Additionally, LEAs must provide appropriate special education services to ELs with disabilities who are found to be eligible for special education and related services.



After ELs have been identified using a valid and reliable English language proficiency (ELP) assessment, LEAs must provide ELs with appropriate language assistance services and programs, commonly known as "EL services and programs." LEAs must also provide special education services to ELs who have been identified as children with disabilities under the Individuals with Disabilities Education Act (IDEA) or as qualified students with disabilities under Section 504 of the Rehabilitation Act of 1973 (Section 504). Meeting the needs of ELs with disabilities will be discussed in depth in Chapter 6 of the EL Tool Kit.

LEAs have the flexibility to choose the EL services and programs that meet civil rights requirements and best meet the needs of their EL population. Appropriate EL services and programs enable ELs to attain both English

proficiency and parity of participation in the standard instructional program within a reasonable amount of time. LEAs must offer appropriate EL services until ELs are proficient in English and can participate meaningfully in educational programs without EL support. This includes continuing to provide EL services to ELs at the highest levels of English proficiency until they have exited from EL services and programs.

To determine which EL services and programs are best suited for a student identified as an EL, LEAs must consider the student's (1) English proficiency level, (2) grade level, and (3) educational background, as well as (4) language background for bilingual programs. Other child-centered factors that LEAs may consider include the student's native language literacy; acculturation into U.S. society; and age he or she entered the United States. LEAs

must ensure that qualified teachers provide EL services and it is important for school personnel to understand and address these factors.

LEAs should apply the same standards that OCR and DOJ apply when evaluating whether their chosen EL services and programs meet civil rights requirements. These standards, established in Castañeda v. Pickard, include a three-pronged test: First, is the program based on an educational theory recognized as sound by some experts in the field or considered a legitimate experimental strategy? Second, are the programs and practices (including resources and personnel) reasonably calculated to implement this theory effectively? Third, does the program succeed in producing results indicating that students' language barriers are being overcome within a reasonable period of time?

Some common EL programs considered educationally sound in theory under the first prong include: (1) English as a Second Language (ESL) or English Language Development (ELD); (2) Structured English Immersion (SEI); (3) Transitional Bilingual Education (TBE) or Early-Exit Bilingual Education; and (4) Dual Language or Two-Way Immersion. The first two programs are usually taught in English, and the latter two are taught both in English and in the EL's primary language.

Additionally, for new arrivals and students with interrupted formal education (SIFE), LEAs may establish newcomer programs. These programs offer specialized services and classes to help these students acclimate to U.S. schools, develop foundational skills in content areas (e.g., basic literacy and math concepts), and prepare them for the program options above. Newcomer programs are short-term, typically lasting no longer than one year.

Finally, there is increased focus on the large number of ELs who, despite many years in US schools, are still not proficient in English. These students are often referred to as Long Term English Learners (LTELs). To ensure that LEAs have selected and implemented EL services and programs that succeed within a reasonable period of time, LEAs should monitor the progress of ELs and adjust EL services and programs to ensure that students are making expected progress.

The following checklist is intended to assist with providing appropriate EL services and programs. The

checklist provides suggested questions only. LEAs should check their SEA's policies and federal guidance to ensure compliance.

- On which educational theory are the EL services and program options based?
- ★ What are the resources needed to effectively implement the chosen program?
- ★ Does the school have qualified staff to implement the chosen program?
- ★ How are placement in a particular EL program and the provision of EL services informed by a student's English proficiency level, grade level, and educational and language backgrounds?
- Are EL services and programs provided to all eligible ELs, regardless of scheduling conflicts, grade, disability, or native language?
- ★ Does the chosen EL program include instruction aligned to the state ELP standards and grade-level content standards?
- ★ Do the EL services and programs provide ELs in all grades with equal opportunities to participate meaningfully and equally in all of the schools' curricular and extracurricular programs?
- ★ Are EL services and programs designed to provide more intensive instruction for ELs who are the least proficient in English?
- Are ELs at the highest levels of ELP continuing to receive EL services until they have exited from EL services and programs?
- Are there additional EL services and programs available for ELs who have not made expected progress despite extended enrollment in the EL program (i.e. LTELs)?
- What criteria is the LEA using to evaluate its program and determine if it is meeting its goals?
 For example:
 - a. Are there processes and criteria in place to monitor ELs in and across programs in both academic content and ELP?
 - b. Is there a process for modifying or replacing the EL program if data shows that students are not making expected progress within a reasonable period of time?
 - c. Is there a process for monitoring ELs after exiting the program?

PROVIDING ENGLISH LEARNERS WITH A LANGUAGE ASSISTANCE PROGRAM

TOOLS

The U.S. Department of Education does not mandate or prescribe particular curricula, lesson plans, assessments, or other instruments in this tool kit. This tool kit contains examples of, adaptations of, and links to resources created and maintained by other public and private organizations. This information is provided for the reader's convenience and is included here to offer examples of the many resources that educators, parents, advocates, administrators, and other interested parties may find helpful and use at their discretion. The U.S. Department of Education does not control or guarantee the accuracy, relevance, timeliness, or completeness of this outside information. Further, the inclusion of links to items does not reflect their importance, nor is it intended to endorse any views expressed, or materials provided.

The following set of tools is intended to help schools, LEAs, and SEAs in providing ELs with appropriate language assistance services and programs, commonly known as "EL services and programs," and sometimes referred to as "language instruction education programs (LIEPs)." The tools give examples of how schools can understand the individual needs of students, identify the needs of subgroups of students, and apply systemic considerations when determining what EL services and programs they should offer.

Tool #1, Guiding Questions to Learn About Your EL Population, can help schools/ LEAs learn important information about their ELs.

Tool #2, Long Term English Learners, provides a checklist for schools and LEAs to address the needs of this particular group of ELs.

Tool #3, Research-Based Considerations, offers broad-based considerations for EL services and programs.

Tool #4, English Learner Program Chart, gives a brief overview of some EL programs.



TOOL #1 GUIDING QUESTIONS TO LEARN ABOUT YOUR EL POPULATION

In order to select or create an appropriate EL program model, it is necessary to understand the local EL population. To help do this, the Education Alliance at Brown University's 2003 publication *Claiming Opportunities: A Handbook for Improving Education for English Language Learners Through Comprehensive School Reform* provides a "Student Population Discussion Tool." This set of ten questions, listed below, can assist schools or LEAs in discussing and learning about their EL populations, and help teachers frame these discussions. Organizations may add to or modify these questions to obtain more information about various sub-populations, including ELs with disabilities.

STUDENT POPULATION DISCUSSION TOOL

- 1. How many or what percentage of students in the school have a home language other than English?
- 2. What languages are spoken in their homes?
- 3. What places of origin are represented?
- 4. Are students from urban or rural backgrounds?
- 5. What community organizations represent various groups?
- 6. What educational backgrounds are represented? (Continuous or interrupted prior schooling, no prior schooling, schooling in home country, rural or urban schooling, preschool, kindergarten?)
- 7. Are some students literate in another language?
- 8. Are ELs the subject of many disciplinary referrals or actions in your school?
- 9. How many or what percentage of students in the school are actually classified as EL?
 - How many students currently receive language services?
 - How are these students distributed across grade levels?
 - What are their levels of English proficiency?
 - What language services do ELs currently receive?
 - In what types of classrooms do they receive literacy and content instruction?
 - What are these ELs' academic strengths and weaknesses? (What is the evidence?)
- 10. How many students (for whom English is a second language) have met exiting criteria and are now classified as "English proficient"?
 - How are these students distributed across grade levels?
 - What services, such as monitoring or transitional support, do exited ELs currently receive?
 - How do they perform in mainstream classes? (What is the evidence?)
 - What are their academic strengths and weaknesses? (What is the evidence?)

TOOL #2 LONG TERM ENGLISH LEARNERS

The following checklist has been reprinted with permission from Californians Together, a statewide group of parents, teachers, educators, and civil rights leaders promoting equal access to quality education for all children. It is taken from *Reparable Harm: Fulfilling the Unkept Promise of Educational Opportunity for California's Long Term English Learners* by Laurie Olsen. Though it references the California English Language Development Test (CELDT) and the California Standards Tests, the checklist can be adapted and used to address the needs of LTELs in other states.

A DISTRICT CHECKLIST STEPS FOR ADDRESSING THE NEEDS OF LONG TERM ENGLISH LEARNERS

District and school leadership should be knowledgeable about the diversity of the EL enrollment (typologies) and understand the implications of that diversity for program design, program implementation and instructional practices. District systems should be created to prevent the development of Long Term English Learners and serving those Long Term English Learners who are enrolled in secondary schools across the district.

A district addressing the needs of Long Term English Learners should have the following in place:

- We have a formal definition for Long Term English Learners.
- * We have designated annual benchmark expectations for English Learners by number of years in United States schools and by progress towards English proficiency.
- * We have conducted our own inquiry (including analysis of data, student interviews, and focus groups, review of cumulative file histories, and classroom observations) to develop a deeper understanding of our own Long Term English Learner population.
- * We have an English Learner Master Plan that includes descriptions of research based program models for different typologies of English Learners, including a designated program and pathway for Long Term English Learners.
- Site and district leadership are knowledgeable about the diversity of the English Learner enrollment in our district, including the different needs of newcomer students, normatively progressing English Learners, and Long Term English Learners.
- ★ Our data system enables us to analyze English Learner achievement data by length of time in United States schools and by English proficiency levels.
- ★ We can analyze data longitudinally to assess issues of program consistency and long-term program impact for our English Learners.
- * We regularly disaggregate English Learner data by length of time in the United States and English proficiency level and review that data to inform and trigger district planning.
- * We identify "Long Term English Learner candidates" in fourth grade and develop a catch up and program consistency plan for those students.
- * At the secondary school level, we have specially designed English Language Development (ELD) to focus on the unique needs of Long Term English Learners, including academic language and writing.

TOOL #2: LONG TERM ENGLISH LEARNERS (CONTINUED)

- * At the secondary school level, Long Term English Learners are in classes with high quality SDAIE [Specially Designed Academic Instruction in English] instruction in clusters within rigorous classes along with English fluent students.
- ★ Our programs at the elementary, middle and high schools support the development of students' native language to threshold levels of rich oral language and literacy—and students have the opportunity to develop their native language through Advanced Placement levels.
- ★ Our elementary school programs are research-based and we use the most powerful models of English Learner language development. The district monitors and ensures these are well-implemented with consistency.
- * We hold meetings, publish materials, and fully expect that all administrators, teachers, English Learner students, and their parents know about and understand the reclassification criteria.
- We report annually to English Learner parents on: their child's status compared to the number of years that research indicates English Learners need to achieve English proficiency and compared to district expectations. These reports include longitudinal test data for their child including the CELDT initial score and date, plus all subsequent CELDT proficiency levels, as well as scores on the California Standards Test in English Language Arts and Math for the three most recent years, and yearly benchmark growth targets for English Learners based on the California Standards Test and CELDT by years of United States schooling.
- ★ The district has adopted and purchased English Language Development materials and our teachers have received professional development in their use.
- ★ Our Long Term English Learners are knowledgeable about the purposes of the CELDT and implications of their CELDT scores. They know what they need to do in order to reach reclassification criteria.
- * We calendar the CELDT with sufficient advance notice so sites can protect the testing window and ensure supportive conditions for testing. Students are tested by their English teachers and the district provides subs and release time to enable teachers to do the testing.
- ★ Professional development and collaborative planning time for teachers of classes with Long Term English Learners is a high priority for the use of professional development funds.
- ★ We assign the most experienced and most prepared teachers to the classrooms and sites with the highest need.
- * We monitor student schedules and class schedules to ensure that English Learners have access to the full curriculum.
- * We provide supplementary materials and relevant literature for academic classes with Long Term English Learners in order to enhance access, engagement, and academic success.
- Our secondary school counselors have received professional development in appropriate placements and monitoring for Long Term English Learners, and work together with district/site English Learner Coordinators in developing each individual English Learner's schedule and in planning the school master schedule to facilitate flexible and accelerated progress.

TOOL #3 RESEARCH-BASED CONSIDERATIONS

The following excerpt, "Conclusions and Recommendations," from the report Succeeding with English Language Learners: Lessons Learned from the Great City Schools, has been reprinted with permission from the Council of the Great City Schools. The document is an open-source document made available to Users by the Attribution-NoDerivs CC BY-ND license http://creativecommons.org/licenses/by-nd/4.0/. This license allows redistribution, commercial and non-commercial, as long as it is passed along unchanged and in whole, with credit to the Council of the Great City Schools. As such, the excerpt below is unchanged. It uses the term "English Language Learner (ELL)" to refer to students otherwise referred to as "ELs" in the EL Tool Kit.

CONCLUSIONS AND RECOMMENDATIONS

Despite the diversity of the districts profiled in this study, a fairly consistent picture emerged of the preconditions and practices that existed in improving districts. These strategies for improving ELL achievement closely mirrored those identified in *Foundations for Success* as having contributed to districts' efforts to improve teaching and learning for all students. However, such across-the-board district reform efforts do not automatically or inevitably lead to high quality ELL programming. Districts that saw improvement of their ELL instructional program—and of ELL student achievement—demonstrated the capacity and political will to explicitly address the academic needs of English Language Learners.

While no school or school district has found a way to meet every student's needs and to close the gap between ELLs and native English speakers, clearly some districts are setting higher standards for all of their students and making progress toward these goals. Based on what we have learned from their experiences and approaches to reform, several broadbased recommendations can be made to help district leaders think about ELL program reform efforts in their own cities. These recommendations fall into two broad categories: context and strategy.

CONTEXTUAL RECOMMENDATIONS

It was clear from the results of this study that improving the academic achievement of English language learners involved more than instructional strategy and traditional bilingual education models. It also meant creating an environment conducive to implementing and sustaining districtwide reform efforts. To create these preconditions for progress, the Council would propose that districts—

- ★ Develop a clear instructional vision and high expectations for ELLs. This means being clear about academic goals for these students, communicating these goals emphatically to stakeholders in the district, and ensuring that ELLs are held to the same high standards as other students throughout the district.
- * Approach external pressure to improve services for ELLs and other students as an asset rather than a liability. Rather than addressing state or court directives defensively or adopting measures aimed solely at ensuring legal compliance, external requirements should be approached as mandates for long-term, systemic reform efforts to raise student achievement.
- ★ Incorporate accountability for ELLs organizationally into the broader instructional operation of the school district. This entails being clear at the leadership level that everyone is accountable for the academic attainment of these students—not simply ELL teachers and ELL department staff. This not only spurs collaboration, but it provides greater assurance that these students have broader and fuller access to the general education curriculum and resources.

TOOL #3: RESEARCH-BASED CONSIDERATIONS (CONTINUED)

- ★ Empower strong ELL program administrators to oversee progress. Prioritizing ELL reform also means appointing and empowering someone in the district to serve as a "point person" on ELL issues. In improving districts, the office of ELLs and its director were included in the highest levels of decision making and given the authority to oversee implementation of the district's strategy for ELL reform.
- ★ Pursue community support for initiatives designed to accelerate achievement among English language learners. Having the community behind the district's efforts to improve academic performance helps create the political conditions under which reforms can be sustained.

STRATEGIC AND INSTRUCTIONAL RECOMMENDATIONS

The contextual recommendations allow for reforms to be articulated and sustained, but the district must couple them with a convincing instructional strategy that is capable of teaching ELLs to the highest standards. The Council of the Great City Schools would propose that districts—

- * Review general education and ELL programs to ensure that there is an explicit focus on building academic literacy and cultivating English language development. Focusing on academic literacy among ELLs—and all students—and providing them with specific language acquisition strategies are critical steps for ensuring the long-term academic success of students.
- ★ Ensure that all teachers of ELLs have access to high-quality professional development that provides differentiated instructional strategies, promotes the effective use of student assessment data, and develops skills for supporting second-language acquisition across the curriculum. This professional development should be made jointly available to ELL and general education teachers and evaluated for how well it is implemented and its effects on student achievement.
- * Assess district standards for hiring, placing, and retaining teachers, paraprofessionals, and staff members who work directly with ELLs to ensure that these students have access to highly qualified personnel. While these decisions are sometimes shaped by state policy, in other cases they are the result of locally determined policies and collective bargaining agreements that districts should be mindful of as they craft their ELL programs.
- ★ Conduct a comprehensive assessment of the level of access that ELLs have to the entire spectrum of district course offerings, including gifted and talented programs and special education. The results of these simple analyses can reveal to districts whether ELLs—and others—have equal access to educational opportunities and are held to the same academic standards as other students.
- ★ Ensure that resources generated by and allocated for English language learners are properly and effectively expended to provide quality ELL instruction and services. Districts also should be careful to not allow the categorical nature of various funding sources to limit ELL programming or services. General education funds, federal Title I funds, categorical state funds, and other resources can be used to ensure that these students get the support and instruction they need across the board.
- ★ Develop a system for tracking multiple measures of ELLs' educational progress. The collection and analysis of data on the characteristics, teachers, English proficiency level, program placement, and academic attainment of ELLs are critical to ensuring the success of these students. This means integrating all data on ELLs into the district's general database to ensure broader access and to promote regular review of this data by school and district instructional staff and the board.

TOOL # 4 ENGLISH LEARNER PROGRAM CHART

The following chart provides a brief overview of some common EL programs. Each program requires that teachers have specialized training in meeting the needs of ELs (e.g., an ESL or bilingual teaching credential and/or SEI or ELD training) and have demonstrated the skills to effectively implement the chosen EL program.

SOME EL PROGRAMS CONSIDERED EDUCATIONALLY SOUND IN THEORY UNDER CASTAÑEDA'S FIRST PRONG

Program Option	Program Goal	Language/s Used for Instruction		
English as a Second Language (ESL) or English Language Development (ELD)	Program of techniques, methodology, and special curriculum designed to teach ELs explicitly about the English language, including the academic vocabulary needed to access content instruction, and to develop their English language proficiency in all four language domains (i.e., speaking, listening, reading, and writing).	Usually provided in English with little use of the ELs' primary language(s)		
Structured English Immersion (SEI)	Program designed to impart English language skills so that the ELs can transition and succeed in an English-only mainstream classroom once proficient.	Usually provided in English with little use of the ELs' primary language(s)		
Transitional Bilingual Education (TBE), or early-exit bilingual education	Program that maintains and develops skills in the primary language while introducing, maintaining, and developing skills in English. The primary purpose of a TBE program is to facilitate the ELs' transition to an all-English instructional program, while the students receive academic subject instruction in the primary language to the extent necessary.	Students' primary language and English		
Dual Language or Two-Way Immersion	Bilingual program where the goal is for students to develop language proficiency in two languages by receiving instruction in English and another language in a classroom that is usually comprised of half primary-English speakers and half primary speakers of the other language.	English and another language		

CHAPTER 3

TOOLS AND RESOURCES FOR STAFFING AND SUPPORTING AN ENGLISH LEARNER PROGRAM

This is the third chapter of the English Learner Tool Kit, which is intended to help state and local education agencies (SEAs and LEAs) meet their obligations to English Learners (ELs). This tool kit should be read in conjunction with the U.S. Department of Education Office for Civil Rights' and the U.S. Department of Justice's Dear Colleague Letter on "English Learner Students and Limited English Proficient Parents," published in January 2015, which outlines SEAs' and LEAs' legal obligations to ELs under civil rights laws and other federal requirements.

STAFFING AN ENGLISH LEARNER PROGRAM

KEY POINTS

- LEAs must provide the personnel necessary to effectively implement EL programs.
- Necessary personnel include teachers who are qualified to provide EL services, core-content teachers who are highly qualified in their field as well as trained to support EL students, and trained administrators who can evaluate these teachers.
- LEAs must provide adequate professional development and follow-up training in order to prepare EL program teachers and administrators to implement the EL program effectively.
- LEAs must ensure that administrators who evaluate EL program staff are adequately trained to meaningfully evaluate whether EL teachers are appropriately employing their training in the classroom in order for the EL program model to successfully achieve its educational objectives.
- SEAs must ensure that LEAs have qualified teachers and administrators for their EL programs.



Recruiting, developing, and retaining excellent educators is essential in order to ensure that EL program models successfully achieve their educational objectives. LEAs must hire an adequate number of teachers who are qualified to provide EL services, and core-content teachers who are highly qualified in their field as well as trained to support EL students. These teachers must meet state requirements and have mastered the skills necessary to effectively teach in the LEA's EL program.

In some instances SEA endorsements or other requirements may not be rigorous enough to ensure that teachers of ELs have the skills to actually carry out the LEA's chosen EL program. Indeed, a study from the Center on American Progress (Samson & Collins, 2012) found that "[d]espite the fact that 49 states have programs that are accredited... the enforcement of diversity

standards and the use of research-based knowledge on best practices when it comes to ELs is often not reflected in program requirements." In light of this, SEAs must at least monitor whether teachers are adequately trained. Having EL teachers who are well prepared and effectively employing their training in the classroom will help ensure that the EL program model successfully achieves its educational objectives.

LEAs must hire teachers qualified and certified to teach ELs, or support unqualified staff as they work towards obtaining the qualifications within a reasonable period of time (e.g., within two years). LEAs that cannot hire an adequate number of qualified ESL/bilingual or trained core-content teachers must ensure that current teachers obtain the requisite training, either through the SEA's training and certification program or through

the LEA's own training program. In one study (NCEE, 2015), a majority of participating teachers who received professional development (PD) on such topics as instructional strategies for advancing English proficiency, or teaching ELs in content areas, reported that the PD improved their effectiveness as teachers of ELs.

ELs who are also students with disabilities (dually identified ELs) may be receiving content instruction in general classroom environments and special education services as defined in their Individualized Education Program (IEP), as appropriate. Thus, it is important to train both general and special education teachers of dually identified ELs.

SUPPORTING AN ENGLISH LEARNER PROGRAM

KEY POINTS

- LEAs are obligated to provide the resources necessary to effectively implement EL programs.
- Necessary resources include adequate and appropriate materials for the EL programs.

LEAs must provide ELs with adequate and appropriate resources. These resources include sufficient quantities of instructional materials at the appropriate English proficiency and grade levels, bilingual materials for bilingual programs, and, when necessary, materials for students with disabilities. These resources should provide challenging academic content that is aligned with grade-level state content standards. Title III funded services must supplement the core curriculum.

Resources may also include appropriately trained and supervised paraprofessionals, as appropriate, to provide support services, such as helping ELs understand tasks, restating directions, and interpreting for students. However, paraprofessionals, aides, and tutors may not take the place of qualified teachers except as an interim measure while recruiting, hiring, or training qualified teachers.

SEAs and LEAs may wish to consider diversity workforce initiatives that include recruiting candidates of varied backgrounds and diverse language skills in order to meet the staffing needs of their EL program.

The following checklist is intended to assist SEAs and LEAs in ensuring that they provide the appropriate staffing for their EL programs. The checklist provides suggested questions only, and schools and LEAs should check with their SEA's policies and federal guidance to ensure compliance.

Qualified Teachers

- ★ Do all EL program, core-content, and special education teachers who instruct ELs have the appropriate certification, licensure, or training to teach ELs? If not, are they working to obtain it within a reasonable period of time?
- Does the SEA provide guidance about and monitor whether LEAs have qualified teachers to deliver instruction to ELs?
- ★ Do all teachers who instruct ELs demonstrate the skills necessary to effectively implement the LEA's EL program?
- ★ Does the LEA or SEA provide supplemental professional learning opportunities, when necessary, to ensure that the EL program is implemented effectively?
- ★ Do all EL program, core-content, and special education teachers who deliver instruction to ELs with disabilities receive PD specifically related to teaching dually identified ELs?

Adequate Number of Qualified EL Staff

- ★ Are the LEA's EL services adequately staffed with qualified ESL, bilingual, core-content, and special education teachers trained in EL strategies, in order to meet ELs' language and content needs?
- Are principals or other administrative staff tasked with evaluating EL teachers certified and sufficiently trained in EL strategies in order to meaningfully evaluate teachers who deliver instruction to ELs?
- Are paraprofessionals adequately trained to support ELs, and are they working under the direct supervision of a qualified teacher?

Adequate Resources for an EL Program

- Does the LEA provide sufficient and appropriate materials for EL students at all levels of English language proficiency, including all grade levels, and for each EL program?
- ★ Do the resources provide challenging academic content aligned with grade-level state content standards?

STAFFING AND SUPPORTING AN ENGLISH LEARNER PROGRAM

TOOLS

The U.S. Department of Education does not mandate or prescribe particular curricula, lesson plans, assessments, or other instruments in this tool kit. This tool kit contains examples of, adaptations of, and links to resources created and maintained by other public and private organizations. This information is provided for the reader's convenience and is included here to offer examples of the many resources that educators, parents, advocates, administrators, and other interested parties may find helpful and use at their discretion. The U.S. Department of Education does not control or guarantee the accuracy, relevance, timeliness, or completeness of this outside information. Further, the inclusion of links to items does not reflect their importance, nor is it intended to endorse any views expressed, or materials provided.

The following set of tools is intended to help schools, LEAs, and SEAs in supporting the professional learning of teachers of ELs. The first three tools offer suggestions on how adult learning can inform PD as well as the various components of effective PD for teachers of ELs. The last tool offers and expands upon examples from teacher evaluation frameworks to address specific considerations for teaching ELs.

Tool #1, Professional Development for Teaching ELs, provides a frame for how PD may be structured to build on what teachers know and maximize adult learning.

Tool #2, Professional Development for General Education Teachers of ELs, provides a recommended set of components for a comprehensive PD program for general education teachers of ELs.

Tool #3, Meeting the Needs of ELs, delves deeper into what general education teachers should know to teach ELs effectively.

Tool #4, Frameworks for Supporting Classroom Teaching of ELs, provides an overview of the work being done to incorporate effective instructional practices for ELs in current teacher evaluation and support systems by the American Institutes for Research's Center on Great Teachers and Leaders and Center for English Language Learners, working alongside the Council of Chief State School Officers' ELL State Collaborative on Assessment and Student Standards (ELL SCASS).



TOOL #1 PROFESSIONAL DEVELOPMENT FOR TEACHING ELS

Effective PD must be ongoing, interesting, and meet the needs of participating personnel. The five core principles of PD for those teaching ELs, presented here, are based on the tenets of adult learning theory, the published work of several researchers, and "the fundamental belief that all teachers bring strengths to their profession and want their students to achieve and feel successful." SEAs and LEAs can use these principles to structure PD opportunities to facilitate successful outcomes for EL teachers and their students.

CORE PRINCIPLES FOR PROFESSIONAL DEVELOPMENT OF TEACHERS OF ELS

- ★ Principle 1: Build on a foundation of skills, knowledge, and expertise. Professional development must build upon the current foundation of basic skills, knowledge, and areas of expertise of the educational personnel involved. Professional development will link new knowledge and activities with what the practitioners already know and are able to do, and will extend their thinking. Those attending any professional development activity will bring with them different experiences, knowledge, and skills. The individual(s) providing the activity must determine the current level of expertise, the needs of participants, and develop appropriate materials and activities. Professional development activities that do not target a specific audience must, at a minimum, offer basic knowledge to ensure that practitioners are operating from the same foundation.
- ★ Principle 2: Engage participants as learners. Professional development should include rich and varied opportunities that engage educational personnel as learners and offer the opportunity to apply new skills and knowledge. Professional development is effective when the materials are presented in a hands-on manner using techniques that suit various learning styles. In addition, practitioners need time to try out new methods in a safe environment before either moving to another topic or attempting the method in the classroom.
- ▶ Principle 3: Provide practice, feedback, and follow-up. Professional development should offer educational personnel opportunities for (1) practicing the new skills, strategies, and techniques; (2) providing feedback on performance; and (3) continuing follow-up activities. A constructivist approach to staff development precludes the didactic presentation of decontextualized knowledge and skills. Principle 3 reinforces the precept that information about skills and knowledge must be presented to educational personnel in a manner that allows them to link new information to their current knowledge and skills, and allows them to construct their own meanings. Interactive, hands-on approaches to professional development make use of sound principles of adult learning. Modeling specific skills with practice sessions also will allow practitioners actively to make meaning out of the new information. Finally, a period of classroom application followed by formal observation and feedback should be used to reinforce the development of new skills.
- ★ Principle 4: Measure changes in teacher knowledge and skills. Successful and effective professional development should be manifested by measurable increases in participant knowledge and skills. The evaluation of a participant's knowledge and skills is essential to the effectiveness of the professional

TOOL #1: PROFESSIONAL DEVELOPMENT FOR TEACHING ELS (CONTINUED)

development program. In order to evaluate the participant, an appropriate amount and variety of information about what participants do and their effect on people should be collected. Assuming that the participants are teachers, then a variety of evidence of the genuine teaching work and performance of the teacher should be collected.

* Principle 5: Measure changes in student performance. Professional development should be linked to measurable outcomes in student performance, behavior, and/or achievement. A direct link to student outcomes is necessary to determine what types of professional development activities are effective within specific contexts. The local level district involved in focused, long-term professional development activities must first identify what measurable student outcomes it wants to change. The problem for which professional development is sought may provide the type of outcome to be assessed. For example, a school district recently wished to link professional development more closely to student outcomes. The outcomes this district identified as important to change were the number of EL students (1) placed in pull-out English as-a-second language (ESL) programs; (2) who received low grades in reading, math, and science; and (3) who dropped out of school. Principle 5 states that a link must be established as evidence that professional development contribute to significant improvement in the quality of educational programs or student achievement.

TOOL #2 PROFESSIONAL DEVELOPMENT FOR GENERAL EDUCATION TEACHERS OF ELS

This tool has been adapted and reprinted with permission from the National Education Association (NEA). It is intended to help school, LEA, and SEA leaders think about PD for general education teachers of ELs.

ESSENTIAL COMPONENTS OF EFFECTIVE PROFESSIONAL DEVELOPMENT FOR GENERAL EDUCATION TEACHERS OF ELS

General education teachers need practical, research-based information, resources, and strategies to teach, evaluate, and nurture ELs. NEA recommends focusing on the following essential components of a comprehensive professional development program for general education teachers of ELs:

- ★ A process for establishing high standards for English language acquisition, English language development, and academic content in lesson planning and instruction.
- ★ A process for integrating teachers' understanding of academic content and English-language proficiency standards with instruction in teaching methods and assessments.
- Knowledge and use of effective pedagogy.
- ★ Methods for implementing instructional strategies that ensure that academic instruction in English is meaningful and comprehensible.
- * Exposure to a demonstration showing how to implement strategies that simultaneously integrate language acquisition, language development, and academic achievement.
- ★ Exposure to a demonstration showing why increasing academic achievement of ELs is dependent upon multiple instructional approaches or methodologies.
- ★ Providing a "strategies toolkit" for teachers, which offers ways to enhance and improve instruction for struggling students, based on assessment results.
- ★ Cultural awareness is also an important component of a professional development program. To maximize achievement opportunities for ELs, educators must understand and appreciate students' different cultural backgrounds.

TOOL #3 MEETING THE NEEDS OF ELS

This tool has been adapted and reprinted with permission from the Center for American Progress. It is taken from the study "Preparing All Teachers to Meet the Needs of English Language Learners: Applying Research to Policy and Practice for Teacher Effectiveness."

The fact that the nation's teachers are encountering and will increasingly encounter a diverse range of learners requires that every teacher has sufficient breadth and depth of knowledge and range of skills to be able to meet the unique needs of all students, including those for whom English is not their primary language. While it is true that there are educational specialists who have expertise in supporting ELs—English as a second language and bilingual teachers, for example—many teachers do not. Yet the reality is that most, if not all, teachers have or can expect to have EL students in their classroom and therefore must be prepared to best support these children.

ESSENTIAL KNOWLEDGE FOR TEACHERS OF ELS

SUPPORT ORAL LANGUAGE DEVELOPMENT

- ★ Oral language proficiency allows students to participate in academic discussions, understand instruction, and build literacy skills.
- ★ Students with more developed first language skills are able better able to develop their second language skills.
- Vocabulary knowledge plays an important role in oral language proficiency. ELs require direct teaching of new words along with opportunities to learn new words in context through hearing, seeing, and saying them as well as during indirect encounters with authentic and motivating texts.
- ★ Building oral proficiency in a second language can be supported by the use of nonverbal cues, visual aids, gestures, and multisensory hands-on methods. Other strategies include establishing routines, extended talk on a single topic, providing students with immediate feedback, opportunities to converse with teachers, speaking slowly, using clear repetition, and paraphrasing supports oral communication.
- ★ Students should receive explicit instruction and preparation techniques to aid in speaking with others by teaching words and grammatical features that are used in academic settings.

EXPLICITLY TEACH ACADEMIC ENGLISH

- * Academic language is decontextualized, abstract, technical, and literary. It is difficult for native speakers and even more difficult for ELs.
- * Academic language is not limited to one area of language and requires skills in multiple domains, including vocabulary, syntax/grammar, and phonology.

TOOL #3: MEETING THE NEEDS OF ELS (CONTINUED)

- ★ Understanding the differences of informal language and academic language is important. Opportunities to learn and practice academic language are essential. Students must be exposed to sophisticated and varied vocabulary and grammatical structures and must avoid slang and idioms.
- ★ Opportunities and instruction on using academic language accurately in multiple contexts and texts is of critical importance for all ELs.
- ★ School-wide efforts and coordination of curriculum across content area helps teachers build on a foundation of prior knowledge.

VALUE CULTURAL DIVERSITY

- ★ ELs typically face multiple challenges in the transition from home to school as most are from culturally diverse backgrounds. Schooling experiences should reaffirm the social, cultural, and historical experiences of all students.
- ★ Teachers and students should be expected to accept, explore, and understand different perspectives and to be prepared as citizens of a multicultural and global society.
- ★ Opportunities for teachers and students to interact with diverse cultures can be created in multiple ways through inclusive teaching practices, reading and multimedia materials, school traditions and rituals, assembly programs, and cafeteria food that represent all backgrounds.
- ★ Involving parents and community in a meaningful way with outreach and letters to homes, bulletin boards, and staff helps build appreciation of diversity.

TOOL #4 FRAMEWORKS FOR SUPPORTING CLASSROOM TEACHING OF ELS

The American Institutes for Research's (AIR's) Center on Great Teachers and Leaders and Center for English Language Learners have been working collaboratively with the Council of Chief State School Officers' ELL State Collaborative on Assessment and Student Standards (ELL SCASS) to ensure that current teacher evaluation and support systems incorporate effective instructional practices for ELs. An additional goal of the collaboration is to inform the next iteration of teacher evaluation and support systems and teacher pre-service evaluation systems. Diane August, a managing researcher at AIR, is leading this work. The following tool provides an overview and examples of the work currently underway.

INDICATORS AND EXAMPLES OF EFFECTIVE CLASSROOM TEACHING FOR ELS

OVERVIEW

ELs constitute a large and growing percentage of students in U.S. schools. For schools to educate a diverse student population effectively, all teachers of ELs must have the necessary knowledge and skills to do so. To measure and evaluate teacher competencies, many states have recently updated their teacher evaluation and support systems; however, additional attention to ELs would enhance instruction for these students.

Many states have based their new teacher evaluation systems on one of three major frameworks:

- ★ Danielson, C. (2013). *The framework for teaching evaluation instrument*. Princeton, NJ: The Danielson Group.
- ★ Marzano, R. J. (2013). *The Marzano teacher evaluation model*. Bloomington, IN: Marzano Research Laboratory.
- ★ Pianta, R. C., Hamre, B. K., & Mintz, S. L. (2012). *Classroom assessment scoring system (CLASS): Secondary manual.* Charlottesville, VA: Teachstone.

As part of this work each of these frameworks has been reviewed. The components or elements of the evaluation systems have not been changed, but staff has provided indicators and examples to illustrate how the components and elements might be enacted in classrooms with ELs. Subsequent activities to further develop indicators and examples of effective teaching for ELs include face-to-face collaborative work with ELL SCASS members and local educational agency representatives, and field-testing of the indicators and examples in select school districts. A publication will be prepared that documents the work.

EXAMPLES

Following are two sample elements from each of the three frameworks, with added indicators and examples for teachers working with ELs (in blue).

TOOL #4: FRAMEWORKS FOR SUPPORTING CLASSROOM TEACHING OF ELS (CONTINUED)

Danielson: The Framework for Teaching Evaluation Instrument

Domain 1: Planning and Preparation

Component 1e: Designing Coherent Instruction

Element 2: Instructional materials and resources: Aids to instruction are appropriate to the learning needs of students.

EL Indicator: Aids to instruction for ELs include supplementary resources to help make second language content comprehensible and concurrently build the student's second language proficiency. Aids to instruction take into consideration ELs' levels of proficiency and knowledge in their first language.

EL Examples:

- ★ The teacher provides bilingual dictionaries and glossaries, English dictionaries and glossaries with comprehensible definitions, non-linguistic representations of text (e.g., audio recordings and visuals), graphic organizers tailored to specific content, and realia and manipulatives.
- ★ The teacher uses parents as multicultural resources, supplements texts with guest speakers who speak the students' first language, and provides experiences for ELs that develop background knowledge related to content they are acquiring.
- ★ When learning objectives include home language knowledge and skills, resources are available in students' home languages.

Domain 3: Instruction

Component 3e: Engaging Students in Learning

Element 3: Instructional materials and resources: The instructional materials a teacher selects to use in the classroom can have an enormous impact on students' experience. Though some teachers are obliged to use a school's or district's officially sanctioned materials, many teachers use these selectively or supplement them with others of their choosing that are better suited to engaging students in deep learning—for example, the use of primary source materials in social studies.

EL Indicator: In addition to the mainstream anchor texts used in English instruction, teachers provide supplementary materials on similar topics appropriate for different levels of English proficiency. Teachers give ELs opportunities to read in their home language to build the background knowledge they need for reading in English.

EL Examples:

- ★ As students study a topic (e.g., ancient Greece), the teacher selects leveled readers on the same topic at different reading levels appropriate to the students' current level of English proficiency, to supplement the grade-level textbook.
- ★ Teachers select supplementary materials on the topic in a student's first language, if the student is literate in that language, and provide related materials, including glossaries and bilingual dictionaries with definitions.
- ★ Teachers scaffold the use of primary source materials by pairing ELs with students of the same first language who are more proficient in English to discuss the meaning of those materials.

TOOL #4: FRAMEWORKS FOR SUPPORTING CLASSROOM TEACHING OF ELS (CONTINUED)

Marzano: Teacher Evaluation Model

Domain 1: Classroom Strategies and Behaviors

- **1. Providing Clear Learning Goals and Scales (Rubrics):** The teacher provides a clearly stated learning goal accompanied by a scale or rubric that describes levels of performance relative to the learning goal.
 - **EL Indicator:** The teacher provides English language proficiency (ELP) goals as well as content goals and presents them in ways that are comprehensible to ELs. The teacher monitors performance related to both types of goals.
- **2. Tracking Student Progress:** The teacher facilitates tracking of student progress on one or more learning goals using a formative approach to assessment.
 - **EL Indicator:** The formative approach to assessment measures second language development as well as the development of content area knowledge. The teacher uses approved accommodations when formatively assessing ELs.
 - **EL Example:** Formative assessment practices are scaffolded in ways that align with classroom instructional supports. For example, if students at emerging levels of proficiency are given sentence frames and word banks to respond to guiding questions, sentence frames and word banks can be used to formatively assess students' reading comprehension.

Pianta et al.: Classroom Assessment Scoring System (CLASS)

Classroom Organization

- **1. Behavior Management:** Behavior management encompasses the teacher's use of effective methods to encourage desirable behavior and prevent and redirect misbehavior.
 - **EL Indicator:** Some ELs may have challenging life experiences (e.g., poverty, traumatic experiences in home countries, culture shock as new arrivals to the U.S.) that prevent them from fully engaging in a classroom setting. The more aware teachers are of students' prior experiences and home environments, the better they will be able to support ELs.

EL Examples:

- ★ Teachers meet proactively with parents (with interpreters as needed) to better understand home environments and ways to support ELs.
- ★ Teachers seek additional resources (e.g., counselors and social workers) to support individual students' needs.
- **2. Productivity:** Productivity considers how well the teacher manages time and routines so that instructional time is maximized. This dimension captures the degree to which instructional time is effectively managed and down time is minimized for students; it is not a code about student engagement or about the quality of instruction or activities.
 - **EL Indicator:** Because ELs are processing language and content simultaneously, they may need additional wait time to answer questions and additional time to complete activities.

CHAPTER 4

TOOLS AND RESOURCES FOR PROVIDING ENGLISH LEARNERS EQUAL ACCESS TO CURRICULAR AND EXTRACURRICULAR PROGRAMS

This is the fourth chapter of the English Learner Tool Kit, which is intended to help state and local education agencies (SEAs and LEAs) meet their obligations to English Learners (ELs). This tool kit should be read in conjunction with the U.S. Department of Education Office for Civil Rights' and the U.S. Department of Justice's Dear Colleague Letter on "English Learner Students and Limited English Proficient Parents," published in January 2015, which outlines SEAs' and LEAs' legal obligations to ELs under civil rights laws and other federal requirements.

PROVIDING ENGLISH LEARNERS EQUAL ACCESS TO CURRICULAR AND EXTRACURRICULAR PROGRAMS

KEY POINTS

- SEAs and LEAs must design and implement services and programs that enable ELs to attain both English proficiency and parity of participation in the standard instructional program, within a reasonable length of time.
- SEAs and LEAs must provide equal opportunities for EL students to meaningfully participate in curricular, co-curricular, and extracurricular programs and activities.
- SEAs must ensure that schools and LEAs use appropriate, reliable, and valid evaluations and testing methods to measure ELs' acquisition of English and core-content knowledge.



Meaningful access to the core curriculum (e.g. reading/ language arts, math, science, and social studies) is a key component in ensuring that ELs acquire the tools to succeed in general education classrooms within a reasonable length of time. Thus, both SEAs and LEAs have the dual obligations to not only provide programs that enable EL students to attain English proficiency, but also to provide support in other curricular areas that will ensure ELs have equal opportunities to participate in the curriculum. LEAs may use a curriculum that temporarily emphasizes English language acquisition over other subjects, but any interim academic deficits in other subjects must be remedied within a reasonable length of time. LEAs may also offer EL programs that include grade-level content instruction in the student's primary language. Additionally, for eligible ELs with

disabilities, special education and related services, and supplementary aids and services, as specified in their individualized education programs (IEPs), must be provided in conjunction with the general education curriculum and any EL services.

One measure of whether ELs are able to attain equal participation in the standard instructional program within a reasonable length of time is whether a beginner EL will be able to earn a regular high school diploma in four years. ELs in high school, like their never-EL peers, should also have the opportunity to be competitive in meeting college entrance requirements. According to the U.S. Department of Education, Office for Civil Rights, Civil Rights Data Collection (March 2014), while 69 percent of non-ELs have access to the full range of math and

science courses, only 65 percent of ELs attend schools offering Algebra I, geometry, Algebra II, calculus, biology, chemistry, and physics.

When adapting instruction in the core curriculum, LEAs should provide EL services (e.g., bilingual, English as a Second Language [ESL], or other program of instruction) that are age appropriate and of equal rigor as non-EL instruction. Placing ELs in age-appropriate grade levels will provide meaningful access to programs designed to help ELs meet grade-level standards. Other factors LEAs may consider include determining if the curriculum reflects the experiences and perspectives of a variety of cultural and linguistic groups. Schools may also consider whether the school culture is inclusive of culturally and linguistically diverse (CLD) students in order to facilitate an effective learning environment for all students.

ELs are a heterogeneous group, diverse in ethnic and language backgrounds, socioeconomic status, education levels, and levels of English language proficiency (ELP). In order to effectively educate ELs, teachers must assess each student's academic and language-development needs and tailor their instruction accordingly. Teachers also need to closely monitor student progress. Schools and LEAs must use appropriate and reliable evaluations and testing methods to measure ELs' knowledge of core subjects. This includes assessing ELs in their primary languages when ELs receive content instruction in those languages. Additional information on monitoring the progress of ELs will be discussed in depth in Chapter 8 of this tool kit.

As noted earlier, if students develop academic gaps while focusing on English language acquisition, LEAs must provide compensatory and supplemental services to remedy those gaps. Provided that those services are offered during the instructional day, LEAs may also consider for example, ELs' access to summer programs that can provide extra support. Sacks (2014) studied one statewide effort to provide summer programs for ELs, and concluded that programs with a mix of academic instruction and enrichment activities diminished summer learning loss for ELs.

In addition to offering equal access to the core curriculum, LEAs have an obligation to provide ELs with equal opportunities to participate meaningfully in "all programs and activities . . . whether curricular, co-curricular, or extracurricular." (U.S. Department of Education, Office of Civil Rights, and U.S. Department of Justice, January

2015). This includes the obligation to provide ELs with equal access to all school facilities—including computer labs, science labs, etc. It also includes pre-kindergarten, magnet, and career and technical education programs, as well as counseling services, online and distance learning opportunities, performing and visual arts, athletics, and extracurricular activities, such as clubs and honor societies. As the next section explores, LEAs must also provide ELs with equal access to Advanced Placement (AP), honors, and International Baccalaureate (IB) courses, and gifted and talented education (GATE) programs.

The following checklist is intended to assist with providing equal access to curricular and extracurricular programs. The checklist provides suggested questions only. Schools and LEAs should check with their SEA's policies and federal guidance to ensure compliance.

English Language Development (ELD)

- ★ Does ELD instruction prepare ELs to participate in the academic curriculum in English?
- ★ Is the ELD instruction tailored to and does it build upon students' levels of ELP?
- ★ Is there ongoing, systematic assessment of ELs' progress toward English proficiency?

Curricular and Extracurricular Programs

- ★ Do the EL programs provide access to the same standard grade-level curriculum—or to a comparable curriculum, equally rigorous—as is offered to never-ELs, while also providing appropriate language assistance strategies in core instruction?
- Are ELs integrated into the school's educational programs, extracurricular offerings, additional services, and student body?
- ★ Do ELs have equal access to all of the school's facilities (e.g., computer labs, science labs, cafeteria, gym, and library)?
- Are ELs assessed in the core-content areas with appropriate and reliable evaluations and testing methods?
- ★ Do content assessments indicate that ELs are making academic progress while in the EL program, and that former ELs are performing comparably to that of their never-EL peers? If not, are timely services provided to ELs to accelerate academic progress? Are those services offered within the school day?

PROVIDING ENGLISH LEARNERS EQUAL ACCESS TO ADVANCED COURSES AND GIFTED AND TALENTED PROGRAMS

KEY POINTS

- LEAs may not exclude ELs from GATE programs, or other specialized programs, such as AP, honors, and IB courses.
- LEAs must ensure that evaluation and testing procedures for GATE or other specialized programs do not screen out ELs because of their ELP levels.
- SEAs and LEAs should monitor the extent to which ELs and former ELs are referred for and participate in GATE programs and AP, honors, and IB courses, as compared to their never-EL peers.



In school year 2011–12, ELs represented 5 percent of high school students, yet only two percent of all students who were enrolled in at least one AP course. That same school year, ELs represented only 1 percent of the students receiving a qualifying score of three or above on an AP exam. As shown below, non-ELs participated in AP programs at a rate of two-and-a-half times that of ELs and in GATE programs at a rate of three-and-a-half times that of ELs (U.S. Department of Education, Office for Civil Rights, 2014).

8% 7% 6% 5% 4% 2% 2% 2% 0% Advanced Gifted and Talented **Placement Programs Education Programs** EL Students Non-EL Students Source: U.S. Department of Education Office for Civil Rights, Civil Rights Data Collection. (2014, March). Data snapshot: College and

career readiness (Issue Brief #3). Washington, DC: Author.

LEAs should identify all students, including ELs, who can participate in GATE or other specialized courses such as AP, honors, or IB. Expanded access to rigorous coursework helps prepare students for success in college and careers. LEAs must ensure that their GATE admission policies and practices do not limit ELs' access to and participation in GATE. If an LEA believes there is an educational justification for requiring English proficiency in a particular GATE or other advanced program, it should consider whether a school could use a comparably effective policy or practice that would have a less adverse impact on EL students. Lastly, SEAs and LEAs should monitor the extent to which ELs and former ELs are referred for and participate in GATE programs and AP, honors, and IB courses, as compared to their never-EL peers.


A case study of one LEA (Harris, Plucker, Rapp, & Martínez, 2009) found that ELs are underrepresented in gifted and talented programs, and presented several barriers related to LEA referral and identification policies. The challenges included (1) a lack of clear guidance from the SEA on identifying students from underrepresented populations who may be gifted; (2) the frequent mobility among some ELs; (3) some teachers' belief that attaining ELP should occur before identifying ELs as gifted and talented; (4) assessment instruments that are not culturally appropriate; (5) a lack of professional development for general education teachers about the cultural backgrounds and histories of ELs; and (6) a lack of effective communication with EL parents.

To ensure that ELs have the opportunity to participate in GATE programs, LEAs should evaluate them using multiple assessment tools, methods (e.g., non-verbal assessments, such as drawing, matching, portfolios, performances, etc.), and contexts (e.g., in-school and out-of-school), so that ELs can demonstrate their knowledge without relying primarily on their ability to use English (Harris, Rapp, Martínez, & Plucker, 2007). LEAs should also consult various sources, such as teachers, parents, and others. School personnel evaluating ELs for GATE services should also strive to understand ELs' diverse cultural values because different cultures stress different gifts and talents.

Additionally, ELs who are gifted and have a disability—sometimes referred to as twice exceptional students—must be carefully monitored so that they can receive EL and special education services, and gifted curricula at their ability levels. Twice exceptional ELs should receive services consisting of GATE instruction, English language support, special education and related services and supplementary aids and services (as specified in their IEPs), and appropriate accommodations and case management.

The following checklist is intended to assist with providing equal access to advanced classes and GATE programs for ELs. The checklist provides suggested questions only. Schools and LEAs should check with their SEA's policies and federal guidance to ensure compliance.

- ★ Do GATE admission criteria apply equally to both ELs and their never-EL peers? Are criteria for ELs unwittingly or arbitrarily set higher (for example, admitting only students with "B" averages or higher, when grades may be affected by ELP levels)?
- Are GATE evaluations and testing methods available in formats that do not depend on students' English language skills?
- ★ Do GATE evaluations include multiple sources, methods, and recommendations from both ESL teachers and general education teachers?
- ★ Do the school personnel making GATE program participation decisions have knowledge of ELs' cultures and backgrounds?
- ★ Do policies and processes enable ELs to access advanced classes and GATE programs for which ELP is not necessary for meaningful participation?
- ★ Do policies and processes ensure that advanced classes, GATE programs, and EL services are not scheduled at the same time?
- ★ Do SEAs and LEAs have a process and policy to monitor the rate at which ELs and former ELs are referred for and participate in GATE programs and AP, honors, and IB courses, as compared to their never-EL peers?



PROVIDING ENGLISH LEARNERS EQUAL ACCESS TO CURRICULAR AND EXTRACURRICULAR PROGRAMS

TOOLS

The U.S. Department of Education does not mandate or prescribe particular standards, curricula, lesson plans, assessments, or other instruments in this tool kit. This tool kit contains examples of, adaptations of, and links to resources created and maintained by other public and private organizations. This information is provided for the reader's convenience and is included here to offer examples of the many resources that educators, parents, advocates, administrators, and other concerned parties may find helpful and use at their discretion. The U.S. Department of Education does not control or guarantee the accuracy, relevance, timeliness, or completeness of this outside information. Further, the inclusion of links to items does not reflect their importance, nor is it intended to endorse any views expressed, or materials provided. All links included here were verified on June 10, 2015.

The following set of tools is intended to assist schools, LEAs, and SEAs in providing ELs with equal access to curricular and extra-curricular programs, advanced classes, and GATE programs. The tools provide information on how to access relevant school and district data, strategies for supporting ELs in meeting college- and career-ready standards and considerations in identifying and serving gifted ELs.

Tool #1, Data Collection, provides information on how to access and use the data on ELs from the Office for Civil Rights' Civil Rights Data Collection (CRDC).

Tool #2, Six Key Principles for Teaching English Learners, will help guide LEAs as they work to develop standard-aligned instruction for ELs.

Tool #3, English Learners and the College- and Career-Ready Standards, provides examples of resources, instructional strategies, coursework, etc., designed to help ELs meet college- and career-ready standards in language arts and mathematics.

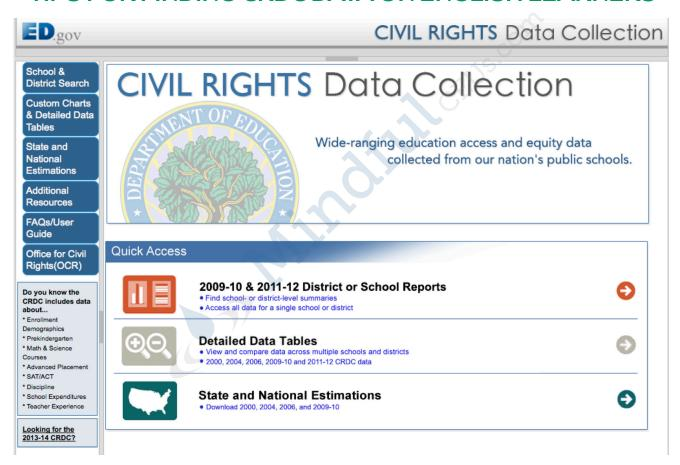
Tool #4, Serving Gifted English Learners, includes policy recommendations for identifying and serving ELs who are gifted and talented.



TOOL #1 DATA COLLECTION

In analyzing school and LEA services to ELs, educators may begin with a review of the educational data available through multiple local, state, and national resources. One such resource is the CRDC website which provides data collected from schools and LEAs on key education and civil rights issues in our nation's public schools—including student enrollment and educational programs and services—and disaggregated by race/ethnicity, sex, EL status, and disability. The website presents this data using various reports and tools. It also provides school- and LEA-level summaries of the CRDC in its "Summary of Selected Facts" charts, and allows users to "drill down" into disaggregated data displays for all of the civil rights data from the 2011–12 school year for a school or LEA. The data can be an indicator of potential equity and opportunity gaps that may exist between ELs (or limited English proficient [LEP] students, as they are referred to here) and non-ELs. The data, however, does not disaggregate between ELs, former ELs, and never-ELs.

TIPS FOR FINDING CRDC DATA ON ENGLISH LEARNERS



How to Obtain and Use the Data

To investigate a school's or LEA's EL and non-EL enrollment rates in Algebra I, AP, and GATE programs as well as other information on ELs, follow these steps:

- 1. Visit OCR's CRDC website at http://ocrdata.ed.gov.
- 2. Click on "School and District Search" on the left-hand navigation menu or on "2009–10 and 2011–12 LEA or School Reports" in the center of the page.

TOOL #1: DATA COLLECTION (CONTINUED)

- 3. Click on "Find School(s)" or "Find District(s)," depending on your search.
 - To search for a school by name, enter its name into the "School Name" field, and click "School Search." To focus on a particular state, select the state before clicking "School Search."
 - To search for a district, click on the "Find District (s)" tab, enter the name into the "District Name" box, and click "District Search."
 - Users can also search for a school or district by name, address, city, NCES ID, distance from zip code, state, or regional office. Please note that searches are limited to 200 results.
- 4. Search results will appear below the "Additional Search" options. Click the school or district link from the list of results. Clicking on the name of a school will take you to the "School Summary" page, while clicking on the name of a LEA will take you to the "District Summary" page.
- 5. The "Summary of Selected Facts" page displays overview information about the chosen school or district. Selected data are displayed in five categories: (1) Characteristics and Membership, (2) Staffing and Finance, (3) Pathways to College and Career Readiness, (4) College and Career Readiness, and (5) Discipline, Restraint/Seclusion, Harassment/Bullying.
- 6. To look into more detailed EL data, use the links in the light blue boxes called "Additional Profile Facts Available." Users can choose to view the data as charts or tables (counts or percentages). OCR has compiled many pertinent EL facts into EL reports. Click on "English learner (EL) report" to review the main report, or on the plus sign to the left to view an expanded menu that includes "Total LEP students" or "LEP students enrolled in LEP programs" sub-reports.
 - The main report includes data on the following topics:
 - District characteristics
 - LEP enrollment, including race/ethnicity and proportions served in English Language Instruction Educational Programs and under the *Individuals With Disabilities Act (IDEA*)
 - Pathways to college- and career-readiness, including information on LEP enrollment in early childhood, advanced math and science, and AP classes; gifted and talented education programs; and SAT and ACT test taking
 - Discipline
 - The sub-reports compare overall enrollment to the race/ethnicity, sex, and disability status of total LEP students in the school or those enrolled in LEP programs.
 - For additional data on ELs with disabilities, click "Students With Disabilities (*IDEA*)" or "Students With Disabilities (504)" in the blue box on the right-hand side of the screen. At the bottom of the page are data comparing rates of all students with those of ELs in an LEA who are served under *IDEA* or *Section 504* of the *Rehabilitation Act of 1973*, as amended. Under "EDFacts *IDEA*" are data by type of disability.
- 7. Using the "Detailed Data Tables" under "Custom Chart & Detailed Data Tables" in the left-hand navigation menu of the homepage (or in the main menu in the center of the page) allows users to view and compare data across multiple years and schools. Users can access and customize detailed data tables.

TOOL #2 SIX KEY PRINCIPLES FOR TEACHING ENGLISH LEARNERS

The Understanding Language District Engagement Subcommittee at Stanford University compiled the following principles from papers presented and discussions had at its January 2012 meeting. In developing these principles, the subcommittee drew directly from theory, research, and professional knowledge related to the education of ELs and the papers presented at the conference.

KEY PRINCIPLES FOR ENGLISH LEARNER INSTRUCTION

The Common Core State Standards (CCSS) in English Language Arts and Mathematics as well as the Next Generation Science Standards (NGSS) require that ELs meet rigorous, grade level academic standards. The following principles are meant to guide teachers, coaches, EL specialists, curriculum leaders, school principals, and district administrators as they work to develop CCSS-aligned instruction for ELs. These principles are applicable to any type of instruction regardless of grade, proficiency level, or program type. Finally, no single principle should be considered more important than any other. All principles should be incorporated into the planning and delivery of every lesson or unit of instruction.

- 1. Instruction focuses on providing ELs with opportunities to engage in discipline-specific practices, which are designed to build conceptual understanding and language competence in tandem. Learning is a social process that requires teachers to intentionally design learning opportunities that integrate reading, writing, speaking, and listening with the practices of each discipline.
- 2. Instruction leverages ELs' home language(s), cultural assets, and prior knowledge. ELs' home language(s) and culture(s) are regarded as assets and are used by the teacher in bridging prior knowledge to new knowledge, and in making content meaningful and comprehensible.
- 3. Standards-aligned instruction for ELs is rigorous, grade-level appropriate, and provides deliberate and appropriate scaffolds. Instruction that is rigorous and standards-aligned reflects the key shifts in the CCSS and NGSS. Such shifts require that teachers provide students with opportunities to describe their reasoning, share explanations, make conjectures, justify conclusions, argue from evidence, and negotiate meaning from complex texts. Students with developing levels of English proficiency will require instruction that carefully supports their understanding and use of emerging language as they participate in these activities.
- 4. Instruction moves ELs forward by taking into account their English proficiency level(s) and prior schooling experiences. ELs within a single classroom can be heterogeneous in terms of home language(s) proficiency, proficiency in English, literacy levels in English and student's home language(s), previous experiences in schools, and time in the U.S. Teachers must be attentive to these differences and design instruction accordingly.
- 5. Instruction fosters ELs' autonomy by equipping them with the strategies necessary to comprehend and use language in a variety of academic settings. ELs must learn to use a broad repertoire of strategies to construct meaning from academic talk and complex text, to participate in academic discussions, and to express themselves in writing across a variety of academic situations. Tasks must be designed to ultimately foster student independence.

TOOL #2: SIX KEY PRINCIPLES FOR TEACHING ENGLISH LEARNERS (CONTINUED)

6. Diagnostic tools and formative assessment practices are employed to measure students' content knowledge, academic language competence, and participation in disciplinary practices. These assessment practices allow teachers to monitor students' learning so that they may adjust instruction accordingly, provide students with timely and useful feedback, and encourage students to reflect on their own thinking and learning.



TOOL #3 ENGLISH LEARNERS AND THE COLLEGE- AND CAREER-READY STANDARDS

While the following tool is designed for states that have adopted the Common Core State Standards it may prove useful for any state in applying college- and career-ready standards to ELs. The National Governors Association Center for Best Practices and the Council of Chief State School Officers are the owners and developers of the Common Core State Standards.

ELLs are a heterogeneous group with differences in ethnic background, first language, socioeconomic status, quality of prior schooling, and levels of ELP. Effectively educating these students requires diagnosing each student instructionally, adjusting instruction accordingly, and closely monitoring student progress. For example, ELLs who are literate in a first language that shares cognates with English can apply first-language vocabulary knowledge when reading in English; likewise ELLs with high levels of schooling can often bring to bear conceptual knowledge developed in their first language when reading in English. However, ELLs with limited or interrupted schooling will need to acquire background knowledge prerequisite to educational tasks at hand. Additionally, the development of native like proficiency in English takes many years and will not be achieved by all ELLs especially if they start schooling in the US in the later grades. Teachers should recognize that it is possible to achieve the standards for reading and literature, writing & research, language development and speaking & listening without manifesting native-like control of conventions and vocabulary.

English Language Arts

The Common Core State Standards for English language arts (ELA) articulate rigorous grade-level expectations in the areas of speaking, listening, reading, and writing to prepare all students to be college and career ready, including English language learners. Second-language learners also will benefit from instruction about how to negotiate situations outside of those settings so they are able to participate on equal footing with native speakers in all aspects of social, economic, and civic endeavors.

ELLs bring with them many resources that enhance their education and can serve as resources for schools and society. Many ELLs have first language and literacy knowledge and skills that boost their acquisition of language and literacy in a second language; additionally, they bring an array of talents and cultural practices and perspectives that enrich our schools and society. Teachers must build on this enormous reservoir of talent and provide those students who need it with additional time and appropriate instructional support. This includes language proficiency standards that teachers can use in conjunction with the ELA standards to assist ELLs in becoming proficient and literate in English. To help ELLs meet standards in language arts it is essential that they have access to:

- ★ Teachers and personnel at the school and district levels who are well prepared and qualified to support ELLs while taking advantage of the many strengths and skills they bring to the classroom;
- ★ Literacy-rich school environments where students are immersed in a variety of language experiences;

TOOL #3: ENGLISH LEARNERS AND THE COLLEGE- AND CAREER-READY STANDARDS (CONTINUED)

- ★ Instruction that develops foundational skills in English and enables ELLs to participate fully in grade-level coursework;
- ★ Coursework that prepares ELLs for postsecondary education or the workplace, yet is made comprehensible for students learning content in a second language (through specific pedagogical techniques and additional resources);
- ★ Opportunities for classroom discourse and interaction that are well-designed to enable ELLs to develop communicative strengths in language arts;
- ★ Ongoing assessment and feedback to guide learning; and
- Speakers of English who know the language well enough to provide ELLs with models and support.

Mathematics

ELLs are capable of participating in mathematical discussions as they learn English. Mathematics instruction for ELLs should draw on multiple resources and modes available in classrooms—such as objects, drawings, inscriptions, and gestures—as well as home languages and mathematical experiences outside of school. Mathematics instruction for ELLs should address mathematical discourse and academic language. This instruction involves more than vocabulary lessons. Language is a resource for learning mathematics; it is not only a tool for communicating, but also a tool for thinking and reasoning mathematically. All languages and language varieties (e.g., different dialects, home or everyday ways of talking, vernacular, slang) provide resources for mathematical thinking, reasoning, and communicating.

Regular and active participation in the classroom—not only reading and listening but also discussing, explaining, writing, representing, and presenting—is critical to the success of ELLs in mathematics. Research has shown that ELLs can produce explanations, presentations, etc. and participate in classroom discussions *as they are learning English*.

ELLs, like English-speaking students, require regular access to teaching practices that are most effective for improving student achievement. Mathematical tasks should be kept at high cognitive demand; teachers and students should attend explicitly to concepts; and students should wrestle with important mathematics. Overall, research suggests that:

- ★ Language switching that can be swift, be highly automatic, and facilitate rather than inhibit solving word problems in the second language, as long as the student's language proficiency is sufficient for understanding the text of the word problem;
- ★ Instruction should ensure that ELLs understand the text of word problems before they attempt to solve them;
- ★ Instruction should include a focus on "mathematical discourse" and "academic language" because they are important for ELLs. Although it is critical that students who are learning English have opportunities to communicate mathematically; this is not primarily a matter of learning vocabulary. Students learn to participate in mathematical reasoning, not by learning vocabulary, but by making conjectures, presenting explanations, and/or constructing arguments; and

TOOL #3: ENGLISH LEARNERS AND THE COLLEGE- AND CAREER-READY STANDARDS (CONTINUED)

* While vocabulary instruction is important, it is not sufficient for supporting mathematical communication. Furthermore, vocabulary drill and practice are not the most effective instructional practices for learning vocabulary. Research has demonstrated that vocabulary learning occurs most successfully through instructional environments that are language-rich, actively involve students in using language, require that students both understand spoken or written words and also express that understanding orally and in writing, and require students to use words in multiple ways over extended periods of time. To develop written and oral communication skills, students need to participate in negotiating meaning for mathematical situations and in mathematical practices that require output from students.

©2010, National Governors Association Center for Best Practices and Council of Chief State School Officers. All rights reserved.

TOOL # 4 SERVING GIFTED ENGLISH LEARNERS

The National Association for Gifted Children developed a position statement that includes four dimensions and recommendations for equitably identifying gifted students from culturally, linguistically, and socioeconomically diverse groups. The following excerpted recommendations may help SEAs and LEAs develop and implement practices for ELs who are gifted.

IDENTIFYING AND SERVING CULTURALLY AND LINGUISTICALLY DIVERSE (CLD) GIFTED STUDENTS

Develop culturally sensitive identification protocols

- * NAGC recommends that states and school districts critically examine policies and practices related to identification to determine where and how diverse students are excluded from gifted programs.
- ★ To capture a holistic profile of all students, multiple criteria should be the norm. Qualitative and quantitative information gathered from families, teachers, and students should be part of the evaluative process.
- * All instruments used for screening and identification (e.g., checklists, referral forms, assessments) should be valid, reliable, and culturally and linguistically sensitive.

Ensure early and continuous access to high-end curriculum

- * Teachers should provide CLD [culturally and linguistically diverse] students with opportunities to be inspired and to demonstrate their giftedness. These opportunities should be provided early and continuously to ensure student success in gifted programs.
- ★ Institutions of Higher Education and school districts should utilize the National Gifted Education Standards for PreK-12 Professional Development and Using the Gifted Education Standards for University Teacher Preparation Programs as quides for developing coursework and opportunities for professional development.

Provide essential supports for CLD gifted students

Schools should create support programs to help gifted students from diverse backgrounds develop strong academic identities, learn coping strategies for dealing with negative peer pressure and discriminatory practices, and gain resiliency for responding to challenging life circumstances. Supportive programs should include opportunities to develop relationships with adults and college students from varied cultural groups across multiple domains.

Establish effective home, school, and community connections

- ★ School leadership and personnel should be proactive in building trusting, reciprocal relationships with diverse families and communities.
- ★ School personnel should enlist the support of local businesses and civic and faith-based organizations as partners in identifying and educating CLD gifted children and youth
- ★ Schools are also encouraged to present information to faculty, staff, families, and the community about cultural influences on giftedness and how giftedness may be manifested.

TOOL #4: SERVING GIFTED ENGLISH LEARNERS (CONTINUED)

★ CLD parent support groups can be formed to help families of CLD students bond with each other and help schools enrich curriculum with information about unique cultural values.

Focus Research on Equity Issues

- ★ University, school district, private, and federal entities working in partnership should seek funding for research and demonstration projects related to equity issues.
- * Where best practices are currently in place, funding should be secured to ensure continuation of programming with consideration toward replicating such programs.

CHAPTER 5

TOOLS AND RESOURCES FOR CREATING AN INCLUSIVE ENVIRONMENT FOR AND AVOIDING THE UNNECESSARY SEGREGATION OF ENGLISH LEARNERS

This is the fifth chapter of the English Learner Tool Kit, which is intended to help state and local education agencies (SEAs and LEAs) meet their obligations to English Learners (ELs). This tool kit should be read in conjunction with the U.S. Department of Education Office for Civil Rights' (OCR) and the U.S. Department of Justice's (DOJ) Dear Colleague Letter on "English Learner Students and Limited English Proficient Parents," published in January 2015, which outlines SEAs' and LEAs' legal obligations to ELs under civil rights laws and other federal requirements.

CREATING AN INCLUSIVE ENVIRONMENT FOR AND AVOIDING THE UNNECESSARY SEGREGATION OF ENGLISH LEARNERS

KEY POINTS

- LEAs must limit the segregation of ELs to the extent necessary to reach the stated goals of an educationally sound and effective program.
- LEAs should not keep ELs in segregated EL programs (or "EL-only" classes) for periods longer or shorter than required by each student's level of English proficiency, time and progress in the EL program, and the stated goals of the EL program.
- While ELs may receive intensive English language instruction or bilingual services in separate classes, it would rarely be justifiable to segregate ELs from their non-EL peers in subjects like physical education, art, music, or other activity periods outside of classroom instruction.



Preparing all students for college, careers, and civic life begins with creating an inclusive and welcoming school climate where effective teaching and learning occur.

Schools should take steps to create positive school climates that welcome diversity and that prevent and address inappropriate behaviors, such as bullying and harassment. Such positive steps include training staff, engaging families and community partners, and helping students develop social-emotional skills that include conflict resolution. For additional information on school climate from the U.S. Department of Education, see *Guiding Principles: A Resource Guide for Improving School Climate and Discipline* at http://www2.ed.gov/policy/gen/guid/school-discipline/guiding-principles.pdf/. As part of an inclusive school climate, LEAs should implement

educationally sound and effective EL programs and limit the degree of segregation of ELs to what the program requires.

EL programs may not segregate students on the basis of national origin or EL status unless there is a program-related, educational justification for doing so. Programs that allow for continuous inclusion and interaction between ELs and non-ELs, such as two-way immersion programs, do not raise concerns about segregation.

In addition, LEAs should not keep EL students in EL programs for periods that are longer or shorter than necessary to achieve the program's educational goals. The degree of segregation should be necessary to achieve the stated goals of the program and required by each

student's level of English language proficiency (ELP) and his or her time and progress in the EL program. For example, as ELs in a Spanish-transitional bilingual education program acquire higher levels of ELP, they should be transitioned from EL-only classes in Spanish into integrated content classes in English. These should include continued supports, as needed, in the students' primary languages or other supports needed to access the content. Further, while ELs may receive intensive English language instruction or bilingual services in separate classes, it would rarely be justifiable to segregate them from their non-EL peers in subjects like physical education, art, music, or other activity periods (e.g., lunch, recess, assemblies, and extracurricular activities). Research shows that when placed at length in segregated settings, ELs may be at risk for school failure, delayed graduation, and negative academic self-concepts (Gandara & Orfield, 2010).

Therefore, before placing an EL in an EL program that contains a degree of segregation, an LEA should ensure that (1) the degree of segregation in the program is necessary to achieve the goals of an educationally sound and effective program; (2) the EL has comparable access to the standard curriculum within a reasonable period of time; and (3) the ELs in the EL program have the same range and level of extracurricular activities and additional services as non-EL students.

Some LEAs establish newcomer programs that are designed to help high school-age immigrant students develop linguistic, academic, and cultural skills. LEAs operating such programs should focus on increasing their inclusion by limiting the duration of self-contained newcomer programs (generally to one year) and regularly evaluating students' ELP to allow appropriate transitions out of newcomer programs throughout the academic year.

It is important to note that participation in a segregated EL program is voluntary. Further, the LEA should at least annually assess the ELP and appropriate level of language assistance for its ELs and determine their eliqibility to exit.

See Chapter 2 for information on educationally sound and effective programs, Chapter 7 for information on parents' rights to opt their EL students out of EL programs or particular EL services, and Chapter 8 for information on monitoring and exiting ELs.

The following checklist is intended to assist SEAs and LEAs in determining whether their EL programs unnecessarily segregate ELs from non-ELs. The checklist provides suggested questions only. Schools and LEAs should check their SEAs' policies and federal guidance to ensure compliance.

- What steps have been taken to develop positive and inclusive school climates for ELs?
- ★ What are the stated educational goals of the EL program? Is the degree of segregation necessary to achieve those goals?
- ★ Does the degree of segregation decrease commensurate with ELs' rising ELP levels as well as their time and progress in the EL program?
- ★ Do EL students participate with their non-EL peers during
 - grade-level curriculum?
 - extracurricular activities?
 - after-school activities?
 - other subjects (e.g., physical education, art, music)?
- Is the EL program carried out in the least segregative manner, consistent with achieving the program's stated educational goals?
- ★ Have parents been informed of their right to opt their children out of the EL program or particular EL services?
- Does the LEA at least annually assess the ELP of ELs and base program placement decisions on that data?
- How is EL student progress monitored and assessed throughout the school year to inform instruction and placement?
- ★ For those EL students who are newcomers:
 - Does the LEA offer a segregated newcomer program? If so, is participation in it voluntary?
 - Is participation in a newcomer program based on ELs' academic and linguistic needs and not perceived behavior issues or other perceived needs?
 - Does the LEA offer opportunities for ELs in a newcomer program to take classes and participate in activities with non-ELs?
 - What support is provided to assist ELs to successfully transition out of newcomer programs?

CREATING AN INCLUSIVE ENVIRONMENT FOR AND AVOIDING THE UNNECESSARY SEGREGATION OF ENGLISH LEARNERS

TOOLS

The U.S. Department of Education does not mandate or prescribe particular curricula, lesson plans, assessments, or other instruments in this tool kit. This tool kit contains examples of, adaptations of, and links to resources created and maintained by other public and private organizations. This information is provided for the reader's convenience and is included here to offer examples of the many resources that educators, parents, advocates, administrators, and other interested parties may find helpful and use at their discretion. The U.S. Department of Education does not control or guarantee the accuracy, relevance, timeliness, or completeness of this outside information. Further, the inclusion of links to items does not reflect their importance, nor is it intended to endorse any views expressed, or materials provided. All links were verified on August 11, 2015.

The following set of tools is intended to help schools, LEAs, and SEAs to create welcoming and inclusive environments for and avoid the unnecessary segregation of ELs. The tools give tips on how to begin conversations about diversity and address bullying and harassment. They also provide a sample self-monitoring aid to avoid unnecessary segregation.

Tool #1, Diversity Self-Assessment, can help generate conversation among teachers and other education personnel on the topic of diversity.

Tool #2, Resources to Address Bullying and Harassment, provides resources to help address the bullying and harassment of ELs.

Tool #3, Sample Self-Monitoring Aid, can help schools, LEAs, and SEAs monitor the extent to which ELs are segregated in order to address any potential issues.



TOOL #1 DIVERSITY SELF-ASSESSMENT

This Diversity Self-Assessment tool has been reprinted with permission from the Council for Exceptional Children. It can be used by individual teachers or during administrative team meetings, professional development sessions, or district planning meetings. Educators, administrators, and other stakeholders can answer the questions below to "examine their assumptions and biases in a thoughtful and potentially productive way." This tool can be adapted from an individual to a team-building tool in order to engage in conversations on diversity.

DIVERSITY SELF-ASSESSMENT

- 1. What is my definition of diversity?
- 2. Do the children in my classroom and school come from diverse cultural backgrounds?
- 3. What are my perceptions of students from different racial or ethnic groups? With language or dialects different from mine? With special needs?
- 4. What are the sources of these perceptions (e.g., friends, relatives, television, movies)?
- 5. How do I respond to my students, based on these perceptions?
- 6. Have I experienced others' making assumptions about me based on my membership in a specific group? How did I feel?
- 7. What steps do I need to take to learn about the students from diverse backgrounds in my school and classroom?
- 8. How often do social relationships develop among students from different racial or ethnic backgrounds in my classroom and in the school? What is the nature of these relationships?
- 9. In what ways do I make my instructional program responsive to the needs of the diverse groups in my classroom?
- 10. What kinds of information, skills, and resources do I need to acquire to effectively teach from a multicultural perspective?
- 11. In what ways do I collaborate with other educators, family members, and community groups to address the needs of all my students?

TOOL #2 RESOURCES TO ADDRESS BULLYING AND HARASSMENT

As part of the White House Initiative on Asian Americans and Pacific Islanders (AAPI), the U.S. Department of Education, the U.S. Department of Health and Human Services, and the U.S. Department of Justice collaborated to form an AAPI Bullying Prevention Task Force (AAPI Task Force). The AAPI Task Force recently launched a bullying prevention website, available at http://www.ed.gov/edblogs/aapi/aapi-bullying/. The website includes timely, relevant statistics about bullying, specifically bullying related to race, religion, or immigration status. It also provides links to useful resources from multiple federal agencies, many of which are available in multiple languages.

INFORMATION ON BULLYING AND HARASSMENT

- Some students, such as Micronesian students whose families have recently immigrated to the United States, face bullying and harassment based on their immigration status.
- Other students are bullied for the way they look or for their lack of English language skills. One <u>2014 study</u> found that 67 percent of turbaned Sikh youths in Fresno, California, have experienced bullying or harassment.
- A <u>2012 survey</u> found that half of the 163 Asian-American New York City public school student participants reported experiencing some kind of bias-based harassment, compared with only 27 percent in 2009.
- Another <u>2012 survey</u> found that 50 percent of Muslim youths surveyed experienced verbal or social bullying because of their religion.

SAMPLE RESOURCES AVAILABLE

Federal Partners in Bullying Prevention

http://www.stopbullying.gov

Video: Overview of School Districts' Federal Obligation to Respond to Harassment

U.S. Department of Justice

Harassment Fact Sheet - English | Punjabi

<u>Community Relations Service: Flyer on Student Problem Identification and Resolution of Issues Together – SPIRIT</u>

"Federal Protections Against National Origin Discrimination" <u>Arabic, Cambodian, Chinese, English, Farsi, French, Haitian Creole, Hindi, Hmong, Korean, Laotian, Punjabi, Russian, Spanish, Tagalog, Urdu, Vietnamese</u>

U.S. Department of Education, Office for Civil Rights

OCR Fact Sheet on Harassment and Bullying (October 2010): English | Chinese | Korean | Punjabi | Tagalog | Vietnamese

OCR Fact Sheet on Bullying and Harassment of Students w/ Disabilities (October 2014)

"Dear Colleague" letter (Oct. 26, 2010) clarifying the relationship between bullying and discriminatory harassment, providing examples of harassment and illustrating how a school should respond in each case

TOOL #3 SAMPLE SELF-MONITORING AID

The following tool is a self-monitoring aid that schools, LEAs, and SEAs can use to determine if ELs are unnecessarily segregated from their non-EL peers. The sample tool is based on current LEA and SEA tools. The form begins with key guidelines for creating an inclusive environment for ELs.

CREATING AN INCLUSIVE ENVIRONMENT FOR ELS: SELF-MONITORING FORM

KEY GUIDELINES

- While most EL programs require that EL students receive separate instruction for a limited period of time (e.g., a period of ESL), LEAs must implement each program in the least segregative manner, consistent with achieving the program's stated educational goals.
- LEAs must ensure that (1) parents are informed that they have the right to opt their children out of the EL program or particular EL services, and (2) EL students have their English proficiency assessed at least annually to ensure appropriate placement and levels of language assistance services.
- LEAs should not keep EL students in EL programs for periods longer or shorter than necessary to achieve the program's educational goals, and the degree of segregation should not exceed that required by each student's level of ELP and time and progress in the EL program.
- LEAs operating newcomer programs or schools should limit the duration of self-contained newcomer programs (to generally one year) and regularly evaluate students' ELP to allow appropriate transitions into more integrated EL programs throughout the academic year.

Ele	ements to Support Inclusion	Rating 5 = All of the time 4 = Most of the time 3 = Some of the time 2 = Rarely 1 = Never	Evidence to Support Rating	Needed Action
1.	Vision			
a.	The LEA values and celebrates student diversity as reflected in its organizational vision or mission statement.			
b.	Leadership is knowledgeable about civil rights laws as they pertain to English Learners.			
C.	The LEA has a plan of action to facilitate an inclusive school culture and climate.			

TOOL #3: SAMPLE SELF-MONITORING AID (CONTINUED)

Ele	ements to Support Inclusion	Rating 5 = All of the time 4 = Most of the time 3 = Some of the time 2 = Rarely 1 = Never	Evidence to Support Rating	Needed Action
2.	Program Placement			
a.	The LEA's enrollment forms do not inquire about students' or their parents' immigration status.		~	
b.	The LEA does not segregate EL students from their English-speaking peers, except where programmatically necessary, to implement an educationally sound and effective EL education program.		CEUS. COT	
C.	If it is programmatically necessary to separate ELs from their English-speaking peers for part of the school day, the LEA (or SEA when prescribing the EL program) provides guidance on the amount of time that is instructionally appropriate for each program model and the ELs' ELP level and time and progress in the program.			
d.	ELs participate fully with their non-EL peers in subjects like physical education, art, music, or other activity periods outside of classroom instruction (e.g., recess, lunch, and assemblies).			
e.	The LEA ensures that participating in an EL program is voluntary by informing parents of their right to opt their children out of EL programs and services.			
f.	Program facilities and resources are comparable to the facilities and resources of the non-EL student population.			

TOOL #3: SAMPLE SELF-MONITORING AID (CONTINUED)

Ele	ements to Support Inclusion	Rating 5 = All of the time 4 = Most of the time 3 = Some of the time 2 = Rarely 1 = Never	Evidence to Support Rating	Needed Action
3.	Curriculum			
a.	The LEA ensures that ELs have access to the same academic standards and rigorous curriculum as their non-EL peers.			
b.	The LEA ensures that EL students have the opportunity to enter academically advanced classes, receive credit for work done, and have access to the full range of programs as non-EL students.			
4.	Assessment and Monitoring			
a.	ELs are included in SEA and LEA assessments.			
b.	Classroom assessments are culturally and linguistically appropriate.			
C.	The LEA regularly monitors EL placement patterns to ensure that placement decisions are based on each student's level of ELP and time and progress in the EL program.			
5.	Access to Support Services and Activities			
a.	The LEA provides access to the full range of academic instruction and supports including special education and/or related aids and services for eligible students with disabilities under the <i>Individuals With Disabilities Education Act</i> and <i>Section 504</i> of the <i>Rehabilitation Act of 1973</i> , <i>Title I</i> services, career and technical education, magnet programs, and any other services and supports available to non-EL students.			
b.	The LEA ensures that ELs have equal access to all co-curricular and extracurricular activities.			

TOOL #3: SAMPLE SELF-MONITORING AID (CONTINUED)

Ele	ements to Support Inclusion	Rating 5 = All of the time 4 = Most of the time 3 = Some of the time 2 = Rarely 1 = Never	Evidence to Support Rating	Needed Action
6.	Staffing			
a.	The EL program is staffed with teachers who are qualified to provide EL services, corecontent teachers who are highly qualified in their field as well as trained to support EL students, and trained administrators who can evaluate these teachers.		47S. COTA	
b.	The LEA provides resources to support the professional learning of all staff in the requirements for EL inclusion and effective EL instructional practices.		CE	
c.	The LEA provides appropriate administrative support for implementing inclusive practices for ELs.	1 0.1		
7.	Communication with Students and Famili	es		
a.	Limited English proficient (LEP) parents are provided information in a language they understand about any program, service, or activity that is called to the attention of non-LEP parents.			
b.	Parents of ELs are involved as members of school and LEA committees and engaged in decision-making activities affecting their children's education.			
c.	The LEA provides support to schools in their efforts to reach out to families and engage them as partners in their children's education.			
d.	The LEA provides parents with information, training, and support that are respectful of cultural and linguistic diversity.			

CHAPTER 6

TOOLS AND RESOURCES FOR ADDRESSING ENGLISH LEARNERS WITH DISABILITIES

This is the sixth chapter of the English Learner Tool Kit, which is intended to help state and local education agencies (SEAs and LEAs) meet their obligations to English Learners (ELs). This tool kit should be read in conjunction with the U.S. Department of Education Office for Civil Rights' (OCR) and the U.S. Department of Justice's (DOJ) Dear Colleague Letter on "English Learner Students and Limited English Proficient Parents," published in January 2015, which outlines SEAs' and LEAs' legal obligations to ELs under civil rights laws and other federal requirements.

TOOLS AND RESOURCES FOR ADDRESSING ENGLISH LEARNERS WITH DISABILITIES

KEY POINTS

- LEAs must identify, locate, and evaluate ELs with disabilities in a timely manner.
- LEAs must consider the English language proficiency of ELs with disabilities in determining appropriate assessments and other evaluation materials.
- LEAs must provide and administer special education evaluations in the child's native language, unless it is clearly not feasible to do so, to ensure that a student's language needs can be distinguished from a student's disability related needs.
- LEAs must not identify or determine that EL students are students with disabilities because of their limited English language proficiency.
- LEAs must provide EL students with disabilities with both the language assistance and disability related services they are entitled to under federal law.

The Individuals with Disabilities Education Act (IDEA) and Section 504 of the Rehabilitation Act of 1973 (Section 504) address the rights of students with disabilities in school and other educational settings. If an EL is suspected of having one or more disabilities, the LEA must evaluate the EL promptly to determine if the EL has a disability or disabilities and whether the EL needs disability-related services (which are special education and related services under IDEA or regular or special education and



related aids and services under Section 504). Disability evaluations may not be delayed because of a student's limited English language proficiency (ELP) or the student's participation in a language instruction educational program (LIEP). Also, a student's ELP cannot be the basis for determining that a student* has a disability.

It is important for educators to accurately determine whether ELs are eligible for disability-related services. Research shows that there is variability in how LEAs

*IDEA refers to a 'child' with a disability. In this document 'student' is used to mean 'child' under IDEA.

NOTE: Neither this tool kit nor the above-cited OCR/DOJ Dear Colleague Letter is intended to be a replacement for the careful study of Part B of the Individuals with Disabilities Act (IDEA) and Section 504 of the Rehabilitation Act of 1973 (Section 504), which govern the education of students with disabilities. More information about IDEA and Section 504 can be found at: http://idea.ed.gov and http://www.ed.gov/ocr/publications. http://www.ed.gov/ocr/

identify ELs as eligible for special education services; some LEAs over-identify and others under-identify ELs as eligible for special education services when compared to non-ELs (Artiles, Rueda, Salazar, & Higareda, 2005; Zehler et al., 2003). Researchers have identified four potential factors that may contribute to the misidentification of special education needs, and learning disabilities in particular, among students who are ELs: (1) the evaluating professional's lack of knowledge of second language development and disabilities; (2) poor instructional practices; (3) weak intervention strategies; and (4) inappropriate assessment tools (Sánchez, Parker, Akbayin, & McTigue, 2010).

Appropriate disability identification processes that evaluate the student's disability-related educational needs and not the student's English language skills will help school personnel to accurately identify students in need of disability-related services. In addition, LEAs must ensure that a student's special education evaluation is provided and administered in the student's native language or other mode of communication and in the form most likely to yield accurate information about what the student knows and can do, unless it is clearly not feasible to do so. Assessing whether a student has a disability in his or her native language or other mode of communication can help educators ascertain whether a need stems from lack of ELP and/or a student's disability-related educational needs.

Both IDEA and Section 504 require that schools provide a free appropriate public education (FAPE) to eligible or qualified students with disabilities. Under IDEA, FAPE requires, among other things, the provision of special education and related services at no cost to the parents in conformity with an individualized education program (IEP). An IEP is a written document, developed at a meeting of the IEP team that includes the specialized instruction and related services to address the student's needs that result from the student's disability. LEAs must develop and implement either an IEP under IDEA, or convene a group of knowledgeable persons to determine what services the student should receive under Section 504, as appropriate. Depending on the individual needs of the student, FAPE under Section 504 could include regular or special education and related aids and services designed to meet the individual educational needs of students with disabilities as adequately as the needs of nondisabled students are met. While Section 504 and IDEA are different statutes,

as reflected in ED's regulations, one way to meet the requirements of Section 504 FAPE is to implement an IEP developed in accordance with IDEA.

When an EL student is determined to be a child with a disability—as defined in IDEA, or an individual with a disability under the broader definition of disability in Section 504—the student's EL and disability-related educational needs must be met. For EL students, in addition to the required IEP team participants under IDEA, it is essential that the IEP team include participants who have knowledge of the student's language needs. It is also important that the IEP team include professionals with training, and preferably expertise, in second language acquisition and how to differentiate between the student's needs stemming from a disability or lack of ELP.

In addition, under IDEA, the LEA must take whatever action is necessary to ensure that the student's parents understand the proceedings of the IEP team meeting, including arranging for an interpreter for parents with limited English proficiency or parents who are deaf. Under *Title VI* of the *Civil Rights Act of 1964* and the *Equal Educational Opportunities Act*, for an LEP parent to have meaningful access to an IEP or Section 504 plan meeting, it also may be necessary to have the IEPs, Section 504 plans, or related documents translated into the parent's primary language. For more information on the separate *Title VI* obligations of school districts to communicate with LEP parents, see Chapter 10 of the EL Tool Kit.



Should parents decline disability-related services under IDEA and Section 504, the SEA and LEA remain obligated to provide appropriate language assistance services to ELs. If parents opt out of specific EL programs and services, but have consented to the provision of disability-related services, the LEA remains obligated to provide such services as required in the IEP or Section 504 plan, and to conduct ELP monitoring and/or provide language assistance as appropriate. See Chapter 7 of the EL Tool Kit for information on obligations to students who opt out of EL programs and services.

The following checklist is intended to help SEAs and LEAs serve ELs who also have a disability. The checklist provides suggested questions only. LEAs and schools should check their SEA's policies and procedures and federal regulations and guidance to ensure compliance.

Identifying Whether an EL Has a Disability

- When an EL is suspected of having a disability, is the disability evaluation administered within required timelines once required notices have been provided and parental consent has been obtained?
- Is the reason for the disability evaluation based on the student's suspected disability and need for disability-related services, and not on the student's ELP?
- Does the evaluation use appropriate methods to measure the student's abilities and not the student's English language skills?
- Is the disability evaluation administered in the child's native language, unless clearly not feasible to do so, to avoid misclassification?
- ★ Can the disability evaluation be conducted in more than one form, such as orally or in writing?
- ★ Did the IEP or Section 504 team gather information from the student, parents, and school records regarding the student's previous educational experiences, language assessments, and special education assessments?

Analyzing and Utilizing the Results of the Disability Evaluation

Are evaluators trained to conduct the evaluation and interpret the results, including knowing how to differentiate between language needs and a disability?

- ★ Does the IEP or Section 504 team include participants who have knowledge of the student's language needs and training in special education and related services, and professionals with training in second language acquisition and EL services? Do these participants have the knowledge to recommend an educational program or plan that provides the student with appropriate services and/or supports based on the student's disability and English language acquisition needs? Do these participants also understand cultural differences that may exist?
- Have the parents been invited to participate in the planning process and informed of their rights, in a language they understand?
- ★ Have a trained interpreter and translated documents been made available for parents with limited English proficiency when required (e.g., parent notices under IDEA), or when determined necessary to ensure effective communication? Is a qualified sign language interpreter available for parents who have hearing loss and need such services?
- ★ Does the LEA's educational program address the EL's language needs and include disability-related services designed to address those needs?
- ★ Does the IEP or Section 504 plan outline when and by whom the accommodations, modifications, and supports in the IEP or Section 504 plan will be provided?
- Will the recommended services allow ELs with a disability to be involved and make progress in the general education curriculum and to participate in extracurricular activities?
- Is there a formal plan to monitor the progress of ELs with disabilities with respect to language and disability-based goals?
- Have the student's general education teachers and related service providers been made aware of the IEP or Section 504 services for the EL?

ADDRESSING ENGLISH LEARNERS WITH DISABILITIES

TOOLS

The U.S. Department of Education does not mandate or prescribe particular standards, curricula, lesson plans, assessments, or other instruments in this tool kit. This tool kit contains examples of, adaptations of, and links to resources created and maintained by other public and private organizations. This information is provided for the reader's convenience and is included here to offer examples of the many resources that educators, parents, advocates, administrators, and other concerned parties may find helpful and use at their discretion. The U.S. Department of Education does not control or guarantee the accuracy, relevance, timeliness, or completeness of this outside information. Further, the inclusion of links to items does not reflect their importance, nor is it intended to endorse any views expressed, or materials provided. All links included here were verified on August 10, 2015.

The following set of tools* is intended to help schools, LEAs, and SEAs in appropriately identifying and serving ELs with disabilities. The tools give examples of how schools can refer, assess, and identify ELs who may have a disability; how to write an IEP and select accommodations for ELs with disabilities; and how to compare data about EL students with disabilities from LEA to LEA.

Tool #1, Referral, Identification, Assessment, and Service Delivery to ELs with Disabilities, includes recommendations about ELs with disabilities from states with large or rapidly growing EL student populations.

Tool #2, Considering the Influence of Language Differences and Disability on Learning Behaviors, offers a matrix of learning behaviors organized by skill area (e.g., listening, speaking, reading, etc.) and the varying roles that language difference or disability can play in those behaviors.

Tool #3, Developing an IEP for an English Learner with a Disability, is a list of questions to consider for ELs during the IEP-writing process.

Tool #4, How to Use Data from the Office for Civil Rights' Civil Rights Data Collection (CRDC), provides instructions about how to access EL data at the LEA level, including data about ELs with disabilities.

Tool #5, Selecting Appropriate Accommodations for Students with Disabilities, offers a list of "dos" and "don'ts" related to choosing accommodations for students with disabilities.



^{*}The list of tools above may not reflect the actual titles of the individual documents/sources.

TOOL #1 REFERRAL, IDENTIFICATION, ASSESSMENT, AND SERVICE DELIVERY TO ELs WITH DISABILITIES

This list of policy recommendations comes from the National Association of State Directors of Special Education as part of a publication dedicated to policies related to ELs with disabilities. For this publication, researchers interviewed SEA staff members from seven states that were selected because they had a large or rapidly growing EL population. The states were Alaska, Arkansas, California, Florida, Kansas, New Mexico, and Texas.

POLICY RECOMMENDATIONS

The states that participated in the interviews offered a number of suggestions when asked for policy recommendations pertaining to referral, identification, assessment, and service delivery to ELs with disabilities.

- Local accountability—Local planning areas that submit special education program plans to the state should be required to detail their process for the referral, identification, assessment, and service delivery to ELs with disabilities.
- **Clear policies and guidance**—States should create a comprehensive policy for ELs with exceptionalities (including gifted education) based on current research followed by extensive quidance to localities.
- **Teacher training and licensure**—States should facilitate and/or require all teachers to be trained to some extent in ESL [English as a Second Language] strategies and language acquisition. Further, policies should be in place that require any teacher who serves at least one EL to be trained in the appropriate ESL or bilingual education strategies necessary in order to meet the language development as well as academic needs of the students.
- Coordinated policies between special education and EL professionals—States should consider developing policies that require and set parameters for communication and collaboration between EL and special education professionals at the point of entry to and exit from special education as well as during the monitoring process while ELs are being served in special education.

Differentiating language and literacy acquisition from disability can be difficult for some educators. The following table illustrates learning behaviors that a student might exhibit in class, followed by corresponding indicators of whether that behavior could represent a language difficulty or a potential learning disability. By determining the root of each student's difficulties, educators can select the most appropriate and effective teaching and learning strategies to use.

COMPARISON OF LANGUAGE DIFFERENCES VERSUS DISABILITIES

This tool is taken from *Meeting the Needs of English Learners with Disabilities: Resource Book* by Jarice Butterfield, Ph. D., Santa Barbara County SELPA, on behalf of the SELPA Administrators of California Association. In the tool below, L1 refers to the student's native language and L2 refers to the student's second language (English). It is reprinted with permission of Dr. Butterfield.

Oral Comprehension/Listening

Learning Behavior Manifested	Indicators of a Language Difference due to 2nd Language Acquisition	Indicators of a Possible Learning Disability
Student does not respond to verbal directions	Student lacks understanding of vocabulary in English but demonstrates understanding in L1	Student consistently demonstrates confusion when given verbal directions in L1 and L2; may be due to processing deficit or low cognition
Student needs frequent repetition of oral directions and input	Student is able to understand verbal directions in L1 but not L2	Student often forgets directions or needs further explanation in L1 and L2 (home & school); may be due to an auditory memory difficulty or low cognition
Student delays responses to questions	Student may be translating question in mind before responding in L2; gradual improvement seen over time	Student consistently takes a longer time period to respond in L1 & L2 and it does not change over time; may be due to a processing speed deficit

Speaking/Oral Fluency

Learning Behavior Manifested	Indicators of a Language Difference due to 2nd Language Acquisition	Indicators of a Possible Learning Disability
Student lacks verbal fluency (pauses, hesitates, omits words)	Student lacks vocabulary, sentence structure, and/or self-confidence	Speech is incomprehensible in L1 and L2; may be due to hearing or speech impairment
Student is unable to orally retell a story	Student does not comprehend story due to a lack of understanding and background knowledge in English	Student has difficulty retelling a story or event in L1 and L2; may have memory or sequencing deficits
Student does not orally respond to questions, or does not speak much	Lacks expressive language skills in English; it may be the silent period in 2nd language acquisition	Student speaks little in L1 or L2; student may have a hearing impairment or processing deficit

Phonemic Awareness/Reading

Learning Behavior Manifested	Indicators of a Language Difference due to 2nd Language Acquisition	Indicators of a Possible Learning Disability
Student does not remember letter sounds from one day to the next	Student will initially demonstrate difficulty remembering letter sounds in L2 since they differ from the letter sounds in L1, but with repeated practice over time will make progress	Student doesn't remember letter sounds after initial and follow-up instruction (even if they are common between L1/L2); may be due to due a visual/auditory memory deficit or low cognition
Student is unable to blend letter sounds in order to decode words in reading	The letter sound errors may be related to L1 (for example, L1 may not have long and short vowel sounds); with direct instruction, student will make progress over time	Student makes letter substitutions when decoding not related to L1; student cannot remember vowel sounds; student may be able to decode sounds in isolation, but is unable to blend the sounds to decode whole word; may be due to a processing or memory deficit
Student is unable to decode words correctly	Sound not in L1, so unable to pronounce word once decoded	Student consistently confuses letters/words that look alike; makes letter reversals, substitutions, etc. that are not related to L1; may be processing or memory deficit

Reading Comprehension and Vocabulary

Learning Behavior Manifested	Indicators of a Language Difference due to 2nd Language Acquisition	Indicators of a Possible Learning Disability
Student does not understand passage read, although may be able to read w/ fluency and accuracy	Lacks understanding and background knowledge of topic in L2; is unable to use contextual clues to assist with meaning; improvement seen over time as L2 proficiency increases	Student doesn't remember or comprehend what was read in L1 or L2 (only applicable if student has received instruction in L1); this does not improve over time; this may be due to a memory or processing deficit
Does not understand key words/ phrases; poor comprehension	Lacks understanding of vocabulary and meaning in English	The student's difficulty with comprehension and vocabulary is seen in L1 and L2

Writing

A V		
Learning Behavior Manifested	Indicators of a Language Difference due to 2nd Language Acquisition	Indicators of a Possible Learning Disability
Errors made with punctuation/ capitalization	The error patterns seen are consistent with the punctuation and capitalization rules for L1; student's work tends to improve with appropriate instruction in English	Student consistently or inconsistently makes capitalization and punctuation errors even after instruction; this may be due to deficits in organization, memory or processing
Student has difficulty writing grammatically correct sentences	Student's syntax is reflective of writing patterns in L1; typical error patterns seen in 2nd language learners (verb tense, use of adverbs or adjectives); improves over time	The student makes more random errors such as word omissions, missing punctuation; grammar errors are not correct in L1 or L2; this may be due to a processing or memory deficit
Student has difficulty generating a paragraph or writing essays but is able to express his or her ideas orally	Student is not yet proficient in writing English even though they may have developed verbal skills; student makes progress over time and error patterns are similar to other 2nd language learners	The student seems to have difficulty paying attention or remembering previously learned information; the student may seem to have motor difficulties and avoids writing; student may have attention or memory deficits

Spelling

Learning Behavior Manifested	Indicators of a Language Difference due to 2nd Language Acquisition	Indicators of a Possible Learning Disability
Student misspells words	Student will "borrow" sounds from L1; progress seen over time as L2 proficiency increases	Student makes errors such as writing the correct beginning sound of words and then random letters or correct beginning and ending sounds only; may be due to a visual memory or processing deficit
Student spells words incorrectly; letters are sequenced incorrectly	Writing of words if reflective of English fluency level or cultural thought patterns; words may align to letter sounds or patterns of L1 (sight words may be spelled phonetically based on L1)	The student makes letter sequencing errors such as letter reversals that are not consistent with L1 spelling patterns; may be due to a processing deficit

Mathematics

Learning Behavior Manifested	Indicators of a Language Difference due to 2nd Language Acquisition	Indicators of a Possible Learning Disability
Student manifests difficulty learning math facts and/or math operations	Student lacks comprehension of oral instruction in English; student shows marked improvement with visual input or instructions in L1	Student has difficulty memorizing math facts from one day to the next and requires manipulatives or devices to complete math problems; may have visual memory or processing deficits
Student has difficulty completing multiple-step math computations	Student lacks comprehension of oral instruction in English; student shows marked improvement with visual input or instructions in L1	Student forgets the steps required to complete problems from one day to the next, even with visual input; student reverses or forgets steps; may be due to a processing or memory deficit
Student is unable to complete word problems	Student does not understand mathematical terms in L2 due to English reading proficiency; student shows marked improvement in L1 or with visuals	Student does not understand how to process the problem or identify key terms in L1 or L2; may be a processing deficit/reading disability

Handwriting

Learning Behavior Manifested	Indicators of a Language Difference due to 2nd Language Acquisition	Indicators of a Possible Learning Disability
Student is unable to copy words correctly	Lack of experience with writing the English alphabet	Student demonstrates difficulty copying visual material to include shapes, letters, etc. This may be due to a visual/motor or visual memory deficit

Behavior

Learning Behavior Manifested	Indicators of a Language Difference due to 2nd Language Acquisition	Indicators of a Possible Learning Disability
Student appears inattentive and/or easily distracted	Student does not understand instructions in English due to level of proficiency	Student is inattentive across environments even when language is comprehensible; may have attention deficits
Student appears unmotivated and/or angry; may manifest internalizing or externalizing behavior	Student does not understand instruction due to limited English and does not feel successful; student has anger or low self-esteem related to 2nd language acquisition	Student does not understand instruction in L1 or L2 and across contexts; may be frustrated due to a possible learning disability
Student does not turn in homework	Student may not understand directions or how to complete the homework due to lack of English proficiency; student may not have access to homework support at home	Student seems unable to complete homework consistently even when offered time and assistance with homework during school; this may be due to a memory or processing deficit

TOOL #3 DEVELOPING AN IEP FOR AN ENGLISH LEARNER WITH A DISABILITY

The following list of questions is included as part of a National Dissemination Center for Children with Disabilities (NICHCY) training tool on IDEA. It is a tool to assist educators in developing IEPs for an EL student with a disability.

A CHECKLIST FOR IEP TEAMS: CONSIDERING LIMITED ENGLISH PROFICIENCY—DEVELOPING THE IEP

In developing an IEP for a student with limited English proficiency, the IEP Team must consider the student's level of ELP, this includes both second language conversational skills as well as academic language proficiency. Therefore, the IEP Team must consider the student's level of ELP in listening, speaking, reading and writing, to support and strengthen implementation of the IEP goals. The IEP Team may find it helpful to ask the following framing questions:

Framing Questions			No
1.	Has the dominant language in the home been considered?		
2.	2. Has the child's primary language of communication been considered?		
3.	3. Have the cultural values and beliefs of the parents been considered in planning for the child's education?		
4.	4. Does the instructional plan incorporate a variety of instructional strategies?		
5.	Is there a member of the IEP Team who has expertise regarding the student and understands how language develops as well as strategies that can be used when educating a student with English as a second language?		
6.	Does the IEP Team have access to assessment data that is accurate and unbiased?		
7.	Does the assessment information use a variety of methods and environments?		
8. Does the "present levels" statement in the IEP address both how the student uses his or her native language and how the student uses English?			
9.	Do progress monitoring activities measure progress toward the mastery of English?		
10. Do the goals delineate in which language they will be addressed and who will be responsible for measuring the outcomes?			
11. Is there collaboration between general and special education as well as English as a Second Language and bilingual education if appropriate?			
12.	Is an interpreter for the parents and the student present at the IEP meeting?		

TOOL #3: DEVELOPING AN IEP FOR AN ENGLISH LEARNER WITH A DISABILITY (CONTINUED)

Framing Questions		No
13. Are the IEP Team members trained in how to use an interpreter?		
14. Is the evaluation process that will be used carefully defined in the native language and in English during the reviews and reevaluations?		
15. Are the behaviors that are being measured carefully defined in the native language and in English during the reviews and reevaluations?		
16. Is the setting that the language is being measured in defined?		
17. Is the type of language that is being measured defined?		



TOOL #4 HOW TO USE DATA FROM THE OFFICE FOR CIVIL RIGHTS' CIVIL RIGHTS DATA COLLECTION (CRDC)

In analyzing school and LEA services to ELs, educators may begin with a review of the educational data available through multiple local, state, and national resources. One such resource is the CRDC website, which provides data collected from schools and LEAs on key education and civil rights issues in our nation's public schools—including student enrollment and educational programs and services—disaggregated by race/ethnicity, sex, EL status, and disability. The website presents this data using various reports and tools. It also provides school- and LEA-level summaries of the CRDC in its "Summary of Selected Facts" charts, and allows users to "drill down" into disaggregated data displays for all of the civil rights data from the 2011–12 school year for a school or LEA. The data can be an indicator of potential equity and opportunity gaps that may exist between ELs (or limited English proficient [LEP] students, as they are referred to here) and non-ELs. The data, however, does not disaggregate between ELs, former ELs, and never-ELs.

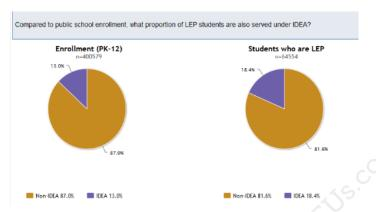
TIPS FOR FINDING CRDC DATA ON ENGLISH LEARNERS WITH DISABILITIES

To investigate a school's or LEA's EL and non-EL enrollment rates, including race/ethnicity and proportions served under the Individuals with Disabilities Act (IDEA) or Section 504, follow these steps:

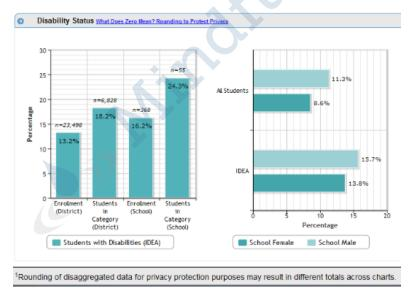
- 1. Visit OCR's CRDC website at http://ocrdata.ed.gov.
- 2. Click on "School and District Search" on the left-hand navigation menu or on "2009–10 and 2011–12 District or School Reports" in the center of the page.
- 3. Click on "Find School(s)" or "Find District(s)," depending on your search.
 - To search for a school by name, enter its name into the "School Name" field, and click "School Search." To focus on a particular state, select the state before clicking "School Search."
 - To search for a district, click on the "Find District(s)" tab, enter the name into the "District Name" box, and click "District Search."
 - Users can also search for a school or district by name, address, city, NCES ID, distance from zip code, state, or regional office. Please note that searches are limited to 200 results.
- 4. Search results will appear below the "Additional Search" options. Click the school or district link from the list of results. Clicking on the name of a school will take you to the "School Summary" page, while clicking on the name of a LEA will take you to the "District Summary" page.
- 5. The "Summary of Selected Facts" page displays overview information about the chosen school or district. Selected data are displayed in five categories: (1) Characteristics and Membership, (2) Staffing and Finance, (3) Pathways to College and Career Readiness, (4) College and Career Readiness, and (5) Discipline, Restraint/ Seclusion, Harassment/Bullying.
- 6. To look into more detailed EL data, use the links in the light blue box called "Additional Profile Facts Available." Users can choose to view the data as charts or tables (counts or percentages). OCR has compiled many pertinent EL facts into EL reports. Click on "English learner (EL) report" to review the main report, or on the plus sign to view an expanded menu that includes "Total LEP students" or "LEP students enrolled in LEP programs" subreports. Users can chose to view the data as charts or tables (counts or percentages).
 - The main EL report includes data on the following topics:
 - Race/ethnicity of ELs
 - Sex of ELs
 - Proportions of ELs served under IDEA.

TOOL #4: HOW TO USE DATA FROM THE OFFICE FOR CIVIL RIGHTS' CIVIL RIGHTS DATA COLLECTION (CRDC) (CONTINUED)

- Users can find information on the percentage of ELs enrolled in IDEA compared to overall enrollment in the LEA in two locations:
 - If the user clicks "English Learner (EL) Report" without expanding the menu, and scrolls down, the user will see pie charts similar to the one below:



• If the user expands the "English Learner (EL) Report" tree and then clicks on "Total LEP Students" or "LEP Students Enrolled in LEP Programs" and then scrolls down the page, the user will see bar charts similar to the one below:



- The sub-reports compare overall enrollment to the race/ethnicity, sex, and disability status of total LEP students in the school or those enrolled in LEP programs.
- For additional data on ELs with disabilities, click "Students with Disabilities (IDEA)" or "Students with Disabilities (504)" in the blue box on the right-hand side of the screen. At the bottom of the page are data comparing rates of all students with those of ELs in a school or district who are served under IDEA or Section 504 of the Rehabilitation Act of 1973, as amended. Under "EDFacts IDEA" are data by type of disability.
- 7. Using the "Detailed Data Tables" under "Custom Chart & Detailed Data Tables" in the left-hand navigation menu of the homepage (or in the main menu in the center of the page) allows users to view and compare data across multiple years and schools. Users can access and customize detailed data tables.

TOOL #5 SELECTING APPROPRIATE ACCOMMODATIONS FOR STUDENTS WITH DISABILITIES

ELs with disabilities may need accommodations for instruction and assessment. Decisions about whether to use accommodations, and what accommodations to use, should be made on an individual student basis and consider each student's needs and past and present level of performance. Accommodations should also be written in the IEP.

"DOS" AND "DON'TS" WHEN SELECTING ACCOMMODATIONS

The following table lists common "dos" and "don'ts" for selecting appropriate accommodations for students with disabilities. This table is from the *Accommodations Manual: How to Select, Administer, and Evaluate Use of Accommodation for Instruction and Assessment of Students with Disabilities*, produced by the Council of Chief State School Officers (CCSSO) State Collaborative on Assessment and Student Standards Assessing Special Education Students. According to this document, "the guidance in the manual pertains to students with disabilities who participate in large-scale assessments and the instruction they receive." This list, while generic to all students with disabilities, can be adapted for ELs based on SEA and LEA policies and requirements.

Domake accommodation decisions based on individualized needs.	Don'tmake accommodations decisions based on whatever is easiest to do (e.g., preferential seating).		
Doselect accommodations that reduce the effect of the disability to access instruction and demonstrate learning.	Don'tselect accommodations unrelated to documented student learning needs or are intended to give students an unfair advantage.		
Dobe certain to document instructional and assessment accommodation(s) on the IEP or 504 plans.	Don'tuse an accommodation that has not been documented on the IEP or 504 plans.		
Dobe familiar with the types of accommodations that can be used as both instructional and assessment accommodations.	Don'tassume that all instructional accommodations are appropriate for use on assessments.		
Dobe specific about the "Where, When, Who, and How" of providing accommodations.	Don'tsimply indicate an accommodation will be provided "as appropriate" or "as necessary."		
Dorefer to state accommodations policies and understand implications of selections.	Don'tcheck every accommodation possible on a checklist simply to be "safe."		
Doevaluate accommodations used by the student.	Don'tassume the same accommodations remain appropriate year after year.		
Doget input about accommodations from teachers, parents, and students, and use it to make decisions at IEP team or 504 planning committee meetings.	Don'tmake decisions about instructional and assessment accommodations alone.		
Doprovide accommodations for assessments routinely used for classroom instruction.	Don'tprovide an assessment accommodation for the first time on the day of a test.		
Doselect accommodations based on specific individual needs in each content area.	Don'tassume certain accommodations, such as extra time, are appropriate for every student in every content area.		

CHAPTER 7

TOOLS AND RESOURCES FOR SERVING ENGLISH LEARNERS WHO OPT OUT OF EL PROGRAMS

This is the seventh chapter of the English Learner Tool Kit, which is intended to help state and local education agencies (SEAs and LEAs) meet their obligations to English Learners (ELs). This tool kit should be read in conjunction with the U.S. Department of Education Office for Civil Rights' and the U.S. Department of Justice's Dear Colleague Letter, "English Learner Students and Limited English Proficient Parents," published in January 2015, which outlines SEAs' and LEAs' legal obligations to ELs under civil rights laws and other federal requirements.

SERVING ENGLISH LEARNERS WHO OPT OUT OF EL PROGRAMS

KEY POINTS

- Parents have the right to opt their children out of EL programs or particular EL services. This decision must be voluntary and based on a full understanding of the EL child's rights, the range of services available to the child, and the benefits of such services to the child.
- If a parent decides to opt his or her child out of EL programs or particular EL services, that child still retains his or her status as an EL.
- LEAs must continue to monitor the English language proficiency (ELP) and academic progress of students who opt out of EL programs and services. If a student does not demonstrate appropriate growth in ELP or maintain appropriate academic levels, the LEA must inform the parents in a language they understand and offer EL services.



Any parent whose child is receiving or is eligible to receive EL programs or services has the right to decline or opt his or her child out of the EL programs or particular EL services being offered. **LEAs may not recommend that a parent opt a child out of EL programs or services for any reason.**

The LEA must provide guidance in a language parents can understand to ensure that parents understand their child's rights, the range of EL services that their child could receive, and the benefits of such services. This is to ensure that the parent's decision to opt out is knowing and voluntary. LEAs that receive *Title I* or *Title III* funds must provide written notification to parents of their children's recommended placement in an EL program within 30 days of the start of the school year (or within

two weeks for later-arriving students). The notification must include all of the statutorily-required elements, including the right to opt out (See Tool #1, attached). The LEA should retain appropriate documentation to demonstrate that a parent knowingly and voluntarily opted his or her EL child out of EL programs or particular EL services. It is important to note that opting out of EL programs or particular EL services does not affect a student's ability to participate in any other programs or services, such as special education services.

If a parent decides to opt his or her child out of EL programs or particular EL services, that child retains his or her status as an EL. The LEA remains obligated to take affirmative steps and appropriate action required by civil rights laws to provide the EL student meaningful access

to its educational program. Thus the LEA must continue to monitor periodically the opted-out student's academic progress.

Specific monitoring practices will vary from LEA to LEA. They should include a combination of performance data, such as information on assessment results, grades, courses taken, observations, attendance, and parent meeting notes, along with possible comparisons to other EL students of similar ELP levels. Appropriate personnel should analyze this information throughout the year and make recommendations based on the student's current ELP level and ability to perform at grade level.

If an LEA finds that a student is struggling, it should take appropriate steps to assist the student. These steps may include, but are not limited to, further assessing the student's ELP; notifying the student's parent about his or her child's lack of progress, and encouraging him or her to opt the child into EL programs and services; and providing supports for the student's language acquisition, such as offering professional development in second language acquisition to the student's core curriculum teachers.

ELs who opt out of services must, like those receiving programs or services, have their ELP reassessed a minimum of once per year until they exit EL status. After it is determined that the EL no longer qualifies as an EL, the LEA must continue to monitor the student for at least two years, just as it would an EL who has received EL programs and services.

The following checklist is intended to assist with developing processes and providing support for ELs whose parents choose to opt them out of EL programs or particular EL services. The checklist provides suggested questions only. LEAs and schools should check their SEA's policies and other federal guidance to ensure compliance.

Communicating with Parents

- How are parents informed of their children's EL status and the right to opt their children out of the EL programs or particular EL services being offered?
- Are there procedures in place to ensure that parents do not opt their children out of any EL programs or services based on inadequate information about those programs or services, or on unanswered questions about their children's EL status?

- Are there procedures in place to ensure that parents do not opt their children out of any EL programs or services based on schedule conflicts with other programs (such as special education programs); insufficient space in the available EL programs; or insufficient offerings within the EL program?
- Are there procedures in place to address parental concerns about the quality of the EL services and programs being offered?
- ★ Is information provided in a language that parents understand?
- ★ Does the LEA have a formal mechanism for documenting which students opted out of services, including tracking communications to and from the ELs' parents in the appropriate languages?
- ★ Is there a process (perhaps during parent-teacher conferences or after report cards are issued) for informing parents who opted their children out of EL programs or services that their children are not making progress in ELP or academic content areas, when applicable?
- Is there a process for parents to revisit their opt-out decision and opt their children back into EL programs or particular EL services?
- ★ Is there a process for SEAs and LEAs to explore the cause of high opt-out rates for EL services if and when they occur?

Addressing ELs' Needs

- ★ If a parent opts his or her child out of EL services, is there a process to ensure and monitor that (1) the child maintains his or her EL status; (2) the LEA is fulfilling its obligation of meeting the child's language and academic needs; and (3) the child still has appropriate access to the general curriculum?
- ★ Are ELs who have opted out being assessed for ELP at least annually?
- If a parent continues to opt his or her child out of EL programs and services after being notified of that child's insufficient progress, is the LEA providing additional training to the student's classroom teacher(s) in EL instructional strategies?

SERVING ENGLISH LEARNERS WHO OPT OUT OF EL PROGRAMS

TOOLS

The U.S. Department of Education does not mandate or prescribe particular curricula, lesson plans, assessments, or other instruments in this tool kit. This tool kit contains examples of, adaptations of, and links to resources created and maintained by other public and private organizations. This information is provided for the reader's convenience and is included here to offer examples of the many resources that educators, parents, advocates, administrators, and other concerned parties may find helpful and use at their discretion. The U.S. Department of Education does not control or guarantee the accuracy, relevance, timeliness, or completeness of this outside information. Further, the inclusion of links to items does not reflect their importance, nor is it intended to endorse any views expressed, or materials provided. All links included here were verified September 9, 2015.

The following set of tools is intended to assist schools, LEAs, and SEAs in developing processes to assist in meeting legal requirements when parents of ELs choose to opt their child out of EL programs or particular EL services. LEAs are reminded to check with their SEAs to see if a particular parent notification letter is required, and, if so, what the current version is.

Tool #1, Statutorily Required Elements of Parent Notification Letter, cites relevant *Title III* requirements for notifying parents of their children's EL status and their right to opt their children out of EL programs or particular EL services.

Tool #2, Sample Parent Notification Letter for a Child's Placement in English Learner Programs and Services, provides one example of a parent notification letter that LEAs could use to notify parents of their children's EL status and their right to opt their children out of EL programs or particular EL services.

Tool #3, Sample English Learner Programs and Services Opt-Out Notification, provides one example of a form that LEAs could use to provide documentation for legal compliance when a parent has expressed the desire to opt his or her child out of EL programs or particular EL services.

Tool #4, Sample Notification to Opt a Child Back into English Learner Programs or Services, provides one example of a form that LEAs could use to provide documentation when a parent revisits his or her decision and decides to opt the child back into EL programs or particular EL services.



TOOL #1 STATUTORILY REQUIRED ELEMENTS OF PARENT NOTIFICATION LETTER

This tool cites the relevant *Title III* requirements for notifying parents of their children's EL status and their right to opt their children out of EL programs or particular EL services. SEAs and LEAs that receive *Title I* or *Title III* funds should be familiar with the requirements of *Title I* and *Title III* and ensure parental notification letters include all statutorily required elements.

TITLE III: SECTION 3302 OF THE ESEA (20 USC 7012)

[See same provision in Title I: Section 1112(g) of the ESEA (20 USC 6312(g)]

- (a) IN GENERAL—each eligible entity using funds provided under this title to provide a language instruction educational program shall, not later than 30 days after the beginning of the school year, inform a parent or the parents of a limited English proficient child identified for participation in, or participating in, such program of
 - (1) the reasons for the identification of their child as limited English proficient and in need of placement in a language instruction educational program;
 - (2) the child's level of English proficiency, how such level was assessed, and the status of the child's academic achievement;
 - (3) the method of instruction used in the program in which their child is, or will be, participating, and the methods of instruction used in other available programs, including how such programs differ in content, instruction goals, and use of English and a native language in instruction;
 - (4) how the program in which their child is, or will be participating will meet the educational strengths and needs of the child;
 - (5) how such program will specifically help their child learn English, and meet age appropriate academic achievement standards for grade promotion and graduation;
 - (6) the specific exit requirements for such program, the expected rate of transition from such program into classrooms that are not tailored for limited English proficient children, and the expected rate of graduation from secondary school for such program if funds under this title are used for children in secondary schools;
 - (7) in the case of a child with a disability, how such program meets the objectives of the individualized education program of the child; and

TOOL #1: STATUTORIALY REQUIRED ELEMENTS OF PARENT NOTIFICATION LETTER (CONTINUED)

- (8) information pertaining to parental rights that includes written guidance
 - (A) detailing-
 - (i) the right that parents have to have their child immediately removed from such program upon their request; and
 - (ii) the options that parents have to decline to enroll their child in such program or to choose another program or method of instruction, if available; and
 - **(B)** assisting parents in selecting among various programs and methods of instruction, if more than one program or method is offered by the eligible entity.

(b) *

(c) Receipt of information

The information required to be provided under subsections (a) and (b)* of this section to a parent shall be provided in an understandable and uniform format and, to the extent practicable, in a language that the parent can understand.

(d) Special rule applicable during school year

For a child who has not been identified for participation in a language instruction educational program prior to the beginning of the school year, the eligible entity shall carry out subsections (a) through (c) of this section with respect to the parents of the child within 2 weeks of the child being placed in such a program.

^{*}Section (b) of the statute is omitted, as it is not directly relevant to the information in this chapter.

TOOL #2 SAMPLE PARENT NOTIFICATION LETTER FOR A CHILD'S PLACEMENT IN ENGLISH LEARNER PROGRAMS AND SERVICES

The following tool provides one example of a parent notification letter that LEAs could use to notify parents of their children's EL status and their right to opt their children out of EL programs or particular EL services. The tool is based on forms currently used by SEAs and LEAs. The form would need to be provided in a language that the parent understands.

PARENT NOTIFICATION LETTER FOR PLACEMENT IN ENGLISH LEARNER PROGRAMS AND SERVICES

[SCHOOL NAME, ADDRESS, CONTACT INFORMATION]

Date:

Dear Parent,

When you enrolled your child in school this year, you noted on the home language survey that he or she may use a language other than English. Based on this response, the law requires us to test your child's English language proficiency to determine if s/he is legally entitled to English Learner (EL) support services. We used this test to determine the best educational program placement for your child. We are required to inform you of the test results, our program recommendation, and all of the placement options available for your child. That information appears below, along with information our school district uses to determine when a student is ready to exit the EL program.

Based on your child's test results, your child qualifies for EL support services. Additional English language instruction is instrumental in increasing a student's English language proficiency and ability to acquire grade-level academic content. We highly recommend that your child participate in and receive the benefits from an EL program.

1. Your child's English language assessment scores for this school year are as follows:

Area	Level/Score
Listening	
Speaking	
Reading	
Writing	
Overall	

TOOL #2: SAMPLE PARENT NOTIFICATION LETTER FOR A CHILD'S PLACEMENT IN ENGLISH LEARNER PROGRAMS AND SERVICES (CONTINUED)

2. Your child's EL programs and services will entail the following types of instruction:

	Insert available EL programs and services here
3.	The overall goal of the EL program is for students to become fully proficient in English and to master state standards for academic achievement as rapidly as possible. The exit criteria are as follows:
	Insert exit criteria here
4.	If your child has an Individualized Education Program (IEP), the EL program will assist in meeting the IEP goals in the following ways:
	Insert description here
	instit description here
	mentioned, we highly recommend that your child participate in and receive the benefits from this program; however, I have the right to decline your child's participation in or 'opt your child out' of the EL program or particular EL
ser	vices. Please telephone the school at [Insert telephone number.] or contact your child's teacher if you would like to edule a parent conference to discuss your child's options for program placement and/or if you wish to opt your child
out	of the EL program or particular EL services within the EL program.
Sin	cerely,

TOOL #3 SAMPLE ENGLISH LEARNER PROGRAMS AND SERVICES OPT-OUT NOTIFICATION

The following tool provides one example of a form that LEAs could use to provide documentation for legal compliance with the requirements of the EL opt-out decision-making process when a parent chooses to opt his or her child out of the EL program or particular EL services. The tool reflects forms currently used by LEAs to document that parents have been notified of their child's rights, the range of EL services that their child could receive, and the benefits of such EL services, before voluntarily waiving them. The form would need to be provided in a language that the parents understand.

NOTIFICATION TO OPT A CHILD OUT OF EL PROGRAMS OR PARTICULAR EL SERVICES

[SCHOOL NAME, ADDRESS, CONTACT INFORMATION]

Date:	
Dear Parent,	
your child child obtain	ind that you would like to decline the English Learner (EL) program or particular EL services proposed for(insert child's name). EL services are specifically designed to help your English language proficiency as well as acquire grade-level content. However, as stated in our conversation, legal right to opt your child out of the program or particular services.
checklist bel next to each	sh to opt your child out of the EL program or particular EL services, please initial next to each item on the ow. Doing so will indicate that you fully understand and agree with each statement. After you have initialed of the statements, please sign, date, and return the form to your child's school. We will keep this document g that you have declined or do not want these indicated EL services for your child.
	ware of my child's English language assessment score and other information about my child's current nic progress, and understand why he/she was recommended for additional English language instruction.
I am fa	miliar with the EL programs and services the school has available for my child.
I have	nad the opportunity to discuss the available EL programs and services with the school.
I under	stand that the school believes its recommendation is the most academically beneficial for my child.
	stand that my child will still be designated an "English Learner" and have his or her English proficiency ed once per year until he/she no longer meets the definition of an English Learner.
All of t	nis information has been presented to me in a language I fully understand.

TOOL #3: SAMPLE ENGLISH LEARNER PROGRAMS AND SERVICES OPT-OUT NOTIFICATION (CONTINUED)

l, _	(insert name), with a full understanding of the above information, wish to
	decline all of the EL programs and EL services offered to my child.
	decline some of the EL programs and/or particular EL services offered to my child.
	I wish to decline (<i>List program/services</i>)
	~
	co ^x
	citiles.
Par	rent's Signature Child's Name Date

TOOL #4 SAMPLE NOTIFICATION TO OPT A CHILD BACK INTO ENGLISH LEARNER PROGRAMS OR SERVICES

The following tool provides one example of a form that LEAs could use to provide documentation when parents decide to opt their children back into EL programs or particular EL services. This form would only be used if/when a parent revisited his or her initial decision to opt his or her child out of EL programs or particular EL services. The form would need to be provided in a language that the parent understands.

NOTIFICATION TO OPT A CHILD BACK INTO EL PROGRAMS OR PARTICULAR EL SERVICES

[SCHOOL NAME, ADDRESS, CONTACT INFORMATION]

Date:		
Dear Parent:		
On (insert date o	f Notice to Opt-Out), you notified us o	f your desire to decline the English Learner
(EL) program or particular EL services		
EL services proposed for your child. EL	services are specifically designed to	ow like to accept the EL program or particular help your child obtain English language ese services will be a tremendous benefit to
		ike your child to participate in. We will keep nd do indeed want EL services for your child.
Ι,	(insert name of parent), wish to	
□ opt my child back into all of the E	L programs and services offered to m	y child.
opt my child back into some of the	e EL programs or particular EL service	es offered to my child.
I wish to accept (List program/serv	vices)	
Parent's Signature	Child's Name	

CHAPTER 8

TOOLS AND RESOURCES FOR MONITORING AND EXITING ENGLISH LEARNERS FROM EL PROGRAMS AND SERVICES

This is the eighth chapter of the English Learner Tool Kit, which is intended to help state and local education agencies (SEAs and LEAs) in meeting their obligations to English Learners (ELs). This tool kit should be read in conjunction with the U.S. Department of Education Office for Civil Rights' and the U.S. Department of Justice's Dear Colleague Letter on "English Learner Students and Limited English Proficient Parents," published in January 2015, which outlines SEAs' and LEAs' legal obligations to ELs under civil rights laws and other federal requirements.

TRACKING THE PROGRESS OF ENGLISH LEARNERS

KEY POINTS

- LEAs must monitor the progress of all ELs in achieving English language proficiency (ELP) and in acquiring content knowledge.
- LEAs should establish rigorous monitoring systems that include benchmarks for expected growth and take appropriate steps to assist students who are not adequately progressing towards those goals.
- SEAs must monitor LEAs to ensure that they are providing ELs meaningful access to gradelevel core content instruction and remedying any academic deficits in a timely manner.



LEAs must monitor and regularly assess the progress of all ELs, including those who have opted out of EL programs, in both English language proficiency (ELP) and content knowledge. This includes conducting an annual ELP assessment and, at least annually, measuring their performance in grade-level core content areas.

Establishing rigorous monitoring systems that include periodic benchmarks allows LEAs to monitor ELs' progress over time, determine when students are not making appropriate progress, and provide additional support to enable ELs to reach English proficiency and gain gradelevel content knowledge. SEAs must monitor LEAs to ensure that they are providing ELs meaningful access to grade-level core content instruction and remedying any academic deficits in a timely manner.

ELs could benefit from multi-tiered systems of support. One such system for supporting students, including ELs, is Response to Intervention (RTI). RTI is not an EL program and may not substitute for one. However, RTI can provide additional systems of support for ELs in areas such as assessment, screening, intervention, and monitoring, which when combined can help improve instructional outcomes for ELs (Brown & Sanford, 2011; Sáenz, 2008).

Educators, including teachers, need tools that help them continually monitor students' progress and adjust instructional strategies to target and support students' needs. Regularly monitoring ELs' progress in ELP and content knowledge allows teachers to target instruction and provide additional support services, as needed. For ELP, LEAs must assess ELs at least annually using a valid and reliable assessment that is aligned to state ELP standards. In addition, periodic formative assessments of ELP help inform instruction and support ELs' English language development throughout the school year.

EL progress should inform EL program evaluations. See Chapter 9 of this tool kit for information on evaluating the effectiveness of an LEA's EL program.

EXITING ENGLISH LEARNERS

KEY POINTS

- LEAs must document that an EL has demonstrated English proficiency using a valid and reliable ELP assessment that tests all four language domains.
- Students exiting from EL status must be monitored for at least two years to ensure that (1) they have not been prematurely exited; (2) any academic deficits incurred as a result of participating in the EL program have been remedied; and (3) they are meaningfully participating in the standard program of instruction comparable to their never-EL peers.

SEAs must use valid and reliable ELP assessments that test all four language domains (listening, speaking, reading, and writing) to ensure that ELs have achieved English proficiency. The proficiency score on the ELP assessment must be set at a level that enables students to effectively participate in grade-level content instruction in English without EL services. This does not mean that students must score proficient on a content assessment (e.g., reading/language arts) in order to exit EL status; indeed, there are never-EL students who are in the general education program who do not score proficient on these content assessments.

SEAs may use additional objective criteria related to English proficiency to decide if an EL who scores proficient on the ELP assessment is ready to exit EL services. However, these additional criteria may not substitute for a proficient score on a valid and reliable ELP assessment.

Exiting EL students either too soon or too late raises civil rights concerns. EL students who are exited too soon are denied access to EL services while EL students who are exited too late may be denied access to parts of the general curriculum. Denied or delayed access to the general curriculum can impede academic growth and contribute to a higher risk of dropping out of school.

After students have exited an EL program, LEAs must monitor their academic progress for at least two years. If an exited EL is not progressing academically as expected and monitoring suggests a persistent language need, LEAs should re-test the student's ELP with a valid, reliable, and grade-appropriate ELP test to see if the student must be offered additional language assistance services. In no case should re-testing of an exited student's ELP be prohibited. If the student is reentered into EL services, however, the LEA should document the reasons why and the parent's consent to reentry. If SEAs or LEAs find that changes to exit criteria or procedures are necessary, SEAs and LEAs need to provide teachers and staff with appropriate training.

The following checklist is intended to assist with tracking the progress of ELs and exiting ELs. The checklist provides suggested questions only. Schools and LEAs should check their SEA's policies and federal guidance to ensure compliance.

Tracking the Progress of ELs

- Are all ELs, including those who have opted out of EL programs and services, monitored at least annually for progress in achieving ELP and acquiring content knowledge?
- Are LEAs monitoring ELs' progress toward established benchmarks for expected growth in ELP and the grade-level content areas and assisting students who are not making timely progress towards those goals?
- ★ Does the SEA monitor LEAs to ensure that they are both providing ELs meaningful access to grade-level core content instruction and remedying any academic deficits in a timely manner?
- Has the SEA developed ELP standards and ensured that LEAs are implementing those ELP standards to inform EL programs, services, and assessments?

Exiting ELs

- Are procedures in place to ensure that students exit from EL programs, services, and status only after they demonstrate English proficiency on a valid and reliable ELP assessment?
- What processes are in place to monitor the progress of former ELs? Do LEAs monitor, for at least two years, the academic progress of students who have exited EL status to ensure that they have not been prematurely exited and that they are meaningfully participating in the LEA's standard educational programs comparable to their never-EL peers?

MONITORING AND EXITING ENGLISH LEARNERS FROM EL PROGRAMS AND SERVICES

TOOLS

The U.S. Department of Education does not mandate or prescribe particular curricula, lesson plans, assessments, or other instruments in this tool kit. This tool kit contains examples of, adaptations of, and links to some resources created and maintained by other public and private organizations. This information is provided for the reader's convenience and is included here to offer examples of the many resources that educators, parents, advocates, administrators, and other interested parties may find helpful to use at their discretion. The U.S. Department of Education does not control or guarantee the accuracy, relevance, timeliness, or completeness of this outside information. Further, the inclusion of links to items does not reflect their importance, nor is it intended to endorse any views expressed, or materials provided. All links verified on August 25, 2015.

The following tools are intended to assist schools, LEAs, and SEAs in establishing rigorous monitoring systems that include benchmarks for expected growth and taking appropriate steps to assist students who are not adequately progressing towards those benchmarks.

Tool #1, Monitoring English Learner Progress in English Language Proficiency, is an example of a monitoring form that can help determine if an EL is making appropriate progress, or needs additional support to attain English proficiency.

Tool #2, Monitoring English Learner Progress in Core Content Areas, is an example of a form that can help track an EL's educational progress in the content areas.

Tool #3, Digital Progress Monitoring, provides examples of five digital systems available online to monitor ELs' progress.

Tool #4, Resources for Planning and Self-Assessments, provides reference tools, materials, and resources from the Office for Civil Rights (OCR).



TOOL #1 MONITORING ENGLISH LEARNER PROGRESS IN ENGLISH LANGUAGE PROFICIENCY

Educators need tools that will help them continually monitor students' progress and adjust instructional strategies to target and support students' language needs. Such tools must be used in addition to, rather than in lieu of, the annual ELP assessment.

EL LANGUAGE PROGRESS MONITORING FORMS

The following tool is used with permission from Colorín Colorado's *ELL Starter Kit for Educators: Tools for Monitoring Language Skills*. It may be helpful to use these forms to monitor ELs in the classroom, to determine if their progress is appropriate or whether they need additional support to attain English proficiency. The form below is an excerpt from a larger document. Additional monitoring forms for oral communication skills, reading and fluency skills, and use of comprehension strategies can be found in the starter kit (link provided below). The forms also may help in planning and communicating with parents and other teachers.



TOOL #2 MONITORING ENGLISH LEARNER PROGRESS IN CORE CONTENT AREAS

LEAs should create rigorous monitoring systems that include benchmarks for expected growth in acquiring academic content knowledge during the academic year and take appropriate steps to assist students who are not adequately progressing towards those goals. Classroom teachers and EL specialists should gather data on EL progress and collaborate based on this data to ensure that the EL is growing at an acceptable rate in both English language acquisition and content knowledge.

CONTENT MONITORING FORM FOR ENGLISH LEARNERS OR FORMER ENGLISH LEARNERS

The following tool was developed by the National Clearinghouse on English Language Acquisition (NCELA) based on tools used by SEAs and LEAs. This form may be useful to track an EL's educational progress during the school year. The tool is meant to be used at team meetings in which classroom teachers and EL specialists (1) review each student's progress in mastering academic content standards and meeting benchmarks, and (2) determine the support and services an EL may need. This form could also be modified for use in tracking the progress of former ELs during the required two-year monitoring period.

STUDENT INFORMATION

Student Name		Date of Birth
School Name		
Date Entered U.S. Schools		
Home Language	7	
	37	
STATE COI	NTENT ASSESSME	NT TEST SCORES
Year:	Results:	
Year:	Results:	
Year:	Results:	
	GRADES	
Year:	Grades:	
Year:	Grades:	
Year:	Grades:	
Is the student on track to graduate on t	ime?	

TOOL #2: MONITORING ENGLISH LEARNER PROGRESS IN CORE CONTENT AREAS (CONTINUED)

	CURRENT YEAR BENCHMARKS				
Subject	Term 1 Benchmark	Term 2 Benchmark	Term 3 Benchmark	Term 4 Benchmark	
English/Language Arts	—— Above grade level —— On grade level —— Below grade level	—— Above grade level —— On grade level —— Below grade level	Above grade level On grade level Below grade level	—— Above grade level —— On grade level —— Below grade level	
Mathematics	Above grade level On grade level Below grade level	Above grade level On grade level Below grade level	Above grade level On grade level Below grade level	Above grade level On grade level Below grade level	
Science	Above grade level On grade level Below grade level	Above grade level On grade level Below grade level	— Above grade level — On grade level — Below grade level	Above grade level On grade level Below grade level	
Social Studies	Above grade level On grade level Below grade level	Above grade level On grade level Below grade level	Above grade level On grade level Below grade level	Above grade level On grade level Below grade level	
Other	Above grade level On grade level Below grade level	—— Above grade level —— On grade level —— Below grade level	—— Above grade level —— On grade level —— Below grade level	—— Above grade level —— On grade level —— Below grade level	

TOOL #2: MONITORING ENGLISH LEARNER PROGRESS IN CORE CONTENT AREAS (CONTINUED)

TEACHER OBSERVATIONS						
Rating Scale: 1: Never 2: Seldom 3: Sometimes 4: Often 5: Always						
Characteristic			Term 1	Term 2	Term 3	Term 4
Completes class as	signments on time					
Participates effect	ively in class discussions					
Works independen	tly					
Completes homew	ork assignments			~		
Displays effort				O		
			16.		•	•
	ATTENDANO	E AND TARDY	DATA			
	Term 1	Term 2	Terr	m 3	Teri	m 4
Attendance						
Tardy						
SUMMARY AND ACTION STEPS						
Summary	Summary					
1. Student meets grade-level academic standards or benchmarks.						
2. Student does not meet grade-level academic standards or benchmarks. English language proficiency is <i>not</i> a reason the student is not meeting grade-level academic standards or benchmarks.						
3. Student does not meet grade-level academic standards or benchmarks. Limited English language proficiency in one or more language domains <i>is</i> a reason the student is not meeting grade-level academic standards or benchmarks.						
Action Steps:						
Date:	Person Completing the Form and	Title:				
Team Members:						

TOOL #3 DIGITAL PROGRESS MONITORING

There are numerous Web-based tools available to monitor students' academic progress. Each tool has a wide range of functionality, including the ability to monitor an EL's placement and progress. Some systems generate individualized lesson plans and assignments and chart progress based on assessment results and the proficiency levels of all students. Some additional considerations may include accessibility for parents and staff with disabilities as well as availability of parent information in multiple languages.

SAMPLE DIGITAL MONITORING SYSTEMS

NCELA developed an alphabetical list of some data monitoring systems used by SEAs, LEAs, and individual schools. The chart below briefly describes the general features of the systems and, if applicable, features specifically for ELs. It is important to note that the U.S. Department of Education does not endorse any particular system, product, or program for data monitoring.

Program	General Features	EL-Specific Features
Blackboard/Blackboard Engage (previously Edline) http://www.blackboard.com/platforms/engage/overview.aspx	SEA, LEA, and school-wide student management system: • tracks attendance • tracks enrollment • creates class lists • produces grade reports • creates report cards • provides parental access • developed in accordance with the internationally recognized Web Content Accessibility (WCAG) Guidelines 2.0, Level AA, as well as the Section 508 standards in the United States	Has the capacity to track progress for individual EL students, groups of EL students, and former EL students
Edmodo* https://www.edmodo.com/	SEA, LEA, school-wide and classroom-wide instructional system:	Has the capacity to track progress for individual EL students, groups of EL students, and former EL students

TOOL #3: DIGITAL PROGRESS MONITORING (CONTINUED)

Program	General Features	EL-Specific Features
ELLevation* http://ellevationeducation.com/	SEA, LEA, and school-wide student management system: • provides suggestions for differentiation • includes individualized EL instructional plans • sets goals based on individual data • has a progress dashboard to view specific topics and areas • recommends accommodations based on student data and characteristics	 Has the capacity to track progress for individual EL students, groups of EL students, and ELs in the required two-year monitoring phase Title III Parent letters in 28 languages
Infinite Campus* https://www.infinitecampus.com/	SEA, LEA, and school-wide student management system: • tracks attendance • tracks enrollment • creates class lists • creates assignments • produces grade reports • creates report cards • provides parental access	Has the capacity to track progress for individual EL students, groups of EL students, and former EL students
Powerschool* http://www.pearsonschoolsystems.com/products/powerschool/	SEA, LEA, and school-wide student management system: • tracks attendance • tracks enrollment • creates class lists • creates assignments • produces grade reports • creates report cards • provides parental access	Has the capacity to track progress for individual EL students, groups of EL students, and former EL students

^{*}Vendor websites do not state explicitly whether programs are WCAG 2.0 or 508 compliant. Contact vendor directly for more information.

TOOL #4 RESOURCES FOR PLANNING AND SELF-ASSESSMENTS

In addition to the Dear Colleague Letter regarding EL students published on January 7, 2015 (http://www2.ed.gov/about/offices/list/ocr/letters/colleague-el-201501.pdf), OCR's website contains resource materials from 1999 that may assist LEAs in serving their EL students. These reference tools, materials, and resources address procedures for determining when students no longer need EL services, and must be used consistently with the guidance on monitoring and exiting ELs in the 2015 EL Dear Colleague Letter.

Topic	Description	URL
Progression of Student Through EL Program	Flowchart describes an EL's progression through an EL program. The steps include (1) enrollment in a school; (2) identification as a potential EL; (3) assessment to determine need for services; (4) provision of appropriate services; (5) transition from services; and (6) monitoring of the former EL to gauge ability to participate meaningfully in the general education program.	http://www2.ed.gov/about/offices/ list/ocr/ell/cprogression.html
	Flowchart describes a district's responsibility for providing EL services, including transitioning out of services and monitoring former EL students.	http://www2.ed.gov/about/offices/ list/ocr/ell/coverview.html
Transition from EL Services	Questions that districts may use as a checklist for developing a description of the transition procedures.	http://www2.ed.gov/about/offices/ list/ocr/ell/transition.html
	Flowchart describes criteria to determine when EL students no longer need EL services, and if a student is ready to transition from services.	http://www2.ed.gov/about/offices/ list/ocr/ell/ctransition.html
Monitoring Former EL Students	Questions that districts may use to develop a description of the procedures for monitoring former EL students.	http://www2.ed.gov/about/offices/ list/ocr/ell/cmonitoring.html
	Flowchart describes processes for monitoring a transitioned former EL student and what to do if the EL is not meaningfully participating in the district's educational program.	http://www2.ed.gov/about/offices/ list/ocr/ell/cmonitoring.html

CHAPTER 9

TOOLS AND RESOURCES FOR EVALUATING THE EFFECTIVENESS OF A DISTRICT'S EL PROGRAM

This is the ninth chapter of the English Learner Tool Kit, which is intended to help state and local education agencies (SEAs and LEAs) meet their obligations to English Learners (ELs). This tool kit should be read in conjunction with the U.S. Department of Education Office for Civil Rights' and the U.S. Department of Justice's Dear Colleague Letter on "English Learner Students and Limited English Proficient Parents," published in January 2015, which outlines SEAs' and LEAs' legal obligations to ELs under civil rights laws and other federal requirements.

EVALUATING THE EFFECTIVENESS OF A DISTRICT'S EL PROGRAM

KEY POINTS

- Successful EL programs enable EL students to attain both English proficiency and parity of participation in the standard instructional program within a reasonable period of time.
- LEAs should collect longitudinal data to monitor and compare the performance of current ELs, former ELs, and never-ELs in the LEA's standard instructional program. Data should not be limited to annual measurable achievement objectives (AMAOs).
- When EL programs do not produce both English proficiency and parity of participation within a reasonable period of time, SEAs and LEAs must modify the EL program.



Successful EL programs must, at a minimum, be designed to enable EL students to attain both English proficiency and parity of participation in the standard instructional program, comparable to their never-EL peers, within a reasonable period of time. Research shows that effective academic programs for ELs eliminate achievement gaps by providing cohesive, sustained systems of support (Valentino & Reardon, 2014; Baker et al., 2014; Calderón, Slavin, & Sánchez, 2011). Another key element of effective EL programs is full access to academic, grade-level content. This access facilitates ELs' exiting from EL programs when they achieve English proficiency within a reasonable period

of time, participating meaningfully in classes without EL services, and graduating prepared for college and careers.

To determine the effectiveness of an LEA's EL program, an LEA must periodically evaluate its EL programs. Indeed, evaluation should be integrated into all EL program activities and focus on policies, procedures, programs, practices, resources, staffing, and student outcomes. Moreover, Title III of the Elementary and Secondary Education Act (ESEA) requires that every LEA receiving Title III Part A funds carry out an evaluation every two years and submit the results to the SEA (20 U.S.C. § 6841).

Student achievement data is necessary to determine an EL program's effectiveness and ensure compliance with SEA and federal reporting requirements. An evaluation of an EL program should not be limited to annual measurable achievement objectives (AMAOs)¹; it should be continuous and include multiple data points on ELs. If an LEA or SEA has more than one EL program, data should be disaggregated, by program, to determine if each is effective. The data should be gathered, analyzed, and used to change or modify the EL program and services, as appropriate. Schools can also use individual student achievement data to inform decisions about appropriate instruction and interventions.

Exhibit 1 displays data elements for SEAs, LEAs, and schools to collect in order to determine how ELs are progressing academically, whether the EL program provides ELs with equal opportunities to participate in all other programs and activities, as well as whether any achievement gaps exist between former ELs and their never-EL peers.

Exhibit 1: Data Elements for Evaluating and Monitoring Programs for English Learners

- Scores on state and local assessments
- Scores on annual English language proficiency tests
- Grades in content courses
- · Retention in grade
- Reclassification/exit rates
- Graduation and dropout rates
- Participation rates in gifted and advanced courses (e.g., honors, Advanced Placement (AP), gifted and talented, and International Baccalaureate (IB) courses)
- Enrollment rates in pre-kindergarten, magnet, and other choice programs
- Enrollment rates in special education and related services
- Mobility and attendance rates
- Participation in extracurricular programs
- Suspension rates
- Other indicators of college and career readiness

Meaningful EL evaluations include longitudinal data that compares the performance of current ELs, former ELs, and never-ELs in the LEA's standard instructional program over time. Longitudinal data is especially important in evaluating the success of each EL program, given the ever-changing nature of the EL student population. Comprehensive longitudinal monitoring and

evaluation will help LEAs and schools determine if ELs are (1) meeting college- and career-ready standards; (2) participating in, and performing comparably to their never-EL peers in, the standard instructional program; (3) accessing the same curricular and extracurricular opportunities as their never-EL peers; and (4) exiting EL programs at appropriate rates (Hill, 2012).

If evaluations show that EL programs are not effective, the LEA must make appropriate programmatic changes.

The following checklist is intended to assist with evaluating programs and services for ELs. The checklist provides suggested questions only. Schools and LEAs should check their SEA's policies and federal guidance to ensure compliance.

- ★ To what extent is the LEA tracking data, both periodically and longitudinally, and by EL program, on ELs' acquisition of English proficiency and mastery of grade-level content?
- ★ To what extent is the EL program meeting its stated educational goals without unnecessarily segregating EL students from never-EL students?
- ★ Do all ELs have comparable access to opportunities that prepare them for college and careers (e.g., higher-level courses, extracurricular activities, field trips, etc.) as their never-EL peers?
- Are ELs making progress toward achieving language proficiency within a reasonable period of time, as evidenced by multiple performance indicators?
- To what extent do longitudinal data compare performance in the core-content areas (e.g., via valid and reliable standardized tests), and graduation, dropout, and retention data among current ELs, former ELs, and never-ELs?
- To what extent are EL students meeting exit criteria and being exited from EL programs within a reasonable period of time?
- Are all ELs receiving EL services until they achieve English proficiency and not exited from these services based on time in the EL program or opted-out status?
- ★ Is the LEA tracking data of former ELs over time and is it able to compare that data to that of their never-EL peers? For example, to what extent do grades and state and local assessment data in the core-content areas indicate that former ELs
 - participate meaningfully in classes without EL services?
 - perform comparably to their never-EL peers in the standard instructional program?
- ★ Do LEAs modify EL programs when longitudinal performance data indicate ELs are not reaching English proficiency within a reasonable period of time, or when former ELs are not participating in the standard instructional program comparable to their never-EL peers?

¹ *Title III*, Section 3122(a) of the ESEA requires SEAs to establish a set of three annual measurable achievement objectives (AMAOs): AMAO 1—Annual increases in the number or percentage of children making progress in learning English; AMAO 2—Annual increases in the number or percentage of children attaining English proficiency by the end of each school year and AMAO 3—Making adequate yearly progress (AYP) for limited English proficient children as described in *Title I*, Section 1111(b)(2)(B), of ESEA.

EVALUATING THE EFFECTIVENESS OF A DISTRICT'S EL PROGRAM

TOOLS

The U.S. Department of Education does not mandate or prescribe particular curricula, lesson plans, assessments, or other instruments in this tool kit. This tool kit contains examples of, adaptations of, and links to resources created and maintained by other public and private organizations. This information is provided for the reader's convenience and is included here to offer examples of the many resources that educators, parents, advocates, administrators, and other concerned parties may find helpful and use at their discretion. The U.S. Department of Education does not control or guarantee the accuracy, relevance, timeliness, or completeness of this outside information. Further, the inclusion of links to items does not reflect their importance, nor is it intended to endorse any views expressed, or materials provided. All links included here were verified on August 19, 2015.

The following tools are intended to assist schools, LEAs, and SEAs in evaluating EL programs and services. The tools provide guidelines and specific examples of program elements to evaluate.

Tool #1, Evaluating Programs and Services for English Learners, offers suggested topics and questions for EL program evaluation.

Tool #2, Improving SEA Systems to Support All Students, provides information that may assist SEAs in sustaining reform efforts, including those focused on ELs.

Tool #3, Improving LEA Systems to Support English Learners, provides information that may help LEAs strengthen their EL programs.

Tool #4, Improving School-Based Systems for English Learners, provides information that may help schools strengthen their EL programs.



TOOL #1 EVALUATING PROGRAMS AND SERVICES FOR ENGLISH LEARNERS

It is important that evaluations of EL programs and services focus on overall and specific program goals. The goals should address expected progress in English language development and core-content instruction. SEAs and LEAs are encouraged to develop continuous evaluation systems that align with both program design and the needs of EL students in each state or community.

COMPONENTS OF AN EVALUATION OF PROGRAMS AND SERVICES FOR ELS

The following tool is based on the U.S. Department of Education's Office for Civil Rights' Web page "Developing Programs for English Language Learners," located at http://www2.ed.gov/about/offices/list/ocr/ell/programeval.html. It may help SEAs and LEAs identify elements for evaluating EL programs and services. Questions and data sources focus on EL program implementation information; staffing and professional learning; student performance in English language development and academic content areas; and analyzing the information collected and identifying areas for improvement. EL program evaluation will vary from LEA to LEA; thus, the information below is illustrative.

A. EL Program Implementation Information

Overview: Following are questions to consider in collecting and maintaining information needed to determine whether all aspects of an LEA's EL program(s) are being evaluated. Where an LEA uses more than one EL program, the evaluation should disaggregate current and former EL students' performance data by program to ensure that each program's strengths and weaknesses can be identified and addressed, as needed.

Questions to Ask About EL Program Implementation:

- 1. Does the evaluation cover all procedural and service provision requirements set forth in the LEA's EL plan, including
 - the identification/screening process?
 - the student assessment process, including the annual ELP assessment?
 - the provision of EL programs and services to all EL students in ways that avoid the unnecessary segregation of EL students?
 - the provision of qualified staff and resources consistent with EL program design?
 - equal opportunities to participate meaningfully in programs and activities, whether curricular, co-curricular, or extracurricular?
 - following appropriate criteria for exiting students from EL program services?
 - the implementation of monitoring practices for current EL students, including opt-out ELs, and former EL students who have transitioned from EL program services?
- 2. Is the information collected on each EL program element being assessed with reference to the specific requirements of the district's EL plan? For example, when looking at the process for identifying potential EL students, does the evaluation determine whether the LEA has followed the established plan for identifying potential EL students with a home language survey (HLS) and timely referral for an ELP assessment?
- 3. Does the evaluation determine whether staff are adequately trained and have followed applicable procedural and service requirements, including frequency, timeliness, and documentation to ensure no lapses in EL services?

Possible Data Sources:

- file and record reviews (e.g., date of enrollment, HLS, assessment, placement, notice letter to EL parent)
- staff interviews and surveys
- enrollment data in advanced, gifted, and special education courses; choice programs, like magnets; extracurricular activities
- input from parents, student surveys, or focus group meetings
- grievances or complaints made to the district regarding program implementation, service delivery, or access to programs

B. Staffing and Professional Learning

Overview: The following questions will be helpful to ask to determine if school leaders and EL program teachers are well prepared and effectively employing professional learning in the classroom to help ensure that EL programs and services facilitate improved educational outcomes and English language development for ELs.

Questions to Ask About Staffing and Professional Learning:

- 1. Do classroom teachers have the resources, skills and knowledge to address the needs of EL students in their classroom?
- 2. Are content teachers trained in specific methodologies to provide EL students with meaningful access to the content?
- 3. If English as a Second Language (ESL) teachers teach in content areas, do they have certification in their specific content areas, as well as ESL certification?
- 4. Does the LEA provide adequate professional development and follow-up training in order to prepare EL program teachers and administrators to implement the EL program effectively?
- 5. Are administrators who evaluate EL program staff adequately trained to meaningfully evaluate whether EL teachers are appropriately employing their training in the classroom?
- 6. Does the school use mainly paraprofessionals to serve EL students or teachers who are qualified to deliver EL services?

Possible Data Sources:

- copies of required certifications, licenses or endorsements of teachers who instruct ELs, including content-area certification, as appropriate
- list of all paraprofessionals who work with ELs and their qualifications to provide support to ELs
- classroom observations
- class lists and description of how ELs are placed in classes (e.g., ESL, bilingual, and supported content instruction)
- topics, schedules, and participants at professional learning opportunities

C. Student Performance Information: English Language Development

Overview: Following are questions that may be considered when evaluating the success of EL programs in meeting English language development (ELD) goals.

Questions to Ask About English Language Development Goals:

- 1. Rate of English Language Development
 - Are EL students acquiring English language skills in all four language domains (e.g., listening, speaking, reading, and writing) at a pace that is consistent with EL program goals or expectations and with EL students at comparable ages and initial ELP levels?
 - Is the rate of language development compatible with the LEA's objectives for academic progress?
 - Is the language progress of intermediate and advanced ELs or ELs with disabilities stagnating? If so, what supports are these ELs receiving in addition to continued ELD instruction targeted to their language needs?
- 2. English Language Proficiency
 - How are EL students performing in English language skills compared to the LEA's goals and standards?
 - Are EL students progressing in English language skills so they will be able to successfully manage regular coursework?
 - Do former EL students, who no longer receive English language development services, continue to demonstrate English language skills that enable them to successfully manage regular coursework?

Possible Data Sources:

- performance on standardized achievement tests
- standardized language proficiency tests
- English oral, reading, and writing skills, as demonstrated by grades in language development courses
- year-to-year test scores
- teacher observation
- parental observations and feedback
- records on length of time from entry to exit from the program
- · grades in core classes
- graduation rates

Note: Longitudinal data is especially important in evaluating the success of each EL program with respect to whether ELs attain English proficiency within a reasonable time period. Disaggregating data by current ELs, former ELs, and never ELs is particularly useful for assessing whether EL programs enable ELs to attain parity of participation in the standard program within a reasonable time period.

D. Student Performance Information: Academic Content

Overview: This area addresses whether EL students are demonstrating progress in grade-level academic content and are not incurring irreparable academic deficits. The following are questions that may be appropriate to consider when evaluating program success in the area of academic performance.

Questions to Ask:

Rate of Academic Progress

- Are EL students receiving ELD services targeted to their language needs and progressing academically relative to EL program goals or expectations?
- Are EL students learning grade-level core content in addition to English language development?
- Depending upon the LEA's EL program model(s) and goals, are EL students making sufficient academic progress in the core- content areas so that they are either at academic grade level or will be able to "catch up" academically within a reasonable period of time?
- Are middle and high school EL students receiving meaningful access to courses needed to graduate on time?

Comparison to Other Students

- Once EL students have exited EL programs and services, are they able to participate meaningfully in the standard curriculum comparable to their never-EL peers?
- How are EL and former EL students doing, over time, as compared to the academic performance of never-EL students in core-content subjects and with respect to on-time graduation?
- How do the percentages of current ELs, former ELs, and never-ELs compare in special education, advanced courses, and extracurricular activities? Does such access differ by EL program or language background? If there is disproportionate participation, what are the barriers to participation? Are the barriers based on language needs or EL status?
- Are multiple measures used to assess the overall performance of current EL and former EL students in meeting the educational goals the district has established for its EL program?

Note: Longitudinal data is especially important in evaluating the success of each EL program. Disaggregating academic performance data by current ELs, former ELs, and never ELs is particularly useful for assessing whether EL programs enable ELs to attain parity of participation in the standard instructional program within a reasonable period of time.

Possible Data Sources:

- · performance on standardized achievement tests
- year-to-year test scores
- · teacher observation
- parental observations and feedback
- records on length of time from entry to exit from program, including the EL student's ELP and age at the time of entry
- · grades in core classes
- graduation and drop-out rates
- inclusion of EL students in gifted and talented, as well as other special programs (e.g., magnet programs)
- participation in extracurricular activities
- measures related to meeting state or local school reform goals

Note: Most data should already be available in the LEA's student records. Are data collection and maintenance systems maintained to effectively support this portion of the evaluation? Are data systems maintained that permit EL and former EL students to be compared to never-EL students?

E. Analyzing the Information and Identifying Areas for Improvement

Overview: This section provides information on analyzing the data collected and describes steps to consider in developing an action plan to address the findings from the evaluation. For illustrative purposes, the information is organized into three areas discussed below.

Questions to Ask:

Review of Results—Findings and Conclusions

Following are questions that may be considered when compiling, organizing, and summarizing the information collected for each area where the district is not meeting the educational goals it established:

- Is each identified area of concern evaluated to determine why it arose and how it is interfering with program objectives?
- Were adequate resources allocated to the area of concern?
- Were the responsible staff adequately trained with respect to their duties?
- Were goals and expectations realistic? Were goals and other program expectations adequately communicated?
- Does the concern suggest the need to take another look at some aspect of the program design?
- Are there any contributing factors, explanations, or reasons for each area of concern?

Note that it may be convenient to organize a written summary of three basic components:

- Goal or Standard—Describe program goal or standard where a concern has been identified.
- Actual Outcome—Describe what the evaluation demonstrated with respect to shortcomings in achieving the desired goal or standard.
- Contributing Factors—Describe factors and circumstances that may have influenced the outcome of the goal or standard (i.e., why was the outcome not as expected?

Questions to Ask (continued)

2. Planning and Designing Modifications and Improvements

The following questions relate to planning and designing corrective measures or improvements tailored to address the specific concerns identified, while promoting the overall success of the program:

- Has a description of the changes been developed (e.g., What procedural and program modifications will be undertaken? Who is expected to be responsible for what? When will the changes be implemented?)
- Has a description of the rationale and objective(s) been developed (e.g., What are the changes expected to accomplish? How will success be measured?)
- 3. Implementing Program Changes

Once the planned modifications are developed, they can be put in place. Questions about implementation procedures may include:

- Have all stakeholders (i.e., responsible and interested parties) been notified of any program changes?
- Has necessary training been identified? Have appropriate steps been put in place so that responsible persons understand expectations and are prepared to implement the changes as planned?

To facilitate the success of the program improvement process, you may wish to consider the following questions:

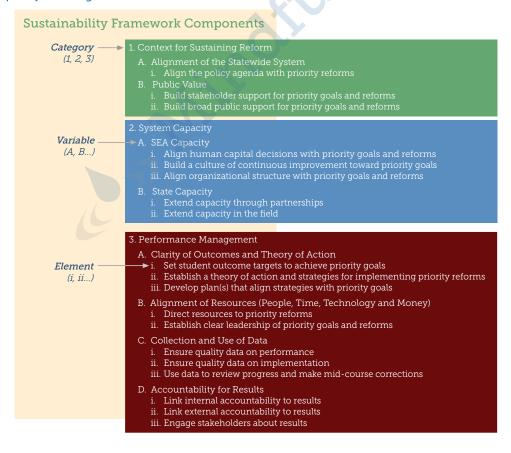
- Staff Responsibilities—Have staff been assigned specific responsibility for activities? Have the assigned staff been granted appropriate authority and have they been provided directions describing responsibilities and expected outcomes?
- Establishing Schedules—Has a schedule of due dates been established for key events, action steps, and expectations? Does the schedule provide for prompt actions to afford equal educational opportunities to EL students?
- Follow-up, as Appropriate—Has an approach been established to ensure that the process moves forward as expected? Has a person been designated with overall responsibility for the process to ensure its effective implementation?

TOOL #2 IMPROVING SEA SYSTEMS TO SUPPORT ALL STUDENTS

Many SEAs have adopted reforms to improve student outcomes and to support all students, including English Learners. States then face the challenge of sustaining these reforms.

SUSTAINABILITY FRAMEWORK

The following tool is an excerpt from the Reform Support Network's Sustainability Rubric: A Tool to Help State Educational Agencies Access Their Current Efforts to Sustain Reform Strategies to Meet Student Achievement Goals. This guide to the initial stages of planning for sustainable education reform is intended to help SEA leaders sustain the initiatives that have the greatest impact on student achievement. It provides an introduction to the cycle of assessment and planning designed to ensure the continual refocusing and strengthening of efforts to improve how education serves all students, including ELs. This tool is part of a suite of resources from the Reform Support Network. The suite includes an LEA sustainability rubric, a case study, and capstone publications summarizing the lessons learned as well as recommendations from peer states that have used and have helped shape these sustainability resources. These additional resources are located at http://www2.ed.gov/about/inits/ed/implementation-support-unit/tech-assist/resources.html#capacity-building.



TOOL #3 IMPROVING LEA SYSTEMS TO SUPPORT ENGLISH LEARNERS

Evaluating the effectiveness of EL programs and services is essential for ensuring that LEAs meet the needs of all ELs. The following tool may help LEAs evaluate various aspects of their EL programs and services, collect data, and inform instructional program decisions for ELs.

SEVEN DIMENSIONS OF AN LEA'S NEEDS ASSESSMENT: THE PROMOTING EXCELLENCE APPRAISAL SYSTEM

The Promoting Excellence Appraisal System (PEAS) was developed by the George Washington University Center for Equity and Excellence in Education to support higher achievement among ELs. The system comprises seven dimensions and corresponding standards of practice: leadership, personnel, professional development, instructional program design, instructional implementation, assessment and accountability, and parent and community outreach. The following tool is excerpted from one dimension—instructional program design. In this tool, the term "ELL" (English Language Learner) is used to refer to "EL" (English Learner).

Instructional Program Design

Constructs	Code	Standard Name	Definition
	DE1	Research-based	The district's ELL program design is consistent with current theory and research about effective instructional programs for ELLs.
. Design	DE2	Aligned with vision	The district's ELL program design is aligned with the district's overall vision, mission, and goals for ELLs.
Effective Design	DE3	Aligned with needs	The district's ELL program design addresses the needs of the diverse populations of ELLs in the district (students at different English language proficiency levels, ages, linguistic, and cultural backgrounds, time in the U.S., and levels of prior schooling).
ent	DA1	Rigor	The district's ELL program design is academically rigorous (not remedial), and promotes the knowledge and higher-level thinking skills to prepare students for college and satisfying careers.
Access to grade-level content	DA2	Access to grade- level instruction	The district's ELL program(s) are designed to ensure ELLs have equitable access to grade-level instruction in the academic content areas.
de-le	DA2A	Instructional time	ELLs are provided adequate instructional time to learn the intended curriculum.
to grad	DA3	Additional support	The district provides additional grade-level academic support for ELLs, including translators, tutors, and bilingual instructional aides.
Access	DA4	High quality resources	The district provides sufficient and equitable access to high quality instructional materials, educational technology, libraries, laboratories and other relevant resources that support ELLs' English language development and grade-level, academic content learning in English and the native language.

TOOL #3: IMPROVING LEA SYSTEMS TO SUPPORT ENGLISH LEARNERS (CONTINUED)

Constructs	Code	Standard Name	Definition
Access to grade-level content (continued)	DA5	L1 instructional resources	High quality native language instructional materials and resources are available at each grade level and subject area to support literacy and academic content learning.
	DA6	Multicultural resources	Instructional materials and resources that reflect and value a wide diversity of cultural backgrounds and histories are integrated throughout the general education curriculum for all students.
	DA7	Vertical coherence	The district ensures sustained, consistent, and coherent instructional support from grade to grade until ELLs have reached parity with English speaking students on measures of academic achievement in the core content areas.
	DA8	Struggling students	The ELL plan includes a timely means for identifying struggling students who need additional support, including both active ELLs and those who are not currently receiving ELL services.

TOOL #4 IMPROVING SCHOOL-BASED SYSTEMS FOR ENGLISH LEARNERS

Evaluating the effectiveness of EL programs and services is essential for ensuring that schools meet the needs of all ELs. The following tool may help schools evaluate various aspects of their EL programs and services, collect data, and inform instructional program decisions for ELs.

ENGLISH LEARNER PROGRAM SURVEY FOR PRINCIPALS

Regional Educational Laboratory Northeast & Islands (REL-NEI), administered by the Education Development Center, and the English Language Learners Alliance developed a survey to collect consistent data on EL programs and students. The survey is designed for school principals and covers EL programs, policies, and practices. The survey itself is a multi-page document. Below is an overview of its domains and the information obtained by each domain. Both SEAs and LEAs may wish to use the survey as a planning tool for providing school leaders professional learning opportunities about ELs. "ELL" (English Language Learner) is used to refer to "EL" (English Learner).

THE ENGLISH LANGUAGE LEARNER PROGRAM SURVEY FOR PRINCIPALS

Domain	Information Obtained
Principal characteristics	Characteristics of the responding principal
ELL student population	Percentage of students in school who are ELL students
Former ELL student population	Percentage of students in school who are former ELL students
ELL instructional models	Instructional models used in the school
Responsibility for ELL students	What personnel at the school are responsible for the education of ELL students
ELL professional development	Types of professional development received and types of professional development needed
ELL student monitoring	Whether and how the school monitors the academic achievement and English proficiency of ELL students
Former ELL student monitoring	Whether and how the school monitors the academic achievement of former ELL students
ELL teacher evaluation	School practices regarding the evaluation of ELL teachers and general education teachers with ELL students in their classrooms
Response to intervention for ELL students	How the school uses response to intervention for ELL students

TOOL #4: IMPROVING SCHOOL-BASED SYSTEMS FOR ENGLISH LEARNERS (CONTINUED)

Domain	Information Obtained
Challenges to implementation	Challenges to implementing the school's ELL program
Familiarity with research	Familiarity with research related to instructional practices for ELL students
Familiarity with state guidelines and standards for ELL student education	Familiarity with state guidelines and standards concerning • ELL entrance and exit criteria • ELL program standards • ELL students with learning disabilities • State ELP assessment • State ELP assessment score interpretation
English acquisition	Beliefs about how ELL students learn English, including the role of the native language and the importance of academic English
Teaching ELL students and ELL teacher training	Beliefs about teaching ELL students and the importance of professional development for ELL teachers and general education teachers with ELL students in their classrooms
Sociocultural issues around educating ELL students	Beliefs about the role that socio-cultural factors play in educating ELL students
ELL students and learning disabilities	Beliefs about ELL students and learning disabilities

CHAPTER 10

TOOLS AND RESOURCES FOR ENSURING MEANINGFUL COMMUNICATION WITH LIMITED ENGLISH PROFICIENT PARENTS

This is the tenth chapter of the English Learner Tool Kit, which is intended to help state and local education agencies (SEAs and LEAs) meet their obligations to English Learners (ELs). This tool kit should be read in conjunction with the U.S. Department of Education Office for Civil Rights' (OCR) and the U.S. Department of Justice's (DOJ) Dear Colleague Letter on "English Learner Students and Limited English Proficient Parents," published in January 2015, which outlines SEAs' and LEAs' legal obligations to ELs under civil rights laws and other federal requirements.

ENSURING MEANINGFUL COMMUNICATION WITH LIMITED ENGLISH PROFICIENT PARENTS

KEY POINTS

- SEAs and LEAs have an obligation to communicate meaningfully with limited English proficient (LEP) parents and to notify LEP parents adequately of information about any program, service, or activity called to the attention of non-LEP parents.
- LEAs must have a process to identify LEP parents and provide them with free and effective language assistance, such as translated materials or an appropriate and competent interpreter.
- Appropriate and competent translators or interpreters should have proficiency in target languages; ease of written and oral expression; knowledge of specialized terms or concepts; as well as be trained on their role, the ethics of interpreting and translating, and the need for confidentiality.



Research shows that strong family-school relationships are an indicator of student success (Weiss, López, & Rosenberg, 2011). Communication with limited English proficient (LEP) parents in a language they can understand provides a foundation for students' academic success and creates a welcoming school community; it provides these parents with access to all the necessary information about their child's education.

SEAs and LEAs have an obligation to communicate meaningfully with LEP parents and to adequately notify them of information about any program, service, or activity called to the attention of non-LEP parents. Successful communication provides LEP parents the school-related information they need to make informed decisions about, and be helpful participants in, their

children's education. This may include but not be limited to information about language assistance programs, special education and related services, Individualized Education Program (IEP) meetings, grievance procedures, notices of nondiscrimination, student discipline policies and procedures, registration and enrollment, report cards, requests for parent permission for student participation in district or school activities, parent-teacher conferences, parent handbooks, gifted and talented programs, and magnet and charter schools.

LEAs must develop and implement a process for determining (1) if parents and guardians have limited English proficiency; (2) what their primary language is; and (3) what their language needs are. An LEA may use a student registration form, such as the home language

survey (HLS), to inquire about whether a parent or guardian requires oral and/or written communication in a language other than English. LEAs and schools should translate the HLS into languages that are common in the school and surrounding community. Schools should take parents at their word about their communication needs if they request language assistance. Schools should also understand that parents may not be proficient in English, even if their child is. SEAs and LEAs must provide language assistance to LEP parents effectively with appropriate, competent staff or appropriate and competent outside resources. To provide these services, LEAs may canvas staff to see if they are trained and qualified to provide effective language assistance, or obtain qualified interpreters and translators if staff is unqualified or if it would minimize the degree to which trained bilingual staff is called away from instruction and other duties to translate or interpret. Schools or LEAs may also use a language phone line to provide oral translation and interpretation services. Students, siblings, friends, and untrained staff members are not considered qualified translators or interpreters, even if they are bilingual. All interpreters and translators, including staff acting in this capacity, should be proficient in the target languages; have knowledge of specialized terms or concepts in both languages; and be trained in the role of an interpreter or translator, the ethics of interpreting and translating, and the need to maintain confidentiality.

Building strong relationships between families and schools or LEAs occurs over a period of time, and these relationships can be established and nurtured in numerous ways. It is essential to understand the cultures of LEP families and "integrate cultural traditions of families throughout the school" (Breiseth, 2011). Schools and LEAs can also foster relationships by inviting families to volunteer in the school and encouraging families to help children integrate their cultural and linguistic traditions into school assignments and other curricular and extracurricular activities.

The following checklist is intended to help SEAs, LEAs, and schools have meaningful communication with LEP parents. The checklist provides suggested questions only. Schools and LEAs should check their SEA's policies and federal guidance to ensure compliance. SEAs may also have translated forms.

Family, Language, and Culture

How does the school honor and reflect the diversity of families, including their languages and cultures?

- Are staff members trained in engaging diverse families and communities?
- Are parent meetings and school events scheduled with interpreters present on dates and times that facilitate LEP parent participation?

Language Identification Procedures

- What is the process for determining parents' language needs (e.g., HLS)?
- ★ Does the LEA or school have the HLS translated into the language(s) common to the community and have qualified interpreters available to help parents complete the survey accurately?

Interpretation and Translation Services

- What is the process for providing language assistance to LEP parents or guardians?
- How does the LEA inform LEP parents about the availability of free language assistance services, including qualified interpreters and translators?
- What is the process for acquiring qualified and trained interpreters and translators?
- What is the process for determining that the LEA staff is competent and appropriate to serve as interpreters or translators?
- * How does the LEA ensure that interpreters and translators have knowledge of all specialized educational terms and concepts?

Parent Notification

- What procedures are in place for LEP parents to be informed of programs, services, and activities in a language they understand?
- ★ How does the LEA ensure that translated written communications--including information regarding progress reports, report cards, and permission slips--are provided in a language that LEP parents understand?
- What is the process for providing translation or interpretation services, when needed, for parentteacher conferences, IEP meetings, and disciplinary proceedings?

Partnerships

- ★ What parent, school, and community partnerships exist at the SEA-, LEA-, and school levels?
- What learning and leadership opportunities are available for LEP parents?

ENSURING MEANINGFUL COMMUNICATION WITH LIMITED ENGLISH PROFICIENT PARENTS

TOOLS

The U.S. Department of Education does not mandate or prescribe particular curricula, lesson plans, assessments, or other instruments in this tool kit. This tool kit contains examples of, adaptations of, and links to resources created and maintained by other public and private organizations. This information is provided for the reader's convenience and is included here to offer examples of the many resources that educators, parents, advocates, administrators, and other concerned parties may find helpful to use at their discretion. The U.S. Department of Education does not control or guarantee the accuracy, relevance, timeliness, or completeness of this outside information. Further, the inclusion of links to items does not reflect their importance, nor is it intended to endorse any views expressed, or materials provided. All links verified on September 8, 2015.

The following set of tools is intended to assist schools, LEAs, and SEAs in working with families of ELs. The tools provide information on how to help families participate in their child's education and other school activities.

Tool #1, Establishing Family-School Partnerships, provides a framework for family engagement activities that help schools and families partner for improved student outcomes.

Tool #2, Tapping into the Strengths of Families and Communities, provides educators with ideas to establish and maintain strong parental engagement in schools.

Tool #3, Interpretation and Translation Resources, contains multiple resources for interpretation and translation.





TOOL #1 ESTABLISHING FAMILY-SCHOOL PARTNERSHIPS

The U.S. Department of Education (ED), in partnership with the Southwest Educational Development Laboratory (SEDL), developed the following framework to support family engagement activities that help schools and families partner for improved student outcomes. *Partners in Education: A Dual Capacity-Building Framework for Family-School Partnerships* (the framework) describes itself as a "scaffold for the development of family engagement strategies, policies, and programs." The shortened framework provided below was excerpted from the entire framework, which discusses the goals and conditions needed for effective family engagement that supports student achievement and school improvement. The complete framework is available at http://www2.ed.gov/documents/family-community/partners-education.pdf

DUAL CAPACITY-BUILDING FRAMEWORK FOR FAMILY-SCHOOL PARTNERSHIPS

The Dual Capacity-Building Framework for Family-School Partnerships was formulated using research on effective family engagement and home-school partnership strategies and practices, adult learning and motivation, and leadership development. The framework's components include the following:

- 1. The challenges (e.g., lack of knowledge about developing partnerships, and personal, cultural, and structural barriers) faced by both the school/program staff and the families for building effective home-school partnerships.
- 2. The process conditions (e.g., linking partnerships to learning) and organizational conditions (e.g., systemic and sustained strategies) integral to the success of family-school partnership initiatives and interventions.
- 3. The areas (e.g., skills, knowledge, networks, beliefs, values, and self-efficacy) that staff and families need to create, implement, and sustain family-oriented policy and program goals.
- 4. A description of the capacity-building outcomes for school/program staff and families that support student achievement and school improvement.

The publication also presents three case studies from a school, a district, and a county. The case studies illustrate capacity-building strategies based on the framework.

Figure 2: The Dual Capacity-Building Framework for Family-School Partnerships

THE CHALLENGE

Lack of opportunities for **School/ Program Staff** to build the capacity for partnerships

Ineffective Family-School Partnerships Lack of opportunities for Families to build the capacity for partnerships

OPPORTUNITY CONDITIONS

Process Conditions

- Linked to learning
- Relational
- Development vs. service orientation
- Collaborative
- Interactive

Organizational Conditions

- Systemic: across the organization
- Integrated: embedded in all programs
- Sustained: with resources and infrastructure

POLICY AND PROGRAM GOALS

To build and enhance the capacity of staff/families in the "4 C" areas:

- Capabilities (skills and knowledge)
- Connections (networks)
- Cognition (beliefs, values)
- Confidence (self-efficacy)

FAMILY AND STAFF CAPACITY OUTCOMES

School and Program Staff who can

- Honor and recognize families' funds of knowledge
- Connect family engagement to student learning
- Create welcoming, inviting cultures

Effective Family-School Partnerships Supporting Student Achievement & School Improvement

Families who can negotiate multiple roles

- Jupporters
- Encouragers
- Monitors
- Advocates
- Decision Makers
- Collaborators

TOOL #2 TAPPING INTO THE STRENGTHS OF FAMILIES AND COMMUNITIES

Schools are diverse communities, and educators can use the strengths families possess to support student achievement. It is important to understand and value the backgrounds and experiences of parents. This will help school staff identify strategies for developing and sustaining strong partnerships to help all children succeed in school.

BRIDGING FAMILIES' CULTURE AND SCHOOLS

The Regional Educational Laboratory for the Pacific (REL Pacific) developed a tool kit that focuses on practices and tools that provide an integrated approach for engaging families and the community with the schools. The tool kit consists of four parts. Below is the introduction from "Part 2: Building a Cultural Bridge," which focuses on using the strengths of families to actively engage them in student learning.

- It is critical to identify family strengths in order to engage with families as partners in their children's education.

 To identify and make use of family strengths, educators may need to shift from a deficit model—focusing on what families aren't doing—to a strengths-based model that acknowledges that families want to help their students succeed (Moore, 2011). For example, in the Chuukese population it is not unusual for the extended family or another interested community member to come to school functions when a child's parent is not available. Rather than seeing this as a case in which parents do not care about their child's education, educators can see the involvement of others as a reflection of a cultural strength—the community is interdependent and focused on group success. If the parent isn't available, another member of the community steps in to support the student. Of course, educators must avoid the pitfall of thinking that all family characteristics in a culture can be generalized. Instead, they must get to know each family better.
- Collaborating with families based on strengths develops strong relationships between home, school, and community. Educators can help families build on their strengths by asking them how they want to be involved and how the school and community can create opportunities for that involvement. When educators recognize parents' strengths, they are more likely to reach out to parents as true partners in their children's education (e.g., work together with them to set goals for their children's education, help them understand how to support their children's learning at home, acknowledge the importance of the home language). To make use of family strengths, the school and community need to offer diverse and culturally-appropriate approaches to engaging families. They need to provide opportunities for parents to be viewed as individuals, recognizing the diversity that occurs within and between cultural groups.
- Partnering with communities to promote family engagement helps schools and families support student learning. Family, school, and community have "overlapping spheres of influence" and if the three spheres, or areas of influence, interact and communicate with each other, it is more likely that students will receive common messages about student success (Epstein, 2010). By partnering with communities (e.g., businesses, faith-based organizations, community centers), families and schools can maximize their efforts to support student success (Epstein et al., 2002). Research shows that all students can benefit when all stakeholders work together.

References:

- Epstein, J. L., (2010). School/family/community partnerships: Caring for the children we share. Phi Delta Kappan, 92(3),81-96.
- Epstein, J. L., Sanders, M. G., Simon, B. S., Salinas, K. C., Jansorn, N. R., & Voorhis, F. (2002). School, family and community partnerships: Your handbook for action (2nd ed.). Thousand Oaks, CA: Corwin Press
- Moore, T. (2011). Drawing on parents' strengths: The role of districts and schools in empowering families to be effective partners in learning.
 Family Involvement Network of Educators (FINE) Newsletter, 3(2).

TOOL #3 INTERPRETATION AND TRANSLATION RESOURCES

The following tool is a sampling of resources for interpretation and translation resources from the U.S. Department of Justice's LEP.gov website. Not all resources on the website are listed below. It is important to note that the interpretation and translation resources included here are not necessarily endorsed by ED, DOJ, or the Federal Interagency Working Group on LEP. A more complete list of LEP information and resources can be found at http://www.lep.gov/interp_translation/trans interpret.html.

Limited English Proficiency (LEP) A Federal Interagency Website



A. Federal Resources

- 1. <u>Before You Hire—Ask Yourself: "What Are My Project's Language Needs?"</u> TIPS (Translation and Interpretation Procurement Series) for making language service hiring decisions. (PDF)
- 2. <u>TIPS on Hiring the Right Telephonic Interpretation Vendor</u> —TIPS to finding a high-quality telephone interpretation vendor. (PDF)
- 3. <u>TIPS for Working With Telephone Interpreters</u>—TIPS for planning, placing, and troubleshooting phone calls with telephone interpreters. (PDF)
- 4. What Does It Mean to Be a Certified Linguist?—TIPS for discovering vendor and linguist qualifications. (PDF)
- 5. <u>Top 10 Best Practices for Multilingual Websites</u>—Suggestions include providing prominent access on the English site and ensuring that the multilingual site and English site provide a comparable experience.
- 6. Lost in Translation, Automated Translations—Good Solution or Not?

B. The Difference Between an Interpreter and a Translator

- 1. "[T]he ordinary or common meaning of 'interpreter' does not include those who translate writings. Instead, we find that an interpreter is normally understood as one who translates orally from one language to another." Taniguchi v Kan Pac. Saipan, Ltd, 132 S Ct 1997, 2003-04 (May 21, 2012).
- 2. What is the difference between a bilingual staff person and an interpreter or translator? <u>DOJ Question 11, Commonly Asked Questions and Answers Regarding Limited English Proficient (LEP) Individuals</u>

C. National Interpreter and Translator Associations and Organizations

- 1. Regional and State Interpreter Associations (Word document)
- 2. Interpreter and Translator Training and Certificate Programs (Word document)
- 3. The American Association of Language Specialists
- 4. The American Literary Translators Association
- 5. The American Translators Association (ATA)
- 6. ATA Affiliated Chapters and Groups
- 7. ATA Other Interpreter and Translator Groups
- 8. The Association of Language Companies
- 9. National Association of Judiciary Interpreters & Translators

ENSURING MEANINGFUL COMMUNICATION WITH LIMITED ENGLISH PROFICIENT PARENTS

RESOURCES

The U.S. Department of Education does not mandate or prescribe particular curricula, lesson plans, assessments, or other instruments in this tool kit. Rather, this tool kit contains examples of, adaptations of, and links to resources created and maintained by other public and private organizations. This information is provided for the reader's convenience and is included here to offer examples of the many resources that educators, parents, advocates, administrators, and other concerned parties may find helpful and use at their discretion. The U.S. Department of Education does not control or guarantee the accuracy, relevance, timeliness, or completeness of this outside information. Further, the inclusion of links to resources does not reflect their importance, nor is such inclusion intended to endorse any views expressed, or materials provided. All links included here were verified on September 8, 2015. The list of resources will be updated and revised in the future.

American Speech-Language-Hearing Association. (n.d.). Collaborating with interpreters: Overview. Retrieved from http://www.asha.org/PRPSpecificTopic.aspx?folderid=8589935334§ion=Overview

The American Speech-Language-Hearing Association outlines several roles and responsibilities for providing culturally- competent materials and translation or interpretation services when working with non-English speakers. The article is written for speech and language pathologists; however, it provides suggestions that LEAs may wish to consider when working with interpreters and translators.

Breiseth, L. (2011, August). Engaging ELL families: 20 strategies for school leaders with questions for reflection and checklists. Washington, DC: Colorín Colorado. Retrieved from http://www.colorincolorado.org/pdfs/articles/Engaging-ELL-Families_A-Checklist-for-School-Leaders.pdf

This guide offers 20 ideas to help school leaders strengthen home-school partnerships; engage staff, parents, and students; create a culture of respect in the community; and advocate and allocate resources for EL families. The guide has six sections: (1) connecting with EL families, (2) communicating important information, (3) parent participation, (4) parents as leaders, (5) community partnerships, and (6) creating a plan of action.

Bridging Refugee Youth & Children's Services (BRYCS). (2015). Interpretation—Serving refugee and immigrant children. Retrieved from http://www.brycs.org/clearinghouse/Highlighted-Resources-Interpretation-Serving-Refugee-and-Immigrant-Children.cfm

This Web page contains resources about using translators and interpreters in various settings related to services for adults and children.

Bridging Refugee Youth & Children's Services. (n.d.).
Federal requirements to provide interpretation/
translation in the schools. In Refugee children in U.S.
schools: A toolkit for teachers and school personnel.
Washington, DC: Author. Retrieved from
http://www.brycs.org/documents/upload/
Interpretation-Translation-FAO.pdf

This chapter of the BRYCS tool kit on refugee children provides information about federal laws and regulations on national origin discrimination, and translation and interpretation for students and parents. Educational glossaries are included, along with other resources on etiquette for translators, suggestions for improving LEP services, and the effective use of interpreters for parent-teacher conferences.

Center for Parent Information and Resources. (2015). English language learners (ELL) resources. Retrieved from http://www.parentcenterhub.org/topics/ell/

The Center for Parent Information and Resources provides assistance to parents of ELs. The resources provide information on using interpreters effectively, ensuring EL students have equal access to high-quality education, and the education rights of immigrant children, among other topics. The page provides links to all resources.

Colorín Colorado. (n.d.). For families. Retrieved from http://www.colorincolorado.org/families/

The Colorín Colorado is a bilingual website that provides parents and families with information to help their children become good readers and successful students. This page for families contains reading tips and activities, suggestions for choosing books to read with children, ideas for getting involved at a child's school, and more.

Colorín Colorado. (n.d.). Parent outreach. Retrieved from http://www.colorincolorado.org/article/c44/

Parents of ELs may feel apprehensive about getting involved at school because they lack English skills or knowledge of U.S. culture and the public school system. This resource provides information about how to reach out to the parents of ELs and involve them in their children's learning, both at school and at home.

Detzner, D., Xiong, B., & Eliason, P. (2010). Helping youth succeed: Bicultural parenting for Southeast Asian families. Retrieved from http://www.extension.umn.edu/family/families-with-teens/resources-parents/bicultural-parenting/background/

This paper provides an overview of Southeast Asian parenting and child-rearing practices, as well as background information about the "cultural values and beliefs that influence parents, especially regarding family life and interpersonal relationships." It also includes a review of gender roles in the family; parent-child relationships among Cambodian, Hmong, Lao, and Vietnamese families; and issues confronting Southeast Asian parents and youths in the United States.

Erekson, J., Kim, Y., & Lycke, K. (2015, March). Five principles with twenty examples for engaging ELL families. *ASCD Express: Ideas from the field, 10(13)*. Retrieved from http://www.ascd.org/ascd-express/vol10/1013-erekson.aspx

This discussion looks at three approaches to parental engagement: (1) invite families to school activities; (2) empower learners by studying the funds of knowledge families bring from their varied class and cultural backgrounds; and (3) develop teacher-parent collaborations where teachers focus on a specific set of home-friendly strategies. The authors provide tables and explanations for implementing their proposed strategies.

Grantmakers for Education. (2013, April). Educating English language learners: Grantmaking strategies for closing America's other achievement gap. Portland, OR: Author. Retrieved from http://edfunders.org/sites/default/files/Educating%20English%20Language%20Learners_April%202013.pdf

This report presents an overview of ELs, the history of grants on their behalf, and how philanthropy can impact the education of English learners. The report also details four case studies of grants in action in three states—California, Illinois, and Texas—

and includes information about successful parent programs in EL communities.

Harry, B., & Waterman, R. (2008). Building collaboration between schools and parents of English language learners: Transcending barriers, creating opportunities (Practictioner Brief). Tempe, AZ: National Center for Culturally Responsive Educational Systems. Retrieved from http://www.nccrest.org/Briefs/PractitionerBrief_BuildingCollaboration.pdf

This brief discusses barriers between schools and parents of ELs. It offers concrete suggestions to (1) inform school staff about school-initiated efforts to build partnerships with parents; (2) overcome language barriers; (3) provide access to comprehensible information about U.S. schools and culturally and linguistically diverse families; (4) address concerns related to special education placement and referral; (5) reduce immigrant isolation; and (6) raise awareness of EL concerns related to undocumented legal status.

Mathis, W. (2013, March). English language learners and parental involvement. Boulder, CO: National Education Policy Center (NEPC), School of Education at the University of Colorado-Boulder. Retrieved from http://www.greatlakescenter.org/docs/Policy_Briefs/Research-Based-Options/07-Mathis-ParentalInvolvement.pdf

This multi-part brief summarizes relevant findings in education policy research for engaging the families of English learners. The author recommends two-way communication with EL families; as well as the involvement of these families in the life of the school, community collaboration, school governance, and their child's schoolwork.

National Charter School Resource Center. (2014). *Engaging English learner families in charter schools*. Houston, TX: Safal Partners. Retrieved from http://www.charterschoolcenter.org/resource/engaging-english-learner-families-charter-schools

This paper highlights several practices for engaging EL families. Section I describes "practices employed by charter operators to reach out to EL families and involve them in the activities of their charter schools." Section II provides an overview of funding strategies used by schools to finance their family engagement, and Section III discusses the implications of the findings.

Omniglot. (n.d.). The difficulties involved in Spanish-English translation. Retrieved from http://www.omniglot.com/language/articles/ spanishenglishtranslation.htm

The article discusses difficulties involved in translating from Spanish-to-English and English-to-Spanish. The author states that, although they are both Romance languages, grammatical and syntactical constructs in English and Spanish, such as general word order, make it very challenging for translators to translate correctly between the two languages. The article concludes by adding that "[h] igh proficiency is required in both the languages for performing flawless and authentic English-Spanish translation and Spanish-English translation."

Payton, B. (2014, February). New funding law puts focus on translation for non-English speakers. *EdSource*. Retrieved from http://edsource.org/2014/new-funding-law-puts-focus-on-translation-for-non-english-speakers/57514

This article discusses how four districts in California (Oakland, San Jose, West Contra Costa, and Fresno) are instituting updated translation services to ensure proper communication with non-English speaking parents. This follows passage of a new California funding law. The districts offer "real-time meeting interpreting through headsets, bilingual PowerPoint presentations, translated written materials," and other translation formats at the LEA level.

Regional Educational Laboratory for the Pacific. (2015, January). *Toolkit of resources for engaging parents and community as partners in education* (Parts 1–3). Retrieved from http://relpacific.mcrel.org/resources/tools

Part 1 of this toolkit, on building trusting relationships with families and community through effective communication, provides tools that help school staff become aware of "how their beliefs and assumptions about family and community engagement influence their interactions with families," as well as how the demographic characteristics of the families can inform family engagement with these schools. Part 2, on building a cultural bridge, focuses on tapping the strengths of families and community members to help families become active in the school community in support of student learning. Part 3, on building trusting

relationships with families and community through effective communication, "discusses cross-cultural and two-way communication as ways to enhance family and community engagement."

Rowe, D., & Fain, J. (2013, July). The family backpack project: Responding to dual-language texts through family journals. *Language Arts, (90)*6, 402–416. Retrieved from http://www.ncte.org/library/NCTEFiles/Resources/Journals/LA/0906-jul2013/LA0906Family.pdf

This article describes parent and child responses to a home book-reading program designed to provide prekindergarten students and their families with access to dual-language books and audio recordings in English as well as their home language. The authors emphasize that "family literacy practices are a foundation for initiating preschoolers into literacy" and understanding interactions, values, and beliefs of various cultures.

San Francisco Unified School District, Translation and Interpretation Unit. (2014, October). SFUSD glossary of educational terms. San Francisco, CA: San Francisco Unified School District. Retrieved from http://www.sfusd.edu/en/assets/sfusd-staff/services/files/translation-interpretation-glossary.pdf

SFUSD created this glossary of terms to facilitate effective communication between families and school staff. The glossary covers a wide range of educational terms in English, Chinese, and Spanish and is designed to help schools translate documents into predominant languages as well as those that are less common in their school communities. Additional information about translation and interpretation can be found at http://www.sfusd.edu/en/family-and-community-support/translation-and-interpretation.html.

Shamseddine, R. (2011). *Interpreting in a classroom setting*. Washington, DC: Bridging Refugee Youth and Children's Services. Retrieved from http://www.brycs.org/documents/upload/classroominterpreting.pdf

This document provides information about interpretation in the classroom setting. It includes recommendations on seating arrangements, preinterviews with the interpreter, and the roles of both the teacher and interpreter.

Sperling, J. (2011, January). Communicating more for less:
Using translation and interpretation technology to serve
limited English proficient individuals. Washington,
DC: Migration Policy Institute, National Center on
Immigrant Integration Policy. Retrieved from
http://www.maine.gov/education/esl/webinars/documents/LEPtranslationtechnologyJan2011.pdf

This report discusses how advances in interpretation and translation technology can cut costs by reducing redundancy and saving resources. The document may assist practitioners in understanding and identifying which services would best meet their language access needs.

U.S. Department of Education. (2008, June). Preparing to serve English language learner students: School districts with emerging English language learner communities (Issues & Answers, REL 2008–No. 049). Washington, DC: U.S. Department of Education, Institute of Education Sciences, National Center for Education Evaluation and Regional Assistance, Regional Educational Laboratory-Appalachia. Retrieved from http://nces.ed.gov/pubsearch/pubsinfo.asp?pubid=REL2008049

This report offers suggestions for helping to overcome the challenges of newly enrolling or rapidly increasing EL student populations. Information is provided on encouraging parents to participate in their children's education, as well as reaching out to social services to assist district and school staff in addressing student needs for housing and other support. The appendices provide links to resources and sources of guidance.

U.S. Department of Education. (2015). I have a question. What parents and caregivers can ask and do to help children thrive at school: A parent checklist. Retrieved from http://www2.ed.gov/documents/family-community/parent-checklist.pdf

This checklist was developed by the Department of Education in collaboration with America Achieves, National Parent Teacher Association, National Council of La Raza, and United Negro College Fund and provides questions for parents to ask educators about their child's education. The questions focus on five areas of school performance: "(1) quality; (2) ready for success; (3) safe and healthy; (4) great teachers; and (5) equity and fairness." In addition, there are possible follow-up questions, developed by teachers, on how parents can support their child's success in school, as well as a list of resources on a variety of educational topics. The checklist is available in both English and Spanish.

U.S. Department of Education & Southwest Educational Development Laboratory. (2013). Partners in education: A dual capacity-building framework for family-school partnerships. Retrieved from http://www2.ed.gov/documents/family-community/partners-education.pdf

This paper provides guidance on how to build successful family-school partnerships. The ideas presented are "designed to act as a scaffold for the development of family engagement strategies, policies, and programs."

U.S. Department of Education, U.S. Department of Health and Human Services, & Too Small to Fail. (2015). Talk, read, and sing together every day! Tip sheets for families, caregivers, and early learning educators. Retrieved from https://www.ed.gov/early-learning/talk-read-sing

Six tip sheets are the result of a commitment made at the White House Summit on Early Education, which focused on increasing the quantity and quality of words that children learn. The tip sheets—made specifically for families, caregivers, and early educators—provide guidance on how to enrich a child's early language experiences as much as possible. Each tip sheet is available in English and Spanish.

U.S. Department of Education, Office for Civil Rights,
& U.S. Department of Justice, Civil Rights Division.
(2015, January). Dear colleague letter: English learner students and limited English proficient parents.
Retrieved from https://www2.ed.gov/about/offices/list/ocr/letters/colleague-el-201501.pdf

This document provides quidance to assist SEAs, LEAs, and all public schools in meeting their legal obligations to ensure that ELs can participate meaningfully and equally in educational programs and services. This guidance provides an outline of the legal obligations of SEAs and LEAs to ELs under the civil rights laws. Additionally, the guidance discusses compliance issues that frequently arise in OCR and DOJ investigations under Title VI of the Civil Rights Act of 1964 and the Equal Educational Opportunities Act, and offers approaches that SEAs and LEAs may use to meet their federal obligations to ELs. A discussion of how SEAs and LEAs can implement their Title III grants and subgrants in a manner consistent with these civil rights obligations is included. Finally, the guidance discusses the federal obligation to ensure that limited English proficient parents and quardians have meaningful access to SEA-, LEA-, and school-related information.

U.S. Department of Justice. (2014). Limited English proficiency (LEP): A federal interagency website. Retrieved from http://www.lep.gov/interp_translation/trans_interpret.html

This website provides links to resources for implementing and understanding translation and interpretation services.

Vietnamese American Young Leaders Association of New Orleans (VAYLA). (2011). ESL: Lost in the system, 21 Asian and Latino families speak out on barriers to educational access in New Orleans Public Schools. Retrieved from http://vayla-no.org/wp-content/uploads/2014/07/ESL-Lost-In-The-Sytem-2013.pdf

The first section of the report contains the personal testimony of youth leaders and their peers as well as accounts of how they worked to create change. The second section reflects the challenges encountered by parents and families seeking school support for their children. In the final section, youth leaders and staff members provide recommendations to improve learning "for limited-English proficient students and families and to create a school system that truly values them."

Waterman, R., & Harry, B. (2008). Building collaboration between schools and parents of English language learners: Transcending barriers, creating opportunities. Tempe, AZ: National Center for Culturally Responsive Educational Systems. Retrieved from http://www.nccrest.org/Briefs/PractitionerBrief_BuildingCollaboration.pdf

This brief discusses the barriers to parental involvement and offers concrete suggestions for creating positive relationships between schools and parents of ELs.

Weiss, H., Lopez, M., & Rosenberg, H. (2010, December). Beyond random acts: Family, school, and community engagement as an integral part of education reform. Cambridge, MA: Harvard Family Research Project. Retrieved from http://www.nationalpirc.org/engagement_forum/beyond_random_acts.pdf

"This publication advocates family, school, and community engagement (FSCE) as a strategy to support student success." It is the precursor to a forum that "sought to serve as a catalyst for reframing what FSCE should look like in the twenty-first century."

Wessels, S. (2014). Supporting English and Spanish literacy through a family literacy program. *School Community Journal*, (24)2, 147–164. Retrieved from http://files.eric.ed.gov/fulltext/EJ1048612.pdf

This article reports on a qualitative research study that explored the effects of an eight-week bilingual family literacy program for Latino, English-learning families. Data from the study showed (1) that maintaining the first language is important; (2) that practicing what has been taught helps to sustain language; and (3) the importance of time. The article also discusses implications of the study's findings for educators.

Wisconsin Early Dual Language Learner Initiative. (n.d.). How to use interpreters effectively (Facts & Tips Series, Topic #2.2). Retrieved from http://www.collaboratingpartners.com/documents/Topic_2.2_ How to use interpreters effectively.pdf

This fact sheet addresses how to establish guidelines for interpretation for young children and young dual language learners. Also discussed are the proper use of translation software and the reasons why school staff should meet with interpreters prior to holding meetings with families.



"This course was developed from the public domain document: English Learner Toolkit for State and Local Educational Agencies (SEAs and LEAs) - National Center for English Language Acquisition (NCELA), under Contract No. ED-ELA-12-C-0092 awarded to Leed Management Consulting, Inc."